### BUDGET REQUEST FOR FISCAL YEAR ENDING JUNE 30, 2018 REVISED: 8/10/2016 10:57:59 AM

	44	3-	0	0
--	----	----	---	---

Univ of Southern Mississippi - Gulf Coast Research Lab 703 E AGENCY ADDR	ast Beach Drive ESS			Dr. Rodney Bennett CHIEF EXECUTIVE OF	FICER
	Actual Expenses	Estimated Expenses	Requested For	Requested Over/(Ur	
	June 30,2016	June 30,2017	June 30,2018	• •	
I. A. PERSONAL SERVICES 1. Salaries, Wages & Fringe Benefits (Base)	3,844,414	5,034,133	5,445,882	AMOUNT	PERCENT
	5,644,414	5,054,155	3,443,082		
a. Additional Compensation		-	102 728		
b. Proposed Vacancy Rate (Dollar Amount) c. Per Diem			102,738		
Total Salaries, Wages & Fringe Benefits	3.844.414	5,034,133	5,343,144	309,011	6.14%
2. Travel	0,01,11	0,00 1,200		000,011	01217
a. Travel & Subsistence (In-State)	78,636	80,700	80,700		
b. Travel & Subsistence (Out-Of-State)	34,441	30,008	30,008		
c. Travel & Subsistence (Out-Of-Country)					
Total Travel	113,077	110,708	110,708		
B. CONTRACTUAL SERVICE S (Schedule B) a. Tuition, Rewards & Awards	2,951	3,000	3,000		
b. Communications, Transportation & Utilities	709,417	725,500	725,500		
c. Public Information	11,432	12,000	12,000		
d. Rents	(152,291)	(152,000)	(152,000)		
e. Repairs & Service	561,872	577,000	577,000		
f. Fees, Professional & Other Services	2,079,219	1,532,720	1,532,720		
g. Other Contractual Services	729,289	1,272,780	1,272,780		
h. Data Processing	9,058	10,000	10,000		
i. Other	486,220 4,437,167	315,000 4,296,000	315,000 4,296,000		
Total Contractual Services C. COMMODITIES (Schedule C)	4,437,107	4,290,000	4,290,000		
a. Maintenance & Construction Materials & Supplies	55,561	42,900	42,900		
b. Printing & Office Supplies & Materials	42,967	44,000	44,000		
c. Equipment, Repair Parts, Supplies & Accessories	255,033	185,850	185,850		
d. Professional & Scientific Supplies & Materials	94,474	37,847	37,847		
e. Other Supplies & Materials	228,269	189,750	189,750		
Total Commodities	676,304	500,347	500,347		
D. CAPITAL OUTLAY 1. Total Other Than Equipment (Schedule D-1)	8,161	3,010,000	10,000	(3,000,000)	(99.67%)
Construction of the analysis of the analy	0,101	3,010,000	10,000	(3,000,000)	(77.0776)
c. Office Machines, Furniture, Fixtures & Equipment					
d. IS Equipment (Data Processing & Telecommunications)					
e. Equipment - Lease Purchase					
f. Other Equipment	722,282	86,500	86,500		
Total Equipment (Schedule D-2)	722,282	86,500	86,500		
3. Vehicles (Schedule D-3)					
4. Wireless Comm. Devices (Schedule D-4) E. SUBSIDIES, LOANS & GRANTS (Schedule E)	1,851,484	277,737	277,737		
TOTAL EXPENDITURES	11,652,889	13,315,425	10,624,436	(2,690,989)	(20.21%)
II. BUDGET TO BE FUNDED AS FOLLOWS:	11,002,007	10,010,420	10,024,450	(2,000,000)	(20.2170)
Cash Balance-Unencumbered					
General Fund Appropriation (Enter General Fund Lapse Below)	8,505,168	8,383,246	8,692,257	309,011	3.69%
State Support Special Funds	1,141,501	3,142,782	142,782	(3,000,000)	(95.46%)
Federal Funds Other Special Funds (Specify)					
Tuition	409,639	445,000	445,000		
Other	1,596,581	1,344,397	1,344,397		
0					
Less: Estimated Cash Available Next Fiscal Period					
TOTAL FUNDS (equals Total Expenditures above)	11,652,889	13,315,425	10,624,436	(2,690,989)	(20.21%)
GENERAL FUND LAPSE	11,022,009	,,		(_,,,,,,,,,,,,,,,,,,,,,,,,,,,,,,,,,,	
III: PERSONNEL DATA	101,009				
Number of Positions Authorized in Appropriation Bill a.) Perm Full	61	81	81		
b.) Perm Part					
c.) T-L Full					
d.) T-L Part Average Annual Vacancy Rate (Percentage) a.) Perm Full					
Average Annual vacancy Rate (Percentage) a.) Perm Full b.) Perm Part					
c.) T-L Full					
d.) T-L Part					
Approved by: Dr. Rodney D. Bennett	S	ubmitted by: Lynn	n Smith	Date : 8/1/2016	3:27 PM
Official of Board or Commission					

### State of Mississippi

### REQUEST BY FUNDING SOURCE

Page 1

Form MBR-1-01 (2015) Name of Agency · Univ o

Specify Funding Sources As Shown Below	FY 2016 Actual Amount	% of Line Item	% of Total Budget	FY 2017 Estimated Amount	% of Line Item	% of Total Budget	FY 2018 Requested Amount	% of Line Item	% of Total Budge
1. General State Support Special (Specify)	3,056,840	79.51%		4,091,191	81.27%		4,400,202	82.35%	
2. Budget Contingency Fund					-				
3. Education Enhancement Fund	51,373	1.34%		69,680	1.38%		69,680	1.30%	
4. Health Care Expendable Fund									
5. Tobacco Control Fund									
6. Capital Expense Fund									
7. Working Cash Stabilization Reserve Fund									
8. Federal Other Special (Specify)						_			-
9. Tuition	150,320	3.91%		217,169	4.31%		217,169	4.06%	-
10. Other	585,881	15.24%	-	656,093	13.03%	_	656,093	12.28%	-
11.0			-			_			-
12.									
Total Salaries	3,844,414		32.99%	5,034,133		37.81%	5,343,144		50.2
1. General     State Support Special (Specify)	89,912	79.51%		89,971	81.27%		89,971	81.27%	-
2. Budget Contingency Fund	1.511	1.0494	-	1.500	1.000	-	1.500	1.000/	-
3. Education Enhancement Fund	1,511	1.34%	-	1,532	1.38%		1,532	1.38%	-
4. Health Care Expendable Fund			-			-			-
5. Tobacco Control Fund						-			-
6. Capital Expense Fund						_			-
7. Working Cash Stabilization Reserve Fund									-
8. Federal Other Special (Specify)	4.421	2.010/	. –	4 777	4 210/	-	4 777	4 210/	-
9. Tuition	4,421	3.91%		4,777	4.31% 13.03%	-	4,777	4.31% 13.03%	-
10. Other 11. 0	17,255	15.24%	-	14,428	13.05%	-	14,428	15.05%	-
12.			-			-			-
Total Travel	113,077		0.97%	110,708		0.83%	110,708		1.04
	,	80.220/		,	91 270/			91 270/	
1. General     State Support Special (Specify)     2. Budget Contingency Fund	3,564,011	80.32%		3,491,318	81.27%		3,491,318	81.27%	-
3. Education Enhancement Fund	56,955	1.28%	-	59,464	1.38%	-	59,464	1.38%	-
	50,955	1.2070	-	39,404	1.36%	-	39,404	1.38%	-
4. Health Care Expendable Fund     5. Tobacco Control Fund			-			-			-
									-
6. Capital Expense Fund			-			-			-
7. Working Cash Stabilization Reserve Fund 8. Federal Other Special (Specify)			-						-
8. Federal         Other Special (Specify)           9. Tuition	166,655	3.76%	-	185,325	4.31%	-	185,325	4.31%	1
10. Other	649,546	14.64%	-	559,893	13.03%		559,893	13.03%	1
11. 0	049,340	14.0470	-	559,895	13.03%	-	559,695	13.03%	-
12.			-			-			1
Total Contractual	4,437,167		38.08%	4,296,000		32.26%	4,296,000		40.4
1. General	537,755	79.51%		406,627	81.27%		406,627	81.27%	
State Support Special (Specify)			-			-	,		
2. Budget Contingency Fund	0.027	1.240/	-	6.026	1 290/		6.026	1 2 2 0/	-
3. Education Enhancement Fund	9,037	1.34%		6,926	1.38%	-	6,926	1.38%	
4. Health Care Expendable Fund						-			-
5. Tobacco Control Fund						_			-
6. Capital Expense Fund									
7. Working Cash Stabilization Reserve Fund 8. Federal Other Special (Specific)									
Ouler Special (Specify)	06.445	2.010/		21 50 4	4 210/	-	01 504	1 210/	
9. Tuition	26,445	3.91%	-	21,584	4.31%		21,584	4.31%	-
10. Other	103,067	15.24%	_	65,210	13.03%		65,210	13.03%	
11.0									
						-			
11. 0 12. Total Commodities	676,304		5.80%	500,347		3.76%	500,347		4.7

### State of Mississippi

### REQUEST BY FUNDING SOURCE

Page 2

Form MBR-1-01 (2015) Name of Agency : <u>Univ of Southern Mississippi - Gulf Coast Research Lab</u>

Specify Funding Sources As Shown Below	FY 2016 Actual Amount	% of Line Item	% of Total Budget	FY 2017 Estimated Amount	% of Line Item	% of Total Budget	FY 2018 Requested Amount	% of Line Item	% of Total Budget
1. General State Support Special (Specify)	6,489	79.51%		8,127	0.27%		8,127	81.27%	
2. Budget Contingency Fund				3,000,000	99.67%				
3. Education Enhancement Fund	109	1.34%		138			138	1.38%	
4. Health Care Expendable Fund									
5. Tobacco Control Fund									1
6. Capital Expense Fund									1
7. Working Cash Stabilization Reserve Fund						-			-
0 E 1 1									-
8. Federal         Other Special (Specify)           9. Tuition	319	3.91%		432	0.01%	-	432	4.32%	
10. Other	1,244	15.24%		1,303	0.04%	-	1,303	13.03%	
11.0				-,		-	-,		1
12.			-			-			-
Total Capital Other Than Equipment	8,161		0.07%	3,010,000		22.61%	10,000		0.09
1. General	574,314	79.51%		70,298	81.27%		70,298	81.27%	
State Support Special (Specify)						-			
2. Budget Contingency Fund	0.650	1.24%	_	1.105	1.000	-	1.107	1.000/	-
3. Education Enhancement Fund	9,652	1.34%	_	1,197	1.38%	_	1,197	1.38%	-
4. Health Care Expendable Fund						_			-
5. Tobacco Control Fund									
6. Capital Expense Fund						_			-
7. Working Cash Stabilization Reserve Fund									
8. Federal Other Special (Specify)						_			-
9. Tuition	28,242	3.91%	_	3,732	4.31%	_	3,732	4.31%	-
10. Other	110,074	15.24%		11,273	13.03%		11,273	13.03%	-
11.0			_						
12.									
Total Capital Equipment	722,282		6.20%	86,500		0.65%	86,500		0.81
1. General State Support Special (Specify)									
2. Budget Contingency Fund						-			
3. Education Enhancement Fund						-			-
4. Health Care Expendable Fund						-			-
5. Tobacco Control Fund						-			-
6. Capital Expense Fund						-			-
7. Working Cash Stabilization Reserve Fund						-			-
0.5.1.1									
8. Federal Other Special (Specify) 9. Tuition						-			-
9. Tuttion 10. Other			-			-			-
11. 0			-			-			-
			-			-			-
12									
12. Total Vehicles									
Total Vehicles 1. General									
Total Vehicles         1. General									
Total Vehicles         1. General									
Total Vehicles         1. General									-
Total Vehicles         1. General       State Support Special (Specify)         2. Budget Contingency Fund									-
Total Vehicles         1. General         State Support Special (Specify)         2. Budget Contingency Fund         3. Education Enhancement Fund         4. Health Care Expendable Fund         5. Tobacco Control Fund									-
Total Vehicles         1. General         State Support Special (Specify)         2. Budget Contingency Fund         3. Education Enhancement Fund         4. Health Care Expendable Fund         5. Tobacco Control Fund         6. Capital Expense Fund									-
Total Vehicles         1. General									
Total Vehicles         1. General        State Support Special (Specify)         2. Budget Contingency Fund         3. Education Enhancement Fund         4. Health Care Expendable Fund         5. Tobacco Control Fund         6. Capital Expense Fund         7. Working Cash Stabilization Reserve Fund         8. Federal       Other Special (Specify)									
Total Vehicles         1. General         State Support Special (Specify)         2. Budget Contingency Fund         3. Education Enhancement Fund         4. Health Care Expendable Fund         5. Tobacco Control Fund         6. Capital Expense Fund         7. Working Cash Stabilization Reserve Fund         8. Federal       Other Special (Specify)         9. Tuition									
Total Vehicles         1. General         State Support Special (Specify)         2. Budget Contingency Fund         3. Education Enhancement Fund         4. Health Care Expendable Fund         5. Tobacco Control Fund         6. Capital Expense Fund         7. Working Cash Stabilization Reserve Fund         8. Federal       Other Special (Specify)         9. Tuition         10. Other									
Total Vehicles         1. General       State Support Special (Specify)         2. Budget Contingency Fund         3. Education Enhancement Fund         4. Health Care Expendable Fund         5. Tobacco Control Fund         6. Capital Expense Fund         7. Working Cash Stabilization Reserve Fund         8. Federal       Other Special (Specify)         9. Tuition         10. Other         11. 0									
Total Vehicles         1. General       State Support Special (Specify)         2. Budget Contingency Fund         3. Education Enhancement Fund         4. Health Care Expendable Fund         5. Tobacco Control Fund         6. Capital Expense Fund         7. Working Cash Stabilization Reserve Fund         8. Federal       Other Special (Specify)         9. Tuition         10. Other									

### State of Mississippi

### REQUEST BY FUNDING SOURCE

Page 3

Form MBR-1-01 (2015)

Name of Agency :	Univ of Southern Mississippi - Gulf Coast Research Lab

Specify Funding Sources As Shown Below	FY 2016 Actual Amount	% of Line Item	% of Total Budget	FY 2017 Estimated Amount	% of Line Item	% of Total Budget	FY 2018 Requested Amount	% of Line Item	% of Total Budget
1. General State Support Special (Specify)	675,847	36.50%		225,714	81.27%		225,714	81.27%	
2. Budget Contingency Fund									
3. Education Enhancement Fund	12,864	0.69%		3,845	1.38%		3,845	1.38%	
4. Health Care Expendable Fund									
5. Tobacco Control Fund									
6. Capital Expense Fund	1,000,000	54.01%							
7. Working Cash Stabilization Reserve Fund									-
8. Federal Other Special (Specify)						ĺĹ			
9. Tuition	33,237	1.80%		11,980	4.31%		11,980	4.31%	
10. Other	129,536	7.00%		36,198	13.03%		36,198	13.03%	
11.0									
12.									
Total Subsidies	1,851,484		15.89%	277,737		2.09%	277,737		2.61
1. General State Support Special (Specify)	8,505,168	72.99%		8,383,246	62.96%		8,692,257	81.81%	
2. Budget Contingency Fund				3,000,000	22.53%				
3. Education Enhancement Fund	141,501	1.21%		142,782	1.07%		142,782	1.34%	
4. Health Care Expendable Fund									
5. Tobacco Control Fund									
6. Capital Expense Fund	1,000,000	8.58%							-
7. Working Cash Stabilization Reserve Fund									
8. Federal Other Special (Specify)									
9. Tuition	409,639	3.52%		444,999	3.34%		444,999	4.19%	
10. Other	1,596,581	13.70%		1,344,398	10.10%		1,344,398	12.65%	
11.0									
12.									
	1								

Name of Agency

S. STATE SUPPORT SPECIAL FUNDS		(1) Actual Revenues	(2) Estimated Revenues	(3) Requested Revenues
Source (Fund Number)	Detailed Description of Source	FY 2016	FY 2017	FY 2018
	Cash Balance-Unencumbered			
Budget Contingency Fund	BCF - Budget Contingency Fund		3,000,000	
Education Enhancement Fund (402002)	EEF - Education Enhancement Fund	141,501	142,782	142,782
Health Care Expendable Fund	HCEF - Health Care Expendable Fund			
Tobacco Control Fund	TCF - Tobacco Control Fund			
Capital Expense Fund	CEF - Capital Expense Fund	1,000,000		
Working Cash Stabilization Reserve Fund	WCSRF - Working Cash Stabilization Reserve Fund			
	State Support Special Fund TOTAL	1,141,501	3,142,782	142,782
STATE SUPPORT SPECIAL FUND LAP	SE	142,782	1	

A. FEDERAL FUNDS *	Detailed Description of Source	Percentage Match Requirement FY 2017 FY 2018	(1) Actual Revenues FY 2016	(2) Estimated Revenues FY 2017	(3) Requested Revenues FY 2018
Source (Fund Number)	*	FI 2017 FI 2018	F1 2010	F1 2017	F1 2018
	Cash Balance-Unencumbered				
	Federal Fund TOTAL				

B. OTHER SPECIAL FUNDS (NON-FED'L) Source (Fund Number)	Detailed Description of Source	(1) Actual Revenues FY 2016	(2) Estimated Revenues FY 2017	(3) Requested Revenues FY 2018
	Cash Balance-Unencumbered			
Tuition (401XXX)		409,639	445,000	445,000
Other (405XXX)		1,596,581	1,344,397	1,344,397
0				
	Other Special Fund TOTAL	2,006,220	1,789,397	1,789,397
	SECTIONS S + A + B TOTAL	3,147,721	4,932,179	1,932,179

C. TREASURY FUND/BANK ACCOUNTS *			(1) Reconciled	(2)	(3)
	Fund/Account		Balance	Balance	Balance
Name of Fund/Account	Number	Name of Bank (If Applicable)	as of 6/30/16	as of 6/30/17	as of 6/30/18
XXX NEW					

\* Any non-federal funds that have restricted uses must be identified and narrative of restrictions attached.

### NARRATIVE OF SPECIAL FUNDS DETAIL AND TREASURY FUND/BANK ACCOUNTS

Univ of Southern Mississippi - Gulf Coast Research Lab (443-00)

Name of Agency

### STATE SUPPORT SPECIAL FUNDS

1. Educational Enhancement Funds (EEF) - These funds are appropriated to K-12 and higher education based on \$.01 cent of every \$1.00 of sales tax revenue.

2. Capital Expense Funds - These funds are allocated to help universities maintain state facilities in a cost effective manner.

## FEDERAL FUNDS

N/A

### **OTHER SPECIAL FUNDS**

1. Tuition and fees charged to resident and nonresident students who attend the University represent a self-generated source

of special funding

2. Facilities and Administrative cost recovery from various grants is another source of "other special funds".

### **TREASURY FUND / BANK**

See USM-HB MBR for bank account information

Name of Agency

SUMMARY OF ALL PROGRAMS

Program

			FY 2016 Actual		
-	(1)	(2)	(3)	(4)	(5)
	General	State Support Special	Federal	Other Special	Total
Salaries,Wages & Fringe	3,056,840	51,373		736,201	3,844,414
Travel	89,912	1,511		21,654	113,077
Contractual Services	3,564,011	56,955		816,201	4,437,167
Commodities	537,755	9,037		129,512	676,304
Other Than Equipment	6,489	109		1,563	8,161
Equipment	574,314	9,652		138,316	722,282
Vehicles					
Wireless Communication Devices					
Subsidies, Loans & Grants	675,847	1,012,864		162,773	1,851,484
Total	8,505,168	1,141,501		2,006,220	11,652,889
No. of Positions (FTE)	48.15			12.85	61.00

			FY 2017 Estimated		
	(6)	(7)	(8)	(9)	(10)
	General	State Support Special	Federal	Other Special	Total
Salaries,Wages & Fringe	4,091,191	69,680		873,262	5,034,133
Travel	89,971	1,532		19,205	110,708
Contractual Services	3,491,318	59,464		745,218	4,296,000
Commodities	406,627	6,926		86,794	500,347
Other Than Equipment	8,127	3,000,138		1,735	3,010,000
Equipment	70,298	1,197		15,005	86,500
Vehicles					
Wireless Communication Devices					
Subsidies, Loans & Grants	225,714	3,845		48,178	277,737
Total	8,383,246	3,142,782		1,789,397	13,315,425
No. of Positions (FTE)	68.15			12.85	81.00

	FY 2018 Increase/Decrease for Continuation						
	(11)	(12)	(13)	(14)	(15)		
	General	State Support Special	Federal	Other Special	Total		
Salaries,Wages & Fringe	309,011				309,011		
Travel							
Contractual Services							
Commodities							
Other Than Equipment		(3,000,000)			(3,000,000)		
Equipment							
Vehicles							
Wireless Communication Devices							
Subsidies, Loans & Grants							
Total	309,011	(3,000,000)			(2,690,989)		
No. of Positions (FTE)							

SUMMARY OF ALL PROGRAMS

Name of Agency				Р	rogram			
	FY 2018 Expansion/Reduction of Existing Activities							
	(16)	(17)	(18)	(19)	(20)			
	General	State Support Special	Federal	Other Special	Total			
Salaries,Wages & Fringe								
Travel								
Contractual Services								
Commodities								
Other Than Equipment								
Equipment								
Vehicles								
Wireless Communication Devices								
Subsidies, Loans & Grants								
Total								
No. of Positions (FTE)								

	FY 2018 New Activities (*)					
	(21)	(22)	(23)	(24)	(25)	
	General	State Support Special	Federal	Other Special	Total	
Salaries,Wages & Fringe						
Travel						
Contractual Services						
Commodities						
Other Than Equipment						
Equipment						
Vehicles						
Wireless Communication Devices						
Subsidies, Loans & Grants						
Total						
No. of Positions (FTE)						

	FY 2018 Total Request					
	(26)	(27)	(28)	(29)	(30)	
	General	State Support Special	Federal	Other Special	Total	
Salaries,Wages & Fringe	4,400,202	69,680		873,262	5,343,144	
Travel	89,971	1,532		19,205	110,708	
Contractual Services	3,491,318	59,464		745,218	4,296,000	
Commodities	406,627	6,926		86,794	500,347	
Other Than Equipment	8,127	138		1,735	10,000	
Equipment	70,298	1,197		15,005	86,500	
Vehicles						
Wireless Communication Devices						
Subsidies, Loans & Grants	225,714	3,845		48,178	277,737	
Total	8,692,257	142,782		1,789,397	10,624,436	
No. of Positions (FTE)	68.15			12.85	81.00	

#### SUMMARY OF PROGRAMS FORM MBR-1-03sum

## Univ of Southern Mississippi - Gulf Coast Research Lab (443-00)

Name of Agency

## FUNDING REQUESTED FISCAL YEAR 2018

	PROGRAM	GENERAL	ST. SUPP. SPECIAL	FEDERAL	OTHER SPECIAL	TOTAL
1.	Instruction	1,893,652	31,096		389,714	2,314,462
2.	Research	2,172,533	35,022		438,904	2,646,459
3.	Public Service	235,905	3,880		48,615	288,400
4.	Institutional Support	1,611,829	26,388		330,718	1,968,935
5.	Operation & Maintenance	2,778,338	46,396		581,446	3,406,180
	Summary of All Programs	8,692,257	142,782		1,789,397	10,624,436

#### Name of Agency

Program 1 of 5

Instruction

Program

	FY 2016 Actual						
-	(1)	(2) (3)	(3)	(4)	(5)		
	General	State Support Special	Federal	Other Special	Total		
Salaries,Wages & Fringe	1,366,655	22,968		329,141	1,718,764		
Travel	21,703	365		5,227	27,295		
Contractual Services	91,002	1,529		21,917	114,448		
Commodities	20,729	348		4,993	26,070		
Other Than Equipment							
Equipment							
Vehicles							
Wireless Communication Devices							
Subsidies, Loans & Grants	194,284	3,265		46,791	244,340		
Total	1,694,373	28,475		408,069	2,130,917		
No. of Positions (FTE)	17.08			4.15	21.23		

	FY 2017 Estimated					
-	(6)	(7)	(8)	(9)	(10)	
	General	State Support Special	Federal	Other Special	Total	
Salaries,Wages & Fringe	1,609,702	27,416		343,590	1,980,708	
Travel	34,946	595		7,459	43,000	
Contractual Services	96,710	1,647		20,643	119,000	
Commodities	34,336	585		7,329	42,250	
Other Than Equipment						
Equipment						
Vehicles						
Wireless Communication Devices						
Subsidies, Loans & Grants	50,096	853		10,693	61,642	
Total	1,825,790	31,096		389,714	2,246,600	
No. of Positions (FTE)	20.08			4.15	24.23	

	FY 2018 Increase/Decrease for Continuation						
	(11)	(12)	(13)	(14)	(15)		
	General	State Support Special	Federal	Other Special	Total		
Salaries,Wages & Fringe	67,862				67,862		
Travel							
Contractual Services							
Commodities							
Other Than Equipment							
Equipment							
Vehicles							
Wireless Communication Devices							
Subsidies, Loans & Grants							
Total	67,862				67,862		
No. of Positions (FTE)							

#### Program 1 of 5

## Univ of Southern Mississippi - Gulf Coast Research Lab (443-00)

### Name of Agency

Instruction

Program

	FY 2018 Expansion/Reduction of Existing Activities							
	(16)	(16) (17) (18)	(18)	(18) (19)	(20)			
	General	State Support Special	Federal	Other Special	Total			
Salaries,Wages & Fringe								
Travel								
Contractual Services								
Commodities								
Other Than Equipment								
Equipment								
Vehicles								
Wireless Communication Devices								
Subsidies, Loans & Grants								
Total								
No. of Positions (FTE)								

	FY 2018 New Activities (*)						
	(21)	(22)	(23)	(24)	(25)		
	General	State Support Special	Federal	Other Special	Total		
Salaries,Wages & Fringe							
Travel							
Contractual Services							
Commodities							
Other Than Equipment							
Equipment							
Vehicles							
Wireless Communication Devices							
Subsidies, Loans & Grants							
Total							
No. of Positions (FTE)							

	FY 2018 Total Request						
	(26)	(27)	(28)	(29)	(30)		
	General	State Support Special	Federal	Other Special	Total		
Salaries,Wages & Fringe	1,677,564	27,416		343,590	2,048,570		
Travel	34,946	595		7,459	43,000		
Contractual Services	96,710	1,647		20,643	119,000		
Commodities	34,336	585		7,329	42,250		
Other Than Equipment							
Equipment							
Vehicles							
Wireless Communication Devices							
Subsidies, Loans & Grants	50,096	853		10,693	61,642		
Total	1,893,652	31,096		389,714	2,314,462		
No. of Positions (FTE)	20.08			4.15	24.23		

#### Name of Agency

Program 2 of 5

Research Program

FY 2016 Actual (1) (5) (2) (3) (4) General State Support Special Federal Other Special Total Salaries, Wages & Fringe 205,282 258,171 3,450 49,439 18,929 15,051 253 3,625 Travel Contractual Services 1,746,851 26,416 378,561 2,151,828 2,245 Commodities 133,560 32,166 167,971 Other Than Equipment 8,603 145 2,072 10,820 Equipment Vehicles Wireless Communication Devices 39,757 2,175 9,575 51,507 Subsidies, Loans & Grants 34,684 2,659,226 Total 2,149,104 475,438 No. of Positions (FTE) 2.79 1.00 3.79

			FY 2017 Estimated		
	(6)	(7)	(8)	(9)	(10)
	General	State Support Special	Federal	Other Special	Total
Salaries,Wages & Fringe	284,585	4,847		60,744	350,176
Travel	2,438	42		520	3,000
Contractual Services	1,761,100	29,995		375,905	2,167,000
Commodities	8,127	138		1,735	10,000
Other Than Equipment					
Equipment					
Vehicles					
Wireless Communication Devices					
Subsidies, Loans & Grants					
Total	2,056,250	35,022		438,904	2,530,176
No. of Positions (FTE)	4.79			1.00	5.79

	FY 2018 Increase/Decrease for Continuation					
-	(11)	(12)	(13)	(14)	(15)	
	General	State Support Special	Federal	Other Special	Total	
Salaries,Wages & Fringe	116,283				116,283	
Travel						
Contractual Services						
Commodities						
Other Than Equipment						
Equipment						
Vehicles						
Wireless Communication Devices						
Subsidies, Loans & Grants						
Total	116,283				116,283	
No. of Positions (FTE)						

#### Program 2 of 5

## Univ of Southern Mississippi - Gulf Coast Research Lab (443-00)

### Name of Agency

Research

Program

	FY 2018 Expansion/Reduction of Existing Activities						
-	(16)	(17)	(18)	(19)	(20)		
	General	State Support Special	Federal	Other Special	Total		
Salaries,Wages & Fringe							
Travel							
Contractual Services							
Commodities							
Other Than Equipment							
Equipment							
Vehicles							
Wireless Communication Devices							
Subsidies, Loans & Grants							
Total							
No. of Positions (FTE)							

	FY 2018 New Activities (*)					
	(21)	(22)	(23)	(24)	(25)	
	General	State Support Special	Federal	Other Special	Total	
Salaries, Wages & Fringe						
Travel						
Contractual Services						
Commodities						
Other Than Equipment						
Equipment						
Vehicles						
Wireless Communication Devices						
Subsidies, Loans & Grants						
Total						
No. of Positions (FTE)						

	FY 2018 Total Request					
	(26)	(27)	(28)	(29)	(30)	
	General	State Support Special	Federal	Other Special	Total	
Salaries,Wages & Fringe	400,868	4,847		60,744	466,459	
Travel	2,438	42		520	3,000	
Contractual Services	1,761,100	29,995		375,905	2,167,000	
Commodities	8,127	138		1,735	10,000	
Other Than Equipment						
Equipment						
Vehicles						
Wireless Communication Devices						
Subsidies, Loans & Grants						
Total	2,172,533	35,022		438,904	2,646,459	
No. of Positions (FTE)	4.79			1.00	5.79	

#### Name of Agency

Program 3 of 5

Public Service

Program

	FY 2016 Actual						
	(1)	(2)	(3)	(4)	(5)		
	General	State Support Special	Federal	Other Special	Total		
Salaries,Wages & Fringe	189,578	3,186		45,658	238,422		
Travel	3,945	66		951	4,962		
Contractual Services	20,224	340		4,871	25,435		
Commodities	4,508	76		1,086	5,670		
Other Than Equipment							
Equipment							
Vehicles							
Wireless Communication Devices							
Subsidies, Loans & Grants							
Total	218,255	3,668		52,566	274,489		
No. of Positions (FTE)	2.30			1.00	3.30		

	FY 2017 Estimated					
-	(6)	(7)	(8)	(9)	(10)	
	General	State Support Special	Federal	Other Special	Total	
Salaries,Wages & Fringe	197,693	3,367		42,197	243,257	
Travel	2,438	42		520	3,000	
Contractual Services	9,752	166		2,082	12,000	
Commodities	17,879	305		3,816	22,000	
Other Than Equipment						
Equipment						
Vehicles						
Wireless Communication Devices						
Subsidies, Loans & Grants						
Total	227,762	3,880		48,615	280,257	
No. of Positions (FTE)	4.30			1.00	5.30	

	FY 2018 Increase/Decrease for Continuation						
	(11)	(12)	(13)	(14)	(15)		
	General	State Support Special	Federal	Other Special	Total		
Salaries,Wages & Fringe	8,143				8,143		
Travel							
Contractual Services							
Commodities							
Other Than Equipment							
Equipment							
Vehicles							
Wireless Communication Devices							
Subsidies, Loans & Grants							
Total	8,143				8,143		
No. of Positions (FTE)							

#### Program 3 of 5

## Univ of Southern Mississippi - Gulf Coast Research Lab (443-00)

Name of Agency

Public Service

Program

	FY 2018 Expansion/Reduction of Existing Activities						
	(16)	(17)	(18)	(19)	(20)		
	General	State Support Special	Federal	Other Special	Total		
Salaries,Wages & Fringe							
Travel							
Contractual Services							
Commodities							
Other Than Equipment							
Equipment							
Vehicles							
Wireless Communication Devices							
Subsidies, Loans & Grants							
Total							
No. of Positions (FTE)							

	FY 2018 New Activities (*)					
	(21)	(22)	(23)	(24)	(25)	
	General	State Support Special	Federal	Other Special	Total	
Salaries,Wages & Fringe						
Travel						
Contractual Services						
Commodities						
Other Than Equipment						
Equipment						
Vehicles						
Wireless Communication Devices						
Subsidies, Loans & Grants						
Total						
No. of Positions (FTE)						

	FY 2018 Total Request					
	(26)	(27)	(28)	(29)	(30)	
	General	State Support Special	Federal	Other Special	Total	
Salaries,Wages & Fringe	205,836	3,367		42,197	251,400	
Travel	2,438	42		520	3,000	
Contractual Services	9,752	166		2,082	12,000	
Commodities	17,879	305		3,816	22,000	
Other Than Equipment						
Equipment						
Vehicles						
Wireless Communication Devices						
Subsidies, Loans & Grants						
Total	235,905	3,880		48,615	288,400	
No. of Positions (FTE)	4.30			1.00	5.30	

#### Program 4 of 5

## Univ of Southern Mississippi - Gulf Coast Research Lab (443-00)

#### Name of Agency

Institutional Support

uonai	Support
	Program

	FY 2016 Actual					
	(1)	(2)	(3)	(4)	(5)	
	General	State Support Special	Federal	Other Special	Total	
Salaries,Wages & Fringe	659,112	11,077		158,739	828,928	
Travel	32,945	554		7,933	41,432	
Contractual Services	309,813	5,207		74,614	389,634	
Commodities	100,230	1,684		24,139	126,053	
Other Than Equipment	6,489	109		1,563	8,161	
Equipment	55,758	937		13,428	70,123	
Vehicles						
Wireless Communication Devices						
Subsidies, Loans & Grants	362,292	6,088		87,257	455,637	
Total	1,526,639	25,656		367,673	1,919,968	
No. of Positions (FTE)	14.34			3.70	18.04	

	FY 2017 Estimated						
	(6)	(6) (7) (8) (9)					
	General	State Support Special	Federal	Other Special	Total		
Salaries,Wages & Fringe	954,108	16,250		203,655	1,174,013		
Travel	34,302	583		7,323	42,208		
Contractual Services	236,900	4,035		50,565	291,500		
Commodities	82,567	1,406		17,624	101,597		
Other Than Equipment	8,127	138		1,735	10,000		
Equipment	70,298	1,197		15,005	86,500		
Vehicles							
Wireless Communication Devices							
Subsidies, Loans & Grants	163,094	2,779		34,811	200,684		
Total	1,549,396	26,388		330,718	1,906,502		
No. of Positions (FTE)	18.34			3.70	22.04		

	FY 2018 Increase/Decrease for Continuation							
	(11)	(12)	(13)	(14)	(15)			
	General	State Support Special	Federal	Other Special	Total			
Salaries,Wages & Fringe	62,433				62,433			
Travel								
Contractual Services								
Commodities								
Other Than Equipment								
Equipment								
Vehicles								
Wireless Communication Devices								
Subsidies, Loans & Grants								
Total	62,433				62,433			
No. of Positions (FTE)								

REVISED: 8/10/2016 10:58:03 AM

#### Program 4 of 5

# Univ of Southern Mississippi - Gulf Coast Research Lab (443-00)

Name of Agency

Institutional Support

Program

		FY 2018 Expansion/Reduction of Existing Activities						
	(16)	(17)	(18)	(19)	(20)			
	General	State Support Special	Federal	Other Special	Total			
Salaries,Wages & Fringe								
Travel								
Contractual Services								
Commodities								
Other Than Equipment								
Equipment								
Vehicles								
Wireless Communication Devices								
Subsidies, Loans & Grants								
Total								
No. of Positions (FTE)								

	FY 2018 New Activities (*)						
	(21)	(22)	(23)	(24)	(25)		
	General	State Support Special	Federal	Other Special	Total		
Salaries,Wages & Fringe							
Travel							
Contractual Services							
Commodities							
Other Than Equipment							
Equipment							
Vehicles							
Wireless Communication Devices							
Subsidies, Loans & Grants							
Total							
No. of Positions (FTE)							

	FY 2018 Total Request							
	(26)	(27)	(28)	(29)	(30)			
	General	State Support Special	Federal	Other Special	Total			
Salaries,Wages & Fringe	1,016,541	16,250		203,655	1,236,446			
Travel	34,302	583		7,323	42,208			
Contractual Services	236,900	4,035		50,565	291,500			
Commodities	82,567	1,406		17,624	101,597			
Other Than Equipment	8,127	138		1,735	10,000			
Equipment	70,298	1,197		15,005	86,500			
Vehicles								
Wireless Communication Devices								
Subsidies, Loans & Grants	163,094	2,779		34,811	200,684			
Total	1,611,829	26,388		330,718	1,968,935			
No. of Positions (FTE)	18.34			3.70	22.04			

#### Program 5 of 5

## Univ of Southern Mississippi - Gulf Coast Research Lab (443-00)

Name of Agency

Operation & Maintenance

Program

	FY 2016 Actual							
	(1)	(2)	(3)	(4)	(5)			
	General	State Support Special	Federal	Other Special	Total			
Salaries,Wages & Fringe	636,213	10,692		153,224	800,129			
Travel	16,268	273		3,918	20,459			
Contractual Services	1,396,121	23,463		336,238	1,755,822			
Commodities	278,728	4,684		67,128	350,540			
Other Than Equipment								
Equipment	509,953	8,570		122,816	641,339			
Vehicles								
Wireless Communication Devices								
Subsidies, Loans & Grants	79,514	1,001,336		19,150	1,100,000			
Total	2,916,797	1,049,018		702,474	4,668,289			
No. of Positions (FTE)	11.64			3.00	14.64			

	FY 2017 Estimated						
-	(6)	(7)	(8)	(9)	(10)		
	General	State Support Special	Federal	Other Special	Total		
Salaries,Wages & Fringe	1,045,103	17,800		223,076	1,285,979		
Travel	15,847	270		3,383	19,500		
Contractual Services	1,386,856	23,621		296,023	1,706,500		
Commodities	263,718	4,492		56,290	324,500		
Other Than Equipment		3,000,000			3,000,000		
Equipment							
Vehicles							
Wireless Communication Devices							
Subsidies, Loans & Grants	12,524	213		2,674	15,411		
Total	2,724,048	3,046,396		581,446	6,351,890		
No. of Positions (FTE)	20.64			3.00	23.64		

	FY 2018 Increase/Decrease for Continuation						
	(11)	(12)	(13)	(14)	(15)		
	General	State Support Special	Federal	Other Special	Total		
Salaries,Wages & Fringe	54,290				54,290		
Travel							
Contractual Services							
Commodities							
Other Than Equipment		(3,000,000)			(3,000,000)		
Equipment							
Vehicles							
Wireless Communication Devices							
Subsidies, Loans & Grants							
Total	54,290	(3,000,000)			(2,945,710)		
No. of Positions (FTE)							

#### Program 5 of 5

# Univ of Southern Mississippi - Gulf Coast Research Lab (443-00)

Name of Agency

Operation & Maintenance

Program

		FY 2018 Expansion/Reduction of Existing Activities							
	(16)	(17)	(18)	(19)	(20)				
	General	State Support Special	Federal	Other Special	Total				
Salaries,Wages & Fringe									
Travel									
Contractual Services									
Commodities									
Other Than Equipment									
Equipment									
Vehicles									
Wireless Communication Devices									
Subsidies, Loans & Grants									
Total									
No. of Positions (FTE)									

	FY 2018 New Activities (*)						
-	(21)	(22)	(23)	(24)	(25)		
	General	State Support Special	Federal	Other Special	Total		
Salaries, Wages & Fringe							
Travel							
Contractual Services							
Commodities							
Other Than Equipment							
Equipment							
Vehicles							
Wireless Communication Devices							
Subsidies, Loans & Grants							
Total							
No. of Positions (FTE)							

	FY 2018 Total Request							
	(26)	(27)	(28)	(29)	(30)			
	General	State Support Special	Federal	Other Special	Total			
Salaries,Wages & Fringe	1,099,393	17,800		223,076	1,340,269			
Travel	15,847	270		3,383	19,500			
Contractual Services	1,386,856	23,621		296,023	1,706,500			
Commodities	263,718	4,492		56,290	324,500			
Other Than Equipment								
Equipment								
Vehicles								
Wireless Communication Devices								
Subsidies, Loans & Grants	12,524	213		2,674	15,411			
Total	2,778,338	46,396		581,446	3,406,180			
No. of Positions (FTE)	20.64			3.00	23.64			

Name of Agency

1 - Instruction Program Name

	А	В	С	D	E	F	
EXPENDITURES	FY 2017 Appropriated	Escalations By DFA	Non-Recurring Items	Recover FY16 Appropriations	Total Funding Change	FY 2018 Total Request	
SALARIES	1,980,708		1.01115	67,862	67,862		
GENERAL	1,609,702			67,862	67,862	1,677,564	
ST. SUP. SPECIAL	27,416			07,002	07,002	27,416	
FEDERAL	27,110					27,110	
OTHER	343,590					343,590	
TRAVEL	43,000					43,000	
GENERAL	34,946					34,946	
ST. SUP.SPECIAL	595					595	
FEDERAL	575					575	
OTHER	7,459					7,459	
CONTRACTUAL	119,000					119,000	
GENERAL	96,710					96,710	
ST. SUP. SPECIAL	1,647					1,647	
FEDERAL	1,047					1,047	
OTHER	20,643					20,643	
COMMODITIES	42,250					42,250	
GENERAL	34,336					34,336	
ST. SUP. SPECIAL	585					585	
FEDERAL							
OTHER	7,329					7,329	
CAPTITAL-OTE	1,329					1,329	
GENERAL							
ST. SUP. SPECIAL							
FEDERAL							
OTHER							
EQUIPMENT							
GENERAL							
ST. SUP. SPECIAL							
FEDERAL							
OTHER							
VEHICLES							
GENERAL							
ST. SUP. SPECIAL							
FEDERAL							
OTHER							
WIRELESS DEV							
GENERAL							
ST. SUP. SPECIAL							
FEDERAL							
OTHER							
SUBSIDIES	61.642					61.642	
GENERAL	50.096					61,642 50,096	
ST. SUP. SPECIAL	853					50,096 853	
FEDERAL	803					803	
OTHER	10,693					10,693	
TOTAL	2,246,600			67,862	67,862	2,314,462	
IUIAL	2,240,000			07,862	07,862	2,314,462	
FUNDING							
GENERAL FUNDS	1,825,790			67,862	67,862	1,893,652	
ST. SUP .SPCL FUNDS	31,096					31,096	
FEDERAL FUNDS							
OTHER SP. FUNDS	389,714					389,714	
TOTAL	2,246,600			67,862	67,862	2,314,462	
	2,240,000			07,002	07,002	2,517,702	
POSITIONS							
GENERAL FTE	20.08					20.08	

GENERAL FTE	20.08			20.08	
ST. SUP. SPCL. FTE					
FEDERAL FTE					
OTHER SP. FTE	4.15			4.15	
TOTAL	24.23			24.23	

### **PRIORITY LEVEL :**

1

Name of Agency

2 - Research Program Name

Name of Agency							Program Name
	А	В	С	D	Е	F	
	FY 2017	Escalations By	Non-Recurring	Recover FY16	Total Funding	FY 2018 Total	
EXPENDITURES	Appropriated	DFA	Items	Appropriations	Change	Request	
SALARIES	350,176			116,283	116,283		
GENERAL	284,585			116,283	116,283	400,868	
ST. SUP. SPECIAL	4,847					4,847	
FEDERAL							
OTHER	60,744					60,744	
TRAVEL	3,000					3,000	
GENERAL	2,438					2,438	
ST. SUP.SPECIAL	42					42	
FEDERAL							
OTHER	520					520	
CONTRACTUAL	2,167,000					2,167,000	
GENERAL	1,761,100					1,761,100	
ST. SUP. SPECIAL	29,995					29,995	
FEDERAL	27,775					25,555	
OTHER	375,905					375,905	
COMMODITIES	10,000					10,000	
GENERAL	8,127					8,127	
ST. SUP. SPECIAL	8,127					138	
FEDERAL	138					138	
	1 725					1 725	
OTHER	1,735					1,735	
CAPTITAL-OTE							
GENERAL							
ST. SUP. SPECIAL							
FEDERAL							
OTHER							
EQUIPMENT							
GENERAL							
ST. SUP. SPECIAL							
FEDERAL							
OTHER							
VEHICLES							
GENERAL							
ST. SUP. SPECIAL							
FEDERAL							
OTHER							
WIRELESS DEV							
GENERAL							
ST. SUP. SPECIAL							
FEDERAL							
OTHER							
SUBSIDIES							
GENERAL							
ST. SUP. SPECIAL							
FEDERAL							
OTHER							
FOTAL	2,530,176			116,283	116,283	2,646,459	
FUNDING							
GENERAL FUNDS	2,056,250			116,283	116,283	2,172,533	I
ST. SUP .SPCL FUNDS	35,022			110,203	110,203	35,022	
	35,022					55,022	
FEDERAL FUNDS							
OTHER SP. FUNDS	438,904					438,904	
FOTAL	2,530,176			116,283	116,283	2,646,459	
POSITIONS							
	1 70					4 70	1
GENERAL FTE	4.79					4.79	
ST. SUP. SPCL. FTE							
FEDERAL FTE							
OTHER SP. FTE	1.00					1.00	
TOTAL	5.79					5.79	
PRIORITY LEVEL :							
				1			
							•

3 - Public Service

Name of Agency	А	В	С	D	Е	F	Program Name
	FY 2017	Escalations By	Non-Recurring	Recover FY16	Total Funding	FY 2018 Total	
EXPENDITURES	Appropriated	DFA	Items	Appropriations	Change	Request	
ALARIES	243,257			8,143	8,143	251,400	
GENERAL ST. SUP. SPECIAL	197,693 3,367			8,143	8,143	205,836 3,367	
FEDERAL	5,507					5,507	
OTHER	42,197					42,197	
RAVEL	3,000					3,000	
GENERAL	2,438					2,438	
ST. SUP.SPECIAL	42					42	
FEDERAL							
OTHER	520					520	
CONTRACTUAL	12,000					12,000	
GENERAL	9,752					9,752	
ST. SUP. SPECIAL	166					166	
FEDERAL							
OTHER	2,082					2,082	
COMMODITIES	22,000					22,000	
GENERAL	17,879					17,879	
ST. SUP. SPECIAL	305					305	
FEDERAL							
OTHER	3,816					3,816	
CAPTITAL-OTE							
GENERAL							
ST. SUP. SPECIAL							
FEDERAL OTHER							
EQUIPMENT							
GENERAL							
ST. SUP. SPECIAL							
FEDERAL							
OTHER							
VEHICLES							
GENERAL							
ST. SUP. SPECIAL							
FEDERAL							
OTHER							
WIRELESS DEV							
GENERAL							
ST. SUP. SPECIAL							
FEDERAL							
OTHER							
SUBSIDIES							
GENERAL							
ST. SUP. SPECIAL FEDERAL							
OTHER							
TOTAL	280,257			8,143	8,143	288.400	
IUIAL	280,237			0,145	6,145	288,400	
FUNDING							
GENERAL FUNDS	227,762			8,143	8,143	235,905	
ST. SUP .SPCL FUNDS	3,880					3,880	
FEDERAL FUNDS							
OTHER SP. FUNDS	48,615					48,615	
FOTAL	280,257			8,143	8,143	288,400	
POSITIONS							
	4.30					4.30	
GENERAL FTE	4.30					4.30	
ST. SUP. SPCL. FTE						-	
FEDERAL FTE	1.00					1.00	
OTHER SP. FTE	1.00					1.00	
FOTAL	5.30					5.30	

4 - Institutional Support

Name of Agency	А	В	С	D	Е	F	Program Name
	FY 2017	Escalations By	Non-Recurring	Recover FY16	Total Funding	FY 2018 Total	
XPENDITURES	Appropriated	DFA	Items	Appropriations	Change	Request	
ALARIES	1,174,013			62,433	62,433	1,236,446	
GENERAL	954,108			62,433	62,433	1,016,541	
ST. SUP. SPECIAL	16,250					16,250	
FEDERAL							
OTHER	203,655					203,655	
RAVEL	42,208					42,208	
GENERAL	34,302					34,302	
ST. SUP.SPECIAL	583					583	
FEDERAL							
OTHER	7,323					7,323	
CONTRACTUAL	291,500					291,500	
GENERAL	236,900					236,900	
ST. SUP. SPECIAL	4,035					4,035	
FEDERAL						,	
OTHER	50,565					50,565	
COMMODITIES	101,597					101,597	
GENERAL	82,567					82,567	
ST. SUP. SPECIAL	1,406					1,406	
FEDERAL	1,400					1,400	
	17 (04					17 (04	
OTHER	17,624					17,624	
CAPTITAL-OTE	10,000					10,000	
GENERAL	8,127					8,127	
ST. SUP. SPECIAL	138					138	
FEDERAL							
OTHER	1,735					1,735	
EQUIPMENT	86,500					86,500	
GENERAL	70,298					70,298	
ST. SUP. SPECIAL	1,197					1,197	
FEDERAL							
OTHER	15,005					15,005	
VEHICLES	10,000					10,000	
GENERAL							
ST. SUP. SPECIAL							
FEDERAL							
OTHER							
WIRELESS DEV							
GENERAL		-					
ST. SUP. SPECIAL							
FEDERAL							
OTHER							
SUBSIDIES	200,684					200,684	
GENERAL	163,094					163,094	
ST. SUP. SPECIAL	2,779					2,779	
FEDERAL							
OTHER	34,811					34,811	
FOTAL	1,906,502			62,433	62,433	1,968,935	
			I.	, , , , , , , , , , , , , , , , , , , ,	,	, , ,	I
FUNDING							
GENERAL FUNDS	1,549,396			62,433	62,433	1,611,829	
ST. SUP .SPCL FUNDS	26,388					26,388	
FEDERAL FUNDS							
OTHER SP. FUNDS	330,718					330,718	
FOTAL	1,906,502			62,433	62,433	1,968,935	
UTAL	1,900,302			02,433	02,433	1,908,900	
POSITIONS							
	18.34					18.34	I
GENERAL FTE	10.34					10.54	
ST. SUP. SPCL. FTE							
FEDERAL FTE							
OTHER SP. FTE	3.70					3.70	
FOTAL	22.04					22.04	
			•			· · · ·	· · · · · · · · · · · · · · · · · · ·
PRIORITY LEVEL :							

5 - Operation & Maintenance

	А	В	С	D	Е	F	
	FY 2017	Escalations By	Non-Recurring	Recover FY16	Total Funding	FY 2018 Total	İ
EXPENDITURES	Appropriated	DFA	Items	Appropriations	Change	Request	
ALARIES	1,285,979			54,290	54,290	1,340,269	
GENERAL	1,045,103			54,290	54,290	1,099,393	
ST. SUP. SPECIAL	17,800					17,800	
FEDERAL							
OTHER	223,076					223,076	
RAVEL	19,500					19,500	
GENERAL	15,847					15,847	
ST. SUP.SPECIAL	270					270	
FEDERAL							
OTHER	3,383					3,383	
CONTRACTUAL	1,706,500					1,706,500	
GENERAL	1,386,856					1,386,856	
ST. SUP. SPECIAL	23,621					23,621	
FEDERAL							
OTHER	296,023					296,023	
COMMODITIES	324,500					324,500	
GENERAL	263,718					263,718	
ST. SUP. SPECIAL	4,492					4,492	
FEDERAL	*						
OTHER	56,290					56,290	
CAPTITAL-OTE	3,000,000			(3,000,000)	(3,000,000)		
GENERAL							
ST. SUP. SPECIAL	3,000,000			(3,000,000)	(3,000,000)		
FEDERAL	- , , ,			(	(-,,		
OTHER							
QUIPMENT							
GENERAL							
ST. SUP. SPECIAL							
FEDERAL							
OTHER							
VEHICLES							
GENERAL							
ST. SUP. SPECIAL							
FEDERAL							
OTHER							
VIRELESS DEV							
GENERAL							
ST. SUP. SPECIAL							
FEDERAL							
OTHER							
UBSIDIES	15,411					15,411	
GENERAL	12,524					12,524	
ST. SUP. SPECIAL	213					213	
FEDERAL							
OTHER	2,674					2,674	
TOTAL	6,351,890			(2,945,710)	(2,945,710)	3,406,180	
	- , ,		1		( ) / - /	- , ,	
FUNDING							
GENERAL FUNDS	2,724,048			54,290	54,290	2,778,338	
T. SUP .SPCL FUNDS	3,046,396			(3,000,000)	(3,000,000)	46,396	
FEDERAL FUNDS							
THER SP. FUNDS	581,446					581,446	
TOTAL	6,351,890			(2,945,710)	(2,945,710)	3,406,180	
POSITIONS							
	20.74			1		20.64	
GENERAL FTE	20.64					20.64	
T. SUP. SPCL. FTE							
FEDERAL FTE							
OTHER SP. FTE	3.00					3.00	
OTAL	23.64					23.64	
PRIORITY LEVEL :							

### Program Data Collected in Accordance with the Mississippi Performance Budget and Strategic Planning Act of 1994 (To Accompany Form MBR-1-03)

Univ of Southern Mississippi - Gulf Coast Research Lab

1 - Instruction

Name of Agency

Program Name

I. Program Description:

The Gulf Coast Research Laboratory is affiliated with all eight State supported universities, five private Mississippi universities and forty-eight out-of-state universities for the purpose of training in the marine sciences. The Laboratory offers academic courses during the summer months and offers special problem courses and graduate research in the marine sciences the year round. The Gulf Coast Research Laboratory is home to USM's Department of Coastal Sciences.

#### II. Program Objective:

To provide marine and coastal science instruction and training to college students at the advanced level, both undergraduate and graduate.

III. Current program activities as supported by the funding in Columns 6-15 (FY 2017 & FY 2018Increase/Decrease for continuations) of MBR-1-03 and designated Budget Unit Decisions columns of MBR-1-03-A:

### (D) Recover FY16 Appropriations:

## Program Data Collected in Accordance with the Mississippi Performance Budget and Strategic Planning Act of 1994 (To Accompany Form MBR-1-03)

Univ of Southern Mississippi - Gulf Coast Research Lab

Name of Agency

2 - Research

Program Name

I. Program Description:

This program includes all expenditures for activities specifically organized to produce research outcomes. The accumulation of new knowledge and the evolution of a keener understanding of the marine and estuarine environment with the objective of proper utilization, conservation, and intelligent management of marine and related courses.

**II.** Program Objective:

To promote the study and knowledge of marine science including the natural resources of the State of Mississippi and to provide for the dissemination of research findings and specimens from the Gulf Coast area.

- III. Current program activities as supported by the funding in Columns 6-15 (FY 2017 & FY 2018Increase/Decrease for continuations) of MBR-1-03 and designated Budget Unit Decisions columns of MBR-1-03-A:
- (D) Recover FY16 Appropriations:

## Program Data Collected in Accordance with the Mississippi Performance Budget and Strategic Planning Act of 1994 (To Accompany Form MBR-1-03)

Univ of Southern Mississippi - Gulf Coast Research Lab

3 - Public Service

Name of Agency

Program Name

I. Program Description:

This program provides professional and technical support to the fisheries and seafood industries and promotes public awareness of the importance of our environment to our quality of life. Most of these activities are carried out by personnel at the Marine Education Center.

II. Program Objective:

To promote public awareness of the local environment and marine resources.

- III. Current program activities as supported by the funding in Columns 6-15 (FY 2017 & FY 2018Increase/Decrease for continuations) of MBR-1-03 and designated Budget Unit Decisions columns of MBR-1-03-A:
- (D) Recover FY16 Appropriations:

## Program Data Collected in Accordance with the Mississippi Performance Budget and Strategic Planning Act of 1994 (To Accompany Form MBR-1-03)

Univ of Southern Mississippi - Gulf Coast Research Lab

Name of Agency

I. Program Description:

This activity consists of the following: Library, Administration, Finance, Technology, Personnel and Public Information

II. Program Objective:

To support the laboratory in its primary roles of research, instruction, and public service.

III. Current program activities as supported by the funding in Columns 6-15 (FY 2017 & FY 2018Increase/Decrease for continuations) of MBR-1-03 and designated Budget Unit Decisions columns of MBR-1-03-A:

### (D) Recover FY16 Appropriations:

Restore appropriations to meet faculty and staffing needs.

4 - Institutional Support

Program Name

## Program Data Collected in Accordance with the Mississippi Performance Budget and Strategic Planning Act of 1994 (To Accompany Form MBR-1-03)

Univ of Southern Mississippi - Gulf Coast Research Lab

Name of Agency

5 - Operation & Maintenance

Program Name

I. Program Description:

This activity is responsible for the maintenance of the Halstead and Cedar Point campuses in Ocean Springs including vessels and motor pool.

II. Program Objective:

To provide utilities, maintenance personnel, etc. to maintain the buildings, grounds, boats, and equipment in order to carry out the primary mission of GCRL which is research, instruction, and public service.

- III. Current program activities as supported by the funding in Columns 6-15 (FY 2017 & FY 2018Increase/Decrease for continuations) of MBR-1-03 and designated Budget Unit Decisions columns of MBR-1-03-A:
- (D) Recover FY16 Appropriations:

# **Elements of Quality Program Design**

For the Evaluation of Requests to Fund New Programs or New Activity in an Existing Program (To Accompany Form MBR-1-03A)

#### REVISED: 8/10/2016 10:58:07 AM

# PROGRAM PERFORMANCE INDICATORS AND MEASURES

Program Data Collected in Accordance with the Mississippi Performance Budget and Strategic Planning Act of 1994

Univ of Southern Mississippi - Gulf Coast Research Lab (443-00)	1 - Instruction
Name of Agency	PROGRAM NAME

PROGRAM OUTPUTS: (This is the measure of the process necessary to carry on the goals and objectives of this program. This is the volume produced, i.e., how many people served, how many documents generated.)

	FY 2016 APPRO	FY 2016 ACTUAL	FY 2017 ESTIMATED	
1 Credit Hours Generated in Summer Field Program	1,600.00	1,347.00	1,450.00	1,500.00

PROGRAM EFFICIENCIES: (This is the measure of the cost, unit cost or productivity associated with a given outcome or output. This measure indicates linkage between services and funding, i.e., cost per investigation, cost per student or number of days to complete investigation.)

	FY 2016 APPRO	FY 2016 ACTUAL	FY 2017 ESTIMATED	
1 Cost per Credit Hour	234.00	275.00	272.00	263.00

	FY 2016	FY 2016	FY 2017	FY 2018
	APPRO	ACTUAL	ESTIMATED	PROJECTED
1 Increase number of Graduate Students	50.00	44.00	50.00	55.00

#### REVISED: 8/10/2016 10:58:07 AM

# PROGRAM PERFORMANCE INDICATORS AND MEASURES

Program Data Collected in Accordance with the Mississippi Performance Budget and Strategic Planning Act of 1994

Univ of Southern Mississippi - Gulf Coast Research Lab (443-00)	2 - Research	
Name of Agency	PROGRAM NAME	

PROGRAM OUTPUTS: (This is the measure of the process necessary to carry on the goals and objectives of this program. This is the volume produced, i.e., how many people served, how many documents generated.)

	FY 2016 APPRO	FY 2016 ACTUAL	FY 2017 ESTIMATED	FY 2018 PROJECTED
1 Number of Projects Funded	55.00	34.00	40.00	48.00
2 Total Funding Awarded	8,750,000.00	4,046,912.00	6,000,000.00	8,000,000.00

PROGRAM EFFICIENCIES: (This is the measure of the cost, unit cost or productivity associated with a given outcome or output. This measure indicates linkage between services and funding, i.e., cost per investigation, cost per student or number of days to complete investigation.)

	FY 2016 APPRO	FY 2016 ACTUAL	112017	FY 2018 PROJECTED
1 COA General fund expenditures per number of funded projects	34,545.00	51,762.00	46,250.00	40,625.00

	FY 2016 APPRO	FY 2016 ACTUAL	FY 2017 ESTIMATED	FY 2018 PROJECTED
1 Increase number of projects funded	55.00	34.00	40.00	48.00
2 Increase dollar amount of funded projects	8,750,000.00	4,046,912.00	6,000,000.00	8,000,000.00

# PROGRAM PERFORMANCE INDICATORS AND MEASURES

Program Data Collected in Accordance with the Mississippi Performance Budget and Strategic Planning Act of 1994

Univ of Southern Mississippi - Gulf Coast Research Lab (443-00)	3 - Public Service
Name of Agency	PROGRAM NAME

PROGRAM OUTPUTS: (This is the measure of the process necessary to carry on the goals and objectives of this program. This is the volume produced, i.e., how many people served, how many documents generated.)

	FY 2016 APPRO	FY 2016 ACTUAL	FY 2017 ESTIMATED	11 2010
1 Participants in Marine Education Center Programs	45,000.00	56,325.00	55,000.00	60,000.00

PROGRAM EFFICIENCIES: (This is the measure of the cost, unit cost or productivity associated with a given outcome or output. This measure indicates linkage between services and funding, i.e., cost per investigation, cost per student or number of days to complete investigation.)

	FY 2016	FY 2016	FY 2017	FY 2018
	APPRO	ACTUAL	ESTIMATED	PROJECTED
1 Cost per visitor to Marine Education Center	6.00	5.00	5.00	5.00

	FY 2016	FY 2016	FY 2017	FY 2018
	APPRO	ACTUAL	ESTIMATED	PROJECTED
1 Increase attendance at the Marine Education Center	45,000.00	56,325.00	55,000.00	60,000.00

# PROGRAM PERFORMANCE INDICATORS AND MEASURES

Program Data Collected in Accordance with the Mississippi Performance Budget and Strategic Planning Act of 1994

Univ of Southern Mississippi - Gulf Coast Research Lab (443-00)	4 - Institutional Support
Name of Agency	PROGRAM NAME

PROGRAM OUTPUTS: (This is the measure of the process necessary to carry on the goals and objectives of this program. This is the volume produced, i.e., how many people served, how many documents generated.)

	FY 2016 APPRO	FY 2016 ACTUAL	FY 2017 ESTIMATED	FY 2018 PROJECTED
1 Library Acquisitions	975.00	955.00	975.00	1,000.00
2 Number of Library Patrons	15,000.00	11,842.00	13,000.00	14,000.00

PROGRAM EFFICIENCIES: (This is the measure of the cost, unit cost or productivity associated with a given outcome or output. This measure indicates linkage between services and funding, i.e., cost per investigation, cost per student or number of days to complete investigation.)

	FY 2016	FY 2016	FY 2017	FY 2018
	APPRO	ACTUAL	ESTIMATED	PROJECTED
1 Average Cost of Library Acquisitions	19.00	19.00	20.00	20.00

	FY 2016 APPRO	FY 2016 ACTUAL	FY 2017 ESTIMATED	FY 2018 PROJECTED
1 Increase Number of Library Acquisitions	975.00	955.00	975.00	1,000.00
2 Increase Number of Library Patrons	15,000.00	11,842.00	13,000.00	14,000.00

# PROGRAM PERFORMANCE INDICATORS AND MEASURES

Program Data Collected in Accordance with the Mississippi Performance Budget and Strategic Planning Act of 1994

Univ of Southern Mississippi - Gulf Coast Research Lab (443-00)	5 - Operation & Maintenance
Name of Agency	PROGRAM NAME

PROGRAM OUTPUTS: (This is the measure of the process necessary to carry on the goals and objectives of this program. This is the volume produced, i.e., how many people served, how many documents generated.)

	FY 2016 APPRO	FY 2016 ACTUAL	FY 2017 ESTIMATED	FY 2018 PROJECTED
1 Number of Buildings	58.00	51.00	52.00	52.00
2 Work Orders Processed	625.00	573.00	600.00	625.00

PROGRAM EFFICIENCIES: (This is the measure of the cost, unit cost or productivity associated with a given outcome or output. This measure indicates linkage between services and funding, i.e., cost per investigation, cost per student or number of days to complete investigation.)

	FY 2016	FY 2016	FY 2017	FY 2018
	APPRO	ACTUAL	ESTIMATED	PROJECTED
1 Physical Plant Staff per Building	3.00	3.00	4.00	4.00

	FY 2016	FY 2016	FY 2017	FY 2018
	APPRO	ACTUAL	ESTIMATED	PROJECTED
1 Total Core Acres Maintained	65.00	60.00	65.00	65.00

### Form MBR1-03PC PROGRAM 3% GENERAL FUND REDUCTION AND NARRATIVE EXPLANATION

### Univ of Southern Mississippi - Gulf Coast Research Lab (443-00)

		Fiscal Year 2017 Funding			FY 2017 GF PERCENT	
		Total Funds	Reduced Amount	Reduced Funding Amount	REDUCED	
Program Nam	<b>ne:</b> (1) Instruction					
	General	1,825,790		1,825,790		
	State Support Special	31,096		31,096		
	Federal					
	Other Special	389,714		389,714		
	TOTAL	2,246,600		2,246,600		

Program Name: (2) Research							
	General	2,056,250	(251,497)	1,804,753	(12.23%)		
	State Support Special	35,022		35,022			
	Federal						
	Other Special	438,904		438,904			
	TOTAL	2,530,176	(251,497)	2,278,679			

### Narrative Explanation:

A 3% reduction is State Appropriation could result in reduction of State support to the GCRL aquaculture operations. In such an instance, external funding would be required to maintain the current level of programmatic activities.

Program Name: (3) Public Service							
General	227,762	227,762					
State Support Special	3,880	3,880					
Federal							
Other Special	48,615	48,615					
TOTAL	280,257	280,257					

Narrative Explanation:

rogram Name: (4) Institutional Support			
General	1,549,396	1,549,396	
State Support Special	26,388	26,388	
Federal			
Other Special	330,718	330,718	
TOTAL	1,906,502	1,906,502	

Narrative Explanation:

Program Name: (5) Operation & Maintenance						
	General	2,724,048		2,724,048		
	State Support Special	3,046,396		3,046,396		
	Federal					
	Other Special	581,446		581,446		

## Form MBR1-03PC PROGRAM 3% GENERAL FUND REDUCTION AND NARRATIVE EXPLANATION

Univ of Southern Mississippi - Gulf Coast Research Lab (443-00)

I	Fiscal Year 2017 Funding				
Total Funds	Reduced Amount	Reduced Funding Amount	FY 2017 GF PERCENT REDUCED		
TOTAL 6,351,890		6,351,890			
Narrative Explanation:					

Program Name: (99) Summary of All Programs							
G	General	8,383,246	(251,497)	8,131,749	(3.00%)		
S	tate Support Special	3,142,782		3,142,782			
F	ederal						
C	Other Special	1,789,397		1,789,397			
T	OTAL	13,315,425	(251,497)	13,063,928			

## BOARD OF TRUSTEES OF STATE INSTITUTIONS OF HIGHER LEARNING MEMBERS

Univ of Southern Mississippi - Gulf Coast Research Lab (443-00) Name of Agency

A. Explain Rate and manner in which board members are reimbursed:

Board members are reimbursed through the Institution of Higher Learning System Administration budget with a per diem of \$40 plus expenses.

#### B. Estimated number of meetings FY 2017:

12 (Twelve)

C. Names of Members	City, Town, Residence	Appointed By	Date of Appointment	Length of Term
1. Dr. J. Walt Starr	Columbus, MS	Bryant	5-8-2015	9 years
2. Mr. Chip Morgan	Leland, MS	Bryant	5-8-2015	9 years
3. Dr. Alfred E. McNair, Jr.	Gautier, MS	Bryant	5-8-2015	9 years
4. Mr. Tom Duff	Hattiesburg, MS	Bryant	5-8-2015	9 years
5. Mr. Hal Parker	Bolton, MS	Bryant	5-8-2012	9 years
6. Mr. Shane Hooper	Tupelo, MS	Bryant	5-8-2012	9 years
7. Dr. Bradford J. Dye, III	Oxford, MS	Bryant	5-8-2012	9 years
8. Ms. Karen L. Cummins	Oakland, MS	Bryant	5-8-2012	9 years
9. Dr. Douglas W. Rouse	Hattiesburg, MS	Barbour	5-8-2008	10 years
10. Mr. C.D. Smith, Jr.	Meridian, MS	Barbour	5-8-2008	10 years
11. Ms. Christine L. Pickering	Biloxi, MS	Barbour	5-8-2008	10 years
12. Mr. Alan W. Perry	Jackson, MS	Barbour	5-8-2008	10 years

Identify Statutory Authority (Code Section or Executive Order Number)\* Constitutional Amendment 213A of the Constitution of the State of Mississippi.

## SCHEDULE B CONTRACTUAL SERVICES

Univ of Southern Mississippi - Gulf Coast Research Lab (443-00)

MINOR OBJECT OF EXPENDITURE	(1) Actual Expenses FY Ending June 30, 2016	(2) Estimated Expenses FY Ending June 30, 2017	(3) Requested for FY Ending June 30, 2018
A. Tuition, Rewards & Awards (61050xxx-61080xxx)	······		
5860 Employee Recruitment Costs	951	1,000	1,000
5865 Employee Moving	2,000	2,000	2,000
Total	2,951	3,000	3,000
B. Transportation & Utilities (61100xxx-61200xxx)			
Utilities - Electricity 5310	532,504	540,000	540,000
Utilities - Garbage Disposal 5350	4,228	5,000	5,000
Utilities - Heat 5320	42,007	44,000	44,000
Utilities - Water 5330	44,233	45,000	45,000
Cable TV 5250	4,589	4,500	4,500
Internet 5247	17,628	18,000	18,000
Postage And Post Office Charge 5210	8,910	9,000	9,000
Telephone Local Service 5220	45,087	50,000	50,000
Telephone Long Distance 5230	5,100	5,000	5,000
Transportation Of Things 5260	5,131	5,000	5,000
Total	709,417	725,500	725,500
C. Public Information (61300xxx-61310xxx)		•	
Advertising 5410	11,432	12,000	12,000
Total	11,432	12,000	12,000
D. Rents (61400xxx-61490xxx)	I I		
Boat Rental 5560	(184,222)	(185,000)	(185,000)
Other Rental 5590	12,864	13,000	13,000
Rental Of Office Equipment 5530	19,067	20,000	20,000
Total	(152,291)	(152,000)	(152,000)
E. Repairs & Service (61500xxx)	I I	•	
Maintenance Contracts - Equipm 5660	30,418	32,000	32,000
Physical Plant Contractual Ser 5695	246,054	250,000	250,000
Repair And Svc - Buildings And 5620	47,827	50,000	50,000
Repair And Svcg Other Equipmen 5690	237,573	245,000	245,000
Total	561,872	577,000	577,000
F. Fees, Professional & Other Services (61600xxx-61699xxx)	4		
5750 Instructional Services	184	200	200
5770 Laboratory and Testing Fees	695	770	770
5780 Consultant Expense Reimburse	1,660,291	1,257,450	1,257,450

MINOR OBJECT OF EXPENDITURE	(1) Actual Expenses FY Ending June 30, 2016	(2) Estimated Expenses FY Ending June 30, 2017	(3) Requested for FY Ending June 30, 2018
5790 Other Professional Fees And Sv	251,348	253,800	253,800
5793 Technology Prof Fees & Svcs	18,313	20,000	20,000
5795 Police Department Special Duty	147,906		
5994 Bank/Merchant Fees	482	500	500
Total	2,079,219	1,532,720	1,532,720
G. Other Contractual Services (61700xxx-61790xxx, 61900xxx)	)	•	
5810 Insurance And Fidelity Bonds	608,309	1,100,000	1,100,000
5820 Dues	4,835	10,000	10,000
5840 Subscriptions	3,448	10,000	10,000
5843 PS eRefDB Library use only	112,697	152,780	152,780
Total	729,289	1,272,780	1,272,780
H. Information Technology (61800xxx-61890xxx)	· · ·		
Computer Software Acquisitions 5870	7,681	8,500	8,500
Computer Software Maintenance 5880	1,377	1,500	1,500
Total	9,058	10,000	10,000
I. Other (61910xxx-61990xxx)			
Other Contractual Services 5890	486,220	315,000	315,000
Total	486,220	315,000	315,000
Grand Total			
(Enter on Line 1-B of Form MBR-1)	4,437,167	4,296,000	4,296,000
Funding Summary:			
General Funds	3,564,011	3,491,318	3,491,318
State Support Special Funds	56,955	59,464	59,464
Federal Funds			
Other Special Funds	816,201	745,218	745,218
Total Funds	4,437,167	4,296,000	4,296,000

MINOR OBJECT OF EXPENDITURE	(1) Actual Expenses FY Ending June 30, 2016	(2) Estimated Expenses FY Ending June 30, 2017	(3) Requested for FY Ending June 30, 2018
A. Maintenance & Constr. Materials & Supplies (62000xxx, 6	(2015		
Building Construction Supplies 6020	3,061	2,000	2,000
Custodial Supplies & Cleaning 6050	24,979	15,000	15,00
Hardware, Plumbing, & Electrl 6040	18,604	19,000	19,00
Land Improvement Supplies 6010	3,087	1,000	1,00
Paints And Preservatives 6030	5,830	5,900	5,90
Total	55,561	42,900	42,90
			42,20
B. Printing & Office Supplies & Materials (62010xxx, 62085x			
Office Supplies And Materials 6130	22,477	23,000	23,00
Participant Cost - Commodities 6190	5,018	5,000	5,00
Printing, Binding And Padding 6110	15,472	16,000	16,00
Total	42,967	44,000	44,00
C. Equipment Repair Parts, Supplies & Acces. (62050xxx, 62	072xxx, 62110xxx, 62115xxx, 62120xx	x, 62130xxx)	
Data Processing Equip <\$5000 6415	46,343	30,000	30,00
Fuels 6210	84,724	85,000	85,00
Lubricating Oils And Greases 6220	7,002	7,000	7,00
Other Equip < \$5000 6418	85,188	31,350	31,35
Other Equip Repair Parts And S 6290	6,840	7,000	7,00
Repair And Replacement Parts 6240	17,553	18,000	18,00
Small Tools 6410	7,383	7,500	7,50
Total	255,033	185,850	185,85
D. Professional & Sci. Supplies and Materials (62025xxx, 620	30xxx, 62070xxx, 62095xxx, 62105xxx	)	
Laboratory And Testing Supplie 6310	47,210	15,347	15,34
Other Prof & Scientific Suppli 6390	26,331	10,000	10,00
Scientific Equip < \$5000 6417	20,933	12,500	12,50
Total	94,474	37,847	37,84
E. Other Supplies & Materials (62005xxx, 62020xxx, 62035xx 62135xxx, 62140xxx, 62405xxx, 62415xxx, 62500xxx-62999xx		65xxx, 62075xxx-62080x	xx, 62090xxx,
Clothes And Dry Goods For Pers 6430	1,677	1,750	1,75
Food For Persons 6440	49,885	50,000	50,00
Furniture & Equip under \$1000 6495	12,667	13,000	13,00
Other Supplies And Materials 6490	164,040	125,000	125,00
Total	228,269	189,750	189,75
Grand Total			
(Enter on Line 1-C of Form MBR-1)	676,304	500,347	500,34

MINOR OBJECT OF EXPENDITURE	(1) Actual Expenses FY Ending June 30, 2016	(2) Estimated Expenses FY Ending June 30, 2017	(3) Requested for FY Ending June 30, 2018
Funding Summary:			
General Funds	537,755	406,627	406,627
State Support Special Funds	9,037	6,926	6,926
Federal Funds			
Other Special Funds	129,512	86,794	86,794
Total Funds	676,304	500,347	500,347

#### SCHEDULE D-1 CAPITAL OUTLAY OTHER THAN EQUIPMENT

Univ of Southern Mississippi - Gulf Coast Research Lab (443-00)

Name of Agency			
MINOR OBJECT OF EXPENDITURE	(1) Actual Expenses FY Ending June 30, 2016	(2) Estimated Expenses FY Ending June 30, 2017	(3) Requested for FY Ending June 30, 2018
B. Buildings & Improvements (63100100)	· · ·	·	
Library Books 8160	5,316	7,000	7,000
Periodicals (Libraries Only) 8170	2,845	3,000	3,000
Total	8,161	10,000	10,000
C. Infrastructure & Other (63100100)		·	
BP Special Funds Other		3,000,000	
Total		3,000,000	
Grand Total			
(Enter on Line 1-D-1 of Form MBR-1)	8161	3010000	10000
Funding Summary:			
General Funds	6,489	8,127	8,127
State Support Special Funds	109	3,000,138	138
Federal Funds			
Other Special Funds	1,563	1,735	1,735
Total Funds	8,161	3,010,000	10,000

#### **SCHEDULE D-2** CAPITAL OUTLAY EQUIPMENT

# Univ of Southern Mississippi - Gulf Coast Research Lab (443-00) Name of Agency

**Total Funds** 

	Act. FY	Ending June 30, 2016	Est. FY Ending June 30, 2017		Req. FY Ending June 30, 2018	
EQUIPMENT BY ITEM	No. of Units	Total Cost	No. of Units	Total Cost	No. of Units	Total Cost
F. Other Equipment (63200100)						
Other Equipment Over \$5000	1	652,230	1	26,500	1	26,500
Scientific Equip Over \$5000	1	10,820	1	10,000	1	10,000
Data Proc Equip Over \$5000	1	37,856		30,000	1	30,000
Vehicles Over \$5000	1	21,376	1	20,000	1	20,000
Total		722,282		86,500		86,500
Grand Total						
(Enter on Line 1-D-2 of Form MBR-1)		722,282		86,500		86,500
Funding Summary:						
General Funds		574,314		14 70,298		70,298
State Support Special Funds		9,652		1,197		1,19
Federal Funds						
Other Special Funds		138,316		15,005		15,003

722,282

86,500

86,500

#### SCHEDULE D-3 PASSENGER/WORK VEHICLES

## Univ of Southern Mississippi - Gulf Coast Research Lab (443-00)

	Vehicle	Act. FY	Ending June 30, 2016	Est. FY	Ending June 30, 2017	Req. FY	Ending June 30, 2018
MINOR OBJECT OF EXPENDITURE	Inventory June 30, 2016	No. of Units	Total Cost	No. of Units	Total Cost	No. of Units	Total Cost
A. Passenger & Work Vehicles (63300100)							
8221 GCRL Vehicles	38						
Total (A)	38						
				· ·			
GRAND TOTAL				ļ			
(Enter on Line 1-D-3 of Form MBR-1)							
Funding Summary:							
General Funds							
State Support Special Funds							
Federal Funds							
Other Special Funds							
Total Funds							

## SCHEDULE D-4 WIRELESS COMMUNICATION DEVICES

## Univ of Southern Mississippi - Gulf Coast Research Lab (443-00)

	Device	Act. FY	Ending June 30, 2016	Est. FY	Ending June 30, 2017	Req. FY	Ending June 30, 2018
MINOR OBJECT OF EXPENDITURE	Inventory June 30, 2016	No. of Devices	Actual Cost	No. of Devices	Estimated Cost	No. of Devices	Requested Cost

Grand Total		
(Enter on Line 1-D-4 of Form MBR-1)		
Funding Summary:		
General Funds		
State Support Special Funds		
Federal Funds		
Other Special Funds		
Total Funds		

## SCHEDULE E SUBSIDIES, LOANS & GRANTS

## Univ of Southern Mississippi - Gulf Coast Research Lab (443-00)

MINOR OBJECT OF EXPENDITURE	(1)	(2)	(3)
	Actual Expenses	Estimated Expenses	Requested for
	FY Ending	FY Ending	FY Ending
	June 30, 2016	June 30, 2017	June 30, 2018

B. Grants to I.H.L. & Other Political Subdivisions (67020xxx, 676	650xxx-67670xxx)							
0130 MS-AL Sea Grant Consortium	298,900	277,737	277,737					
Total	298,900	277,737	277,737					
E. Other (67000xxx-67019xxx, 67021xxx-67199xxx, 67998xxx, 685	500xxx-68860xxx, 70045xxx-7008	0xxx, 80000xxx-80500xx	xx)					
0100 GCRL R&R 1,552,584								
Total	1,552,584							
Grand Total								
(Enter on Line 1-E of Form MBR-1)	1,851,484	277,737	277,737					
Funding Summary:								
General Funds	675,847	225,714	225,714					
State Support Special Funds	1,012,864	3,845	3,845					
Federal Funds								
Other Special Funds	162,773	48,178	48,178					
Total Funds	1,851,484	277,737	277,737					

# NARRATIVE 2018 BUDGET REQUEST

Univ of Southern Mississippi - Gulf Coast Research Lab (443-00)

Name of Agency

The Gulf Coast Research Laboratory (GCRL) is administered through the University of Southern Mississippi's College of Science and Technology (COST). Focused on advancing the knowledge and technology needed to understand and responsibly use and sustain Mississippi's marine and coastal resources, the GCRL is a robust and growing research, education, and outreach enterprise. The State appropriation is critical for leveraging more than \$8 million support annually from federal agencies and other sources. GCRL units and programs are located at two sites in Ocean Springs:

\* the original 50-acre site on Halstead Road

\* the Cedar Point site adjacent to the Gulf Islands National Seashore

The Halstead Road site is adjacent to the Mississippi Sound and is surrounded by bayous and salt marshes that provide a natural laboratory for researchers and students. The site's buildings house research and teaching laboratories, classrooms, and offices where researchers, technical and support personnel, and graduate and undergraduate students work. Three of GCRL's four core research and academic units are located at Halstead Road: the Center for Fisheries Research and Development, the Department of Coastal Sciences, and the Marine Education Center, which includes the GCRL Summer Field Program. The GCRL Museum and Ichthyological Research Collection has recently been incorporated into the Department. Key support units at Halstead Road include the Gunter Library, Business Office, Vessel Operations, External Relations, and iTech support.

The 224-acre Cedar Point site is still under development with 16 buildings completed and currently in use. The site houses the main GCRL Physical Plant support complex and the fourth of GCRL's primary research and academic units, the Thad Cochran Marine Aquaculture Center. This Center utilizes bio secure facilities for the expansion of marine aquaculture using recirculating systems developed by GCRL. Construction of the new multi-building Marine Education Center, which has been temporarily relocated at the Halstead Road site since Hurricane Katrina, is underway at Cedar Point with an anticipated completion for Fall 2017. The Katrina-damaged Toxicology Building is on schedule for completion in Spring 2017 at Cedar Point.

Point Cadet in Biloxi is also the docking and staging area for GCRL's 97-foot research vessel, the R/V Tommy Munro.

#### FY 2018 Needs Assessments

1. Research and academic growth at GCRL has resulted in increased laboratory operations and associated maintenance and safety management needs. Restoring funding to FY16 appropriation balances will provide needed resources to safely manage and maintain laboratories through training and additional staffing.

2. A recent review of physical plant staffing found GCRL to be "significantly understaffed and underfunded" relative to other academic institutions of its size according to Association of Physical Plant Administrators (APPA) guidelines and unable to prevent continuing deterioration of its physical plant. The construction of multiple new buildings at the GCRL Cedar Point site will also require additional physical plant support. The restoration of funds to FY16 appropriation balances will help to close this gap on funding needs for additional physical plant personnel.

#### Univ of Southern Mississippi - Gulf Coast Research Lab (443-00)

#### Name of Agency

Employee's Name	Destination	Purpose	Travel Cost	Funding Source
APEITOS, ANGELOS	PORT ANGELES, WA	Business Meeting	428	
				LF- GENERATING
APEITOS, ANGELOS	CAMBRIDGE, MD	Business Meeting	527	GENERAL/SE
				LF- GENERATING
APEITOS, ANGELOS	CAMBRIDGE, MD	Business Meeting	133	GENERAL/SE LF-
				GENERATING
APEITOS, ANGELOS	PORT ANGELES, WA	Business Meeting	382	GENERAL/SE LF-
				GENERATING
APEITOS, ANGELOS	CAMBRIDGE, MD	Business Meeting	605	GENERAL/SE LF-
				GENERATING
APEITOS, ANGELOS	PORT ANGELES, WA	Business Meeting	86	GENERAL/SE LF-
				GENERATING
APEITOS, ANGELOS	CAMBRIDGE, MD	Business Meeting	90	GENERAL/SE LF-
				GENERATING
APEITOS, ANGELOS	LAS VEGAS, NV	Conf/Semnr/Wkshp	541	GENERAL/SE LF-
				GENERATING
APEITOS, ANGELOS	LAS VEGAS, NV	Conf/Semnr/Wkshp	406	
				LF- GENERATING
APEITOS, ANGELOS	LAS VEGAS, NV	Conf/Semnr/Wkshp	124	
				LF- GENERATING
APEITOS, ANGELOS	LAS VEGAS, NV	Conf/Semnr/Wkshp	655	
				LF- GENERATING
BEAUGEZ,PAUL	NEW IBERIA, LA	Business Meeting	227	GENERAL/SE
				LF- GENERATING
BEAUGEZ, PAUL	NEW ORLEANS, LA	Vessell Meeting	20	
				LF- GENERATING
BEAUGEZ,PAUL	HOUSTON, TX	Vessel Meeting	82	GENERAL/SE
				LF- GENERATING
BEAUGEZ,PAUL	ST PETERSBURG, FL	Performance	116	GENERAL/SE
				LF- GENERATING
BEAUGEZ,PAUL	NEW IBERIA, LA	Business Meeting	41	
				LF- GENERATING
BEAUGEZ, PAUL	NEW IBERIA, LA	Business Meeting	201	GENERAL/SE LF-
				LF- GENERATING

#### Univ of Southern Mississippi - Gulf Coast Research Lab (443-00)

#### Name of Agency

Employee's Name	Destination	Purpose	Travel Cost	Funding Source
BEAUGEZ,PAUL	NEW IBERIA, LA	Business Meeting	199	
				LF- GENERATING
BLOCK,RICHARD	NEW IBERIA, LA	Business Meeting	41	
				GENERATING
BOSARGE, TIFFANY	TAMPA, FL	Performance	340	GENERAL/SE LF-
				GENERATING
CUMBAA,NATALIE	SALT LAKE CITY, UT	Conf/Semnr/Wkshp	374	GENERAL/SE LF-
				GENERATING
DORCIK, SUMMER	OCEAN SPRINGS, MS	CONFERENCE	34	GENERAL/SE LF-
				GENERATING
DORCIK, SUMMER	BATON ROUGE, LA	CONFERENCE	102	GENERAL/SE LF-
				GENERATING
FIRTH,MARGARET	MINNEAPOLIS, MN	Business Meeting	85	GENERAL/SE LF-
				GENERATING
FIRTH,MARGARET	MINNEAPOLIS, MN	Business Meeting	236	LF-
				GENERATING
FIRTH,MARGARET	CHATTANOOGA, TN	Business Meeting	1,271	GENERAL/SE LF-
			1.45	GENERATING
FIRTH,MARGARET	AUBURN, AL	Recruitment	167	LF-
				GENERATING
FIRTH,MARGARET	MINNEAPOLIS, MN	Business Meeting	47	GENERAL/SE LF- GENERATING
FIRTH,MARGARET	CONWAY,AR;CLARKSVILL	Business Meeting	591	GENERAL/SE
FIKTH, MAROARET	E,AR	Dusiness Meeting	591	GENERATING
FIRTH,MARGARET	MINNEAPOLIS, MN	Business Meeting	739	
		2 abilitoto 1120011g		LF-
		Duringer Masting	707	GENERATING
FIRTH,MARGARET	NASHVILLE, TN	Business Meeting	797	LF-
			25	GENERATING
FRANKS,JAMES	HOUSTON, TX	other	25	LF-
	HOUGTON TY		515	GENERATING
FRANKS,JAMES	HOUSTON, TX	Research and Teaching	515	LF-
				GENERATING
FRANKS,JAMES	HOUSTON, TX	Research and Teaching	151	LF-
				GENERATING

#### Univ of Southern Mississippi - Gulf Coast Research Lab (443-00)

#### Name of Agency

Employee's Name	Destination	Purpose	Travel Cost	Funding Source
FRANKS,JAMES	HOUSTON, TX	Research	444	GENERAL/SE LF-
				GENERATING
GRAHAM, DARCIE D	CRYSTAL RIVER, FL	Research and Teaching	485	GENERAL/SE LF-
				GENERATING
GRAHAM, DARCIE D	CRYSTAL RIVER, FL	Research and Teaching	378	GENERAL/SE LF-
				GENERATING
GRAHAM, DARCIE D	CHATTANOOGA, TN	Business Meeting	797	GENERAL/SE LF-
				GENERATING
GRAHAM,DARCIE D	FLORIDA	Research and Teaching	4,001	GENERAL/SE LF- GENERATING
GRAHAM,DARCIE D	MINNEAPOLIS,MN	Business Meeting	739	GENERAL/SE
	,			LF- GENERATING
GRAHAM, DARCIE D	CONWAY,CLARKVILLE,	Business Meeting	591	GENERAL/SE
	AR			LF- GENERATING
GRAHAM, DARCIE D	AUBURN, AL	Recruitment	167	GENERAL/SE LF-
				GENERATING
GRAHAM,DARCIE D	CHATTANOOGA, TN	Business Meeting	1,271	GENERAL/SE LF- GENERATING
GRAHAM,DARCIE D	MINNEAPOLIS, MN	Business Meeting	236	GENERAL/SE
		C C		LF-
GRAHAM,DARCIE D	MINNEAPOLIS,MN	Business Meeting	263	GENERATING GENERAL/SE
OR III III, DARCEL D		Business Meeting	205	LF-
		Dusiness Meeting	260	GENERATING
GRAHAM,DARCIE D	CONWAY,CLARKVILLE, AR	Business Meeting	269	GENERAL/SE LF-
				GENERATING
GRAHAM,DARCIE D	CLANTON, AL;CHATTANOOGA,TN	Business Meeting	368	GENERAL/SE LF-
	ML,CHIMI MILLOOOM, HV			GENERATING
GRAHAM, DARCIE D	AUBURN, AL	Recruitment	140	GENERAL/SE LF-
				GENERATING
GRAHAM, DARCIE D	CHATTANOOGA, TN	Business Meeting	350	GENERAL/SE LF-
				GENERATING
GRAHAM, DARCIE D	CHATTANOOGA, TN	Business Meeting	75	GENERAL/SE LF-
				GENERATING
GRAHAM, DARCIE D	CONWAY,CLARKVILLE, AR	Business Meeting	160	GENERAL/SE LF-
				GENERATING

#### Univ of Southern Mississippi - Gulf Coast Research Lab (443-00)

#### Name of Agency

Employee's Name	Destination	Purpose	Travel Cost	Funding Source
GRAHAM,DARCIE D	AUBURN, AL	Recruitment	79	
				LF- GENERATING
GRAHAM,DARCIE D	MINNEAPOLIS, MN	Business Meeting	113	GENERAL/SE
				LF- GENERATING
GRAHAM, DARCIE D	MINNEAPOLIS, MN	Business Meeting	36	GENERAL/SE LF-
				GENERATING
GRAHAM, DARCIE D	CHATTANOOGA, TN	Business Meeting	38	GENERAL/SE LF-
				GENERATING
GRAHAM, DARCIE D	CRYSTAL RIVER, FL	Observation	6	GENERAL/SE LF-
				GENERATING
GRIFFITT,ROBERT JOE	SALT LAKE CITY, UT	Conf/Semnr/Wkshp	1,000	GENERAL/SE LF-
				GENERATING
HENDON, JOSEPH R	WASHINGTON, DC	Business Meeting	1,074	GENERAL/SE LF-
				GENERATING
HENDON, JOSEPH R	SAN ANTONIO, TX	Conf/Semnr/Wkshp	462	GENERAL/SE LF-
				GENERATING
HENDON,JOSEPH R	PORT ARANSAS, TX	Business Meeting	304	GENERAL/SE LF- GENERATING
HENDON, JOSEPH R	FORT PIERCE, FL	Conf/Semnr/Wkshp	29	
		•		LF- GENERATING
HENDON, JOSEPH R	WASHINGTON, DC	Business Meeting	27	
		Dusiliess Weeting	21	LF-
HENDON, JOSEPH R	PORT ARANSAS, TX	Dusiness Mestine	27	GENERATING
HENDON,JOSEPH K	PORT ARANSAS, TA	Business Meeting	27	LF-
				GENERATING
HENDON, JOSEPH R	FORT PIERCE, FL	Conf/Semnr/Wkshp	112	GENERAL/SE LF-
				GENERATING
HENDON, JOSEPH R	PORT ARANSAS, TX	Business Meeting	113	GENERAL/SE LF-
				GENERATING
HENDON, JOSEPH R	FORT PIERCE, FL	Conf/Semnr/Wkshp	567	
				LF- GENERATING
HENDON, JOSEPH R	WASHINGTON, DC	Business Meeting	133	GENERAL/SE LF-
				GENERATING
HENDON, JOSEPH R	WASHINGTON, DC	Business Meeting	495	GENERAL/SE LF-
				GENERATING

#### Univ of Southern Mississippi - Gulf Coast Research Lab (443-00)

#### Name of Agency

Employee's Name	Destination	Purpose	Travel Cost	Funding Source
HENDON, JOSEPH R	WASHINGTON, DC	Business Meeting	27	GENERAL/SE LF-
				GENERATING
HENDON, JOSEPH R	NEW ORLEANS, LA	Business Meeting	109	GENERAL/SE LF-
				GENERATING
HENDON, JOSEPH R	WASHINGTON, DC	Business Meeting	1,180	GENERAL/SE LF-
				GENERATING
HENDON, JOSEPH R	PORT ANGELES, WA	Business Meeting	42	GENERAL/SE LF-
				GENERATING
HENDON, JOSEPH R	PORT ANGELES, WA	Business Meeting	376	GENERAL/SE LF-
				GENERATING
HENDON, JOSEPH R	WASHINGTON, DC	Business Meeting	93	GENERAL/SE LF-
				GENERATING
HENDON, JOSEPH R	PORT ANGELES, WA	Business Meeting	428	GENERAL/SE
				LF- GENERATING
HENDON, JOSEPH R	PORT ANGELES, WA	Business Meeting	27	GENERAL/SE LF-
				GENERATING
HENDON, JOSEPH R	PORT ARANSAS, TX	Business Meeting	86	GENERAL/SE LF-
				GENERATING
HENDON, JOSEPH R	FORT PIERCE, FL	Conf/Semnr/Wkshp	40	GENERAL/SE LF-
				GENERATING
HENDON, JOSEPH R	SAN ANTONIO, TX	Conf/Semnr/Wkshp	29	GENERAL/SE LF-
				GENERATING
HENDON, JOSEPH R	FORT PIERCE, FL	Conf/Semnr/Wkshp	36	GENERAL/SE LF-
				GENERATING
HENDON, JOSEPH R	PORT ARANSAS, TX	Conf/Semnr/Wkshp	626	GENERAL/SE LF-
				GENERATING
HENDON, JOSEPH R	FORT PIERCE, FL	Conf/Semnr/Wkshp	288	GENERAL/SE LF-
				GENERATING
HENDON, JOSEPH R	WASHINGTON, DC	Business Meeting	449	GENERAL/SE
				LF- GENERATING
HERNANDEZ, FRANK	WOODS HOLE, MA	WORKSHOP	580	GENERAL/SE LF-
				GENERATING
HERNANDEZ,FRANK J	ESTES PARK, CO	Conf/Semnr/Wkshp	24	GENERAL/SE LF-
				GENERATING

#### Univ of Southern Mississippi - Gulf Coast Research Lab (443-00)

#### Name of Agency

Employee's Name	Destination	Purpose	Travel Cost	Funding Source
HERNANDEZ,FRANK J	ESTES PARK, CO	Conf/Semnr/Wkshp	576	GENERAL/SE LF-
				GENERATING
MAGNOLIA TRAVEL AGENCY	GULFPORT, MS	Research and Teaching	1,030	GENERAL/SE LF-
				GENERATING
MAGNOLIA TRAVEL AGENCY	MIAMI, FL	Observation	888	GENERAL/SE LF-
				GENERATING
MOELLER, PAMELA	NEW ORLEANS, LA	Conf/Semnr/Wkshp	202	GENERAL/SE LF-
			20	GENERATING
MOELLER, PAMELA	NEW ORLEANS, LA	Business Meeting	20	GENERAL/SE LF- GENERATING
	NEW ODI FANG I A	Conf/Somer/Wilsohn	44	
MOELLER, PAMELA	NEW ORLEANS, LA	Conf/Semnr/Wkshp	44	GENERAL/SE LF- GENERATING
NEW,BRANDY	BATON ROUGE, LA	Conf/Semnr/Wkshp	108	GENERAL/SE
	BATON ROUGE, EA	Com/Johnin/ Wkshp	100	LF-
				GENERATING
OVERSTREET, DANIEL	NEW IBERIA, LA	Business Meeting	41	GENERAL/SE LF-
				GENERATING
SHAW, JOYCE M	SOLOMONS, MD	Conf/Semnr/Wkshp	581	GENERAL/SE LF-
				GENERATING
SHAW, JOYCE M	SOLOMONS, MD	Conf/Semnr/Wkshp	279	GENERAL/SE LF-
				GENERATING
SHAW, JOYCE M	SOLOMONS, MD	Conf/Semnr/Wkshp	6	LF-
				GENERATING
SKRMETTA,JAMES	NEW ORLEANS, LA	Conf/Semnr/Wkshp	40	GENERAL/SE LF-
				GENERATING
SKRMETTA, JAMES	NEW ORLEANS, LA	Conf/Semnr/Wkshp	200	GENERAL/SE LF-
				GENERATING
WELDON, BENJAMIN	CHATTANOOGA, TN	Recruitment	136	GENERAL/SE LF-
				GENERATING
WENTWORTH, JOHN	NEW IBERIA, LA	Vessel Inspection	41	GENERAL/SE LF-
				GENERATING
WHITE, JOSHUA	NEW IBERIA, LA	Business Meeting	41	GENERAL/SE LF-
				GENERATING
WILLIAMS, RONNIE	NEW IBERIA, LA	Business Meeting	41	GENERAL/SE LF-
				GENERATING

Univ of Southern Mississippi - Gulf Coast Research Lab (443-00)

Name of Agency

Note: All expenditures recorded on this form must be totaled and said total must agree with the out-of-state travel amount indicated for FY 2016 on Form Mbr-1, line 1.A.2.b.

Employee's Name	Destination	Purpose	<b>Travel Cost</b>	Funding Source
-----------------	-------------	---------	--------------------	----------------

Total Out of State Cost

\$ 34,441

TYPE OF FEE AND NAME OF VENDOR	Retired w/ PERS	(1) Actual Expenses FY Ending June 30, 2016	(2) Estimated Expenses FY Ending June 30, 2017	(3) Requested Expenses FY Ending June 30, 2018	Fund Source
5770 Laboratory and Testing Fees					
MEDICAL ANALYSIS LLC/DOT PRE-EMPLOYMENT DRUG					
Comp. Rate: 120 per charge	no	120	100	100	na
MEDICAL ANALYSIS LLC/DOT PRE-EMPLOYMENT DRUG	110	120	100	100	
Comp. Rate: 215 per charge	no	215	300	300	na
MEDICAL ANALYSIS LLC/DOT RANDOM DRUG TESTING					
Comp. Rate: 144 per charge	no	144	150	150	na
MEDICAL ANALYSIS LLC/DOT RANDOM DRUG TESTING					
Comp. Rate: 96 per charge	no	96	100	100	na
MEDICAL ANALYSIS LLC/DOT URINE ANALYSIS	110	20	100	100	
Comp. Rate: 40 per charge	no	40	40	40	na
MEDICAL ANALYSIS LLC/DOT URINE ANALYSIS FOR NEW		10		10	
Comp. Rate: 80 per charge	no	80	80	80	na
Total 5770 Laboratory and Testing Fees		695	770	770	
v o					
5780 Consultant Expense Reimburse					
Aqua Green/Consultant Contract Agreement					
Comp. Rate: 165344 per month	no	1,653,400	1,250,000	1,250,000	na
GULF HILLS HOTEL & CONFERENCE CENTER/LODGING					
Comp. Rate: 800 per charge	no	800	800	800	na
GULF HILLS HOTEL & CONFERENCE CENTER/LODGING					
Comp. Rate: 640 per charge	no	640	750	750	na
GULF HILLS HOTEL & CONFERENCE					
Comp. Rate: 80 per charge	no	80	100	100	na
KENNETH PIERRO LLC/CONSULTING SERVICES FOR BOAT					
Comp. Rate: 2295 per charge	no	2,295	2,500	2,500	na
KENNETH PIERRO LLC/CONSULTING SERVICES FOR BOAT					
Comp. Rate: 2295 per charge	no	2,295	2,500	2,500	na
PRO TRAVEL INC/FLIGHT FOR SIRENIAN BIOLOGY PR					
Comp. Rate: 781 per charge	no	781	800	800	na
Total 5780 Consultant Expense Reimburse	•	1,660,291	1,257,450	1,257,450	
5700 Other Desfancional Free And Sec					
5790 Other Professional Fees And Sv					
Aqua Green/Contracted Consultant		165 244	150,000	150,000	
<i>Comp. Rate: 165,344 per charge</i> Chris Snyder/Reimbursement		165,344	150,000	150,000	na
Comp. Rate: 23 per reimbursement		70	100	100	na
Diana Reid/Reimbursement		70	100	100	na
Comp. Rate: 20 per reimbursement		40	50	50	na
DORCIK,SUMMER/REIMBURSEMENT		40	50	50	114
Comp. Rate: 100 per reimbursement		100	100	100	na
Egan Rowe/Reimbursement					
Comp. Rate: 1725 per charge		6,901	20,000	20,000	na
- * *		, · · ·	,	,	

TYPE OF FEE AND NAME OF VENDOR	Retired w/ PERS	(1) Actual Expenses FY Ending June 30, 2016	(2) Estimated Expenses FY Ending June 30, 2017	(3) Requested Expenses FY Ending June 30, 2018	Fund Source
Comp. Rate: 312 per charge		1,874	1,900	1,900	na
KENNETH PIERRO LLC/Vessel Consultant					
Comp. Rate: 1501 per charge		1,501	1,500	1,500	na
KENNETH PIERRO LLC/Vessel Consultant					
Comp. Rate: 1501 per charge		1,501	1,500	1,500	na
Mary A Dykes/Reimbursement					
Comp. Rate: 290 per reimbursement		2,895	3,000	3,000	na
MICRO METHODS INC/WATER QUALITY ANALYSIS (3D					
Comp. Rate: 1092 per charge		1,092	1,100	1,100	na
MISSISSIPPI GULF COAST CHAMBER/TABLE SPONSOR FOR					
Comp. Rate: 500 per charge		500	500	500	na
MS GULF COAST COMMUNITY COLLEGE/FLATWATER					
Comp. Rate: 475 per charge		475	500	500	na
MS STATE DEPARTMENT OF HEALTH/EDUCATIONAL					
Comp. Rate: 900 per charge		900	900	900	na
MS STATE DEPARTMENT OF HEALTH/EDUCATIONAL X					
Comp. Rate: 75 per charge		75	100	100	na
OCEAN SPRINGS CHAMBER OF COMMERCE/GOLD LEVEL			100	100	
Comp. Rate: 2500 per charge		2,500	2,500	2,500	na
OVERSTREET,DANIEL/Reimbursement		2,500	2,300	2,500	inu
Comp. Rate: 128 per reimbursement		128	100	100	na
Pamela Moeller/Reimbursement		120	100	100	
Comp. Rate: 120 per reimbursement		120	150	150	na
Richard W Block/Reimbursement		120	150	150	na
Comp. Rate: 56 per reimbursement		223	250	250	na
ROWE,EGAN ALEXANDER/Aquaculture Consultant		223	250	230	na
Comp. Rate: 55998 per charge		55,998	60,000	60,000	na
Samuel Clardy/Reimbursement		55,776	00,000	00,000	na
Comp. Rate: 22 per reimbursement		44	50	50	na
SFP Darcie Graham/Recruitment and Reimbursement		44	50	50	na
<i>Comp. Rate: 795 per charge</i>		2 906	3,000	3,000	
SKELTON,TARA M/Programmer Consultant		2,896	5,000	5,000	na
		720	700	700	
Comp. Rate: 720 per charge		720	700	700	na
SKELTON, TARA M/Programmer Consultant		120	400	100	
Comp. Rate: 420 per charge		420	400	400	na
TMA Gold Annual Support CY16/Contractual Support		2.042	2 000	2 000	
Comp. Rate: 2843 per charge		2,843	3,000	3,000	na
TMA Training Costs/Training		1.000	2 100	2 100	
Comp. Rate: 1888 per charge		1,888	2,100	2,100	na
UNITED STATES COAST GUARD/USER FEE FOR MISS					
Comp. Rate: 300 per charge		300	300	300	na
Fotal 5790 Other Professional Fees And Sv		251,348	253,800	253,800	
793 Technology Prof Fees & Svcs					
iTech/Phone Wiring					

TYPE OF FEE AND NAME OF VENDOR	Retired w/ PERS	(1) Actual Expenses FY Ending June 30, 2016	(2) Estimated Expenses FY Ending June 30, 2017	(3) Requested Expenses FY Ending June 30, 2018	Fund Source
iTech/Wireless Upgrade Cedar Point					
Comp. Rate: 1308 per charge	no	1,308	1,500	1,500	na
iTech/Wireless Upgrade Cottage					
Comp. Rate: 2000 per charge	no	2,000	2,000	2,000	na
iTech/Wireless Upgrade Dining Hall					
Comp. Rate: 13641 per charge	no	13,641	15,000	15,000	na
iTech/Wireless Upgrade Halstead					
Comp. Rate: 500 per charge	no	500	500	500	na
Total 5793 Technology Prof Fees & Svcs		18,313	20,000	20,000	
5795 Police Department Special Duty					
/Police Department Special Duty					
Comp. Rate: 13446 per month	no	147,906			na
Total 5795 Police Department Special Duty		147,906			
5750 Instructional Services					
Richard Block/Reimbursement					
Comp. Rate: per charge	no	184	200	200	na
Total 5750 Instructional Services	•	184	200	200	
5994 Bank/Merchant Fees					
Fees and Adjustments/Banking Services					
Comp. Rate: per charge	no	482	500	500	na
Total 5994 Bank/Merchant Fees		482	500	500	
GRAND TOTAL		2,079,219	1,532,720	1,532,720	

#### VEHICLE PURCHASE DETAILS

Univ of Southern Mississippi - Gulf Coast Research Lab (443-00)

Name of Agency

Year Model

Person(s) Assigned To

Vehicle Purpose/Use

Replacement Or New? FY2018 Req. Cost

TOTAL VEHICLE REQUEST

# VEHICLE INVENTORY AS OF JUNE 30, 2016

## Univ of Southern Mississippi - Gulf Coast Research Lab (443-00)

Vehicle	Vehicle Description	Model	Model	Person(s) Assigned To	Purpose/Use	Tag Number	Mileage on	Average Miles	Replacemen	nt Proposed
Туре	Venicie Description	Year	Model	Terson(s) Assigned To	Turpose/Use	Tag Number	6-30-2016	per Year	FY2017	FY2018
Р	Pick-Up	2001	F350	Boats Ops Beaugez	Boats Ops Beaugez	G-17459	132,219	11,018		
W	Sedan	2007	CROWN VICTORIAN	University Police	University Police	G-42106	122,712	12,271		
Р	Pick-Up	2000	1WL69	SEA GRANT SWANN	SEA GRANT SWANN	G-13294	214,946	17,912		
Р	SUV	2008	UPLANDER	SEA GRANT SWANN	SEA GRANT SWANN	G-47748	65,142	5,429		
Р	SUV	2012	ESCAPE	SEA GRANT SWANN	SEA GRANT SWANN	G-57736	87,387	7,282		
Р	15-Passenger Van	2007	E45	MEC	MEC	G-41720	34,354	2,863		
Р	Pick-Up	2007	F150	MEC	MEC	G-39275	73,933	6,161		
Р	Pick-Up	2006	PICKUP	MICROBIOLOGY	MICROBIOLOGY	G-34941	137,176	11,431		
Р	Pick-Up	2015	Silverado	MICROBIOLOGY	MICROBIOLOGY	G_68445	12,581	1,048		
Р	Pick-Up	2004	SQ1	MOTOR POOL	MOTOR POOL	G-29817	71,326	5,944		
Р	15-Passenger Van	2006	E350	MOTOR POOL	MOTOR POOL	G-35104	65,765	5,979		
Р	15-Passenger Van	2006	VAN	MOTOR POOL	MOTOR POOL	G-34939	139,391	12,672		
Р	Pick-Up	2006	PICKUP	MOTOR POOL	MOTOR POOL	G-34944	84,787	7,708		
Р	Pick-Up	2006	PICKUP	MOTOR POOL	MOTOR POOL	G-34942	52,343	4,758		
Р	Pick-Up	2006	PICKUP	MOTOR POOL	MOTOR POOL	G-34945	72,871	6,073		
Р	15-Passenger Van	1998	E35	MOTOR POOL	MOTOR POOL	G-05342	163,134	8,586		
Р	PASSENGER VAN	2013	ECONOLINE	MOTOR POOL	MOTOR POOL	G-64173	19,619	1,635		
Р	Pick-Up	2014	Ram Truck	MOTOR POOL	MOTOR POOL	G-67723	10,056	838		
W	Pick-Up	1998	PICK UP	PHY PLANT	PHY PLANT	G-05316	73,851	6,154		
W	15-Passenger Van	2006	F350	PHY PLANT	PHY PLANT	G-34948	46,793	4,254		
W	Pick-Up	2006	PICKUP	PHY PLANT	PHY PLANT	G-34940	48,386	4,399		
W	Pick-Up	2006	PICKUP	PHY PLANT	PHY PLANT	G-35105	56,292	5,117		
W	Pick-Up	2006	15V	PHY PLANT	PHY PLANT	G-34947	61,202	5,564		
W	Pick-Up	2006	PICKUP	PHY PLANT	PHY PLANT	G-34946	42,855	3,896		
W	Miscellaneous Truck	1991	Bucket Truck	PHY PLANT	PHY PLANT	G-48276	72,930	2,805		
Р	Pick-Up	1995	3500	PARASITOLOGY	PARASITOLOGY	S-15591	101,000	8,417		
Р	SUV	2003	LIBERTY	FISHERIES	FISHERIES	G-25648	59,738	4,978		

# VEHICLE INVENTORY AS OF JUNE 30, 2016

Univ of Southern Mississippi - Gulf Coast Research Lab (443-00)

Vehicle	Vehicle Description	Model	Model	Person(s) Assigned To	Dum ogo/Uoo	Teg Number	Mileage on	Average Miles	Replacemen	nt Proposed
Туре	Venicle Description	Year	r Model Person(s) Assigned To Purpose/Use Tag Number		Tag Number	6-30-2016	per Year	FY2017	FY2018	
Р	Pick-Up	1996	F250	FISHERIES	FISHERIES	S-16281	74,664	6,222		
Р	Pick-Up	2005	NC1	FISHERIES	FISHERIES	G-33064	21,000	1,750		
Р	Pick-Up	2006	PICKUP	FISHERIES	FISHERIES	G-34943	44,926	3,744		
Р	Pick-Up	1998	SIERRA	FISHERIES	FISHERIES	G-06985	98,900	5,205		
Р	Pick-Up	2007	PICKUP	FISHERIES	FISHERIES	G-38590	59,697	4,975		
Р	Pick-Up	2008	SRW	FISHERIES	FISHERIES	G-44904	38,128	3,177		
Р	15-Passenger Van	2000	Ram Van	FISHERIES	FISHERIES	G-49651	153,274	12,773		
Р	Miscellaneous Truck	2011	TITAN	FISHERIES	FISHERIES	G-56394	37,176	3,098		
Р	Miscellaneous Truck	2011	SRW SUPER DUTY	FISHERIES	FISHERIES	G-56167	20,297	1,691		
Р	Pick-Up	2015	F150	FISHERIES	FISHERIES	G-68814	7,050	588		
Р	Van	2016	Caravan	MOTOR POOL	MOTOR POOL	G-71574	6,703	6,703		

# VEHICLE POOL MEMBER LIST 2018 BUDGET REQUEST

Univ of Southern Mississippi - Gulf Coast Research Lab (443-00)

Name of Agency

N/A

## PRIORITY OF DECISION UNITS FISCAL YEAR 2018

Name o	of Agency			
	Program	Decision Unit	Object	Amount
Priority #	1			
	Program # 1: In	nstruction		
		Recover FY16 Appropriations		
			Salaries	67,862
			Totals	67,862
			General Funds	67,862
	Program # 2: R	Research		
		Recover FY16 Appropriations		
			Salaries	116,283
			Totals	116,283
			General Funds	116,283
	Program # 3: P	Public Service		
		Recover FY16 Appropriations		
			Salaries	8,143
			Totals	8,143
			General Funds	8,143
	Program # 4: In	nstitutional Support		
		Recover FY16 Appropriations		
			Salaries	62,433
			Totals	62,433
			General Funds	62,433
	Program # 5: C	Deration & Maintenance		
		Recover FY16 Appropriations		
			Salaries	54,290
			OTE	(3,000,000)
			Totals	(2,945,710)
			General Funds	54,290
			State Support Special Funds	(3,000,000)

## CAPITAL LEASES

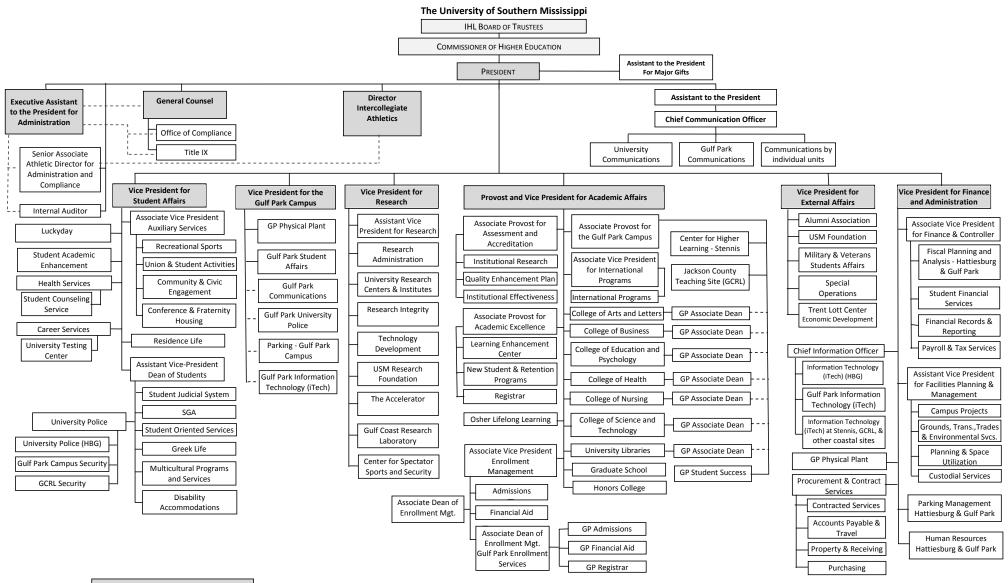
Univ of Southern Mississippi - Gulf Coast Research Lab (443-00)

						Amount of Each Payment		Total of Payments To Be Made						
	Original	Original No. of	No. of Months	Last		A	Actual FY 201	6	Est	timated FY 20	17	Re	quested FY 20	18
VENDOR/ ITEM LEASED	Date of Lease	Months of Lease	Remaining on 6-30-16	Payment Date	Interest Rate	Principal	Interest	Total	Principal	Interest	Total	Principal	Interest	Total

# Summary of 3% General Fund Program Reduction to FY 2017 Appropriated Funding by Major Object

Univ of Southern Mississippi - Gulf Coast Research Lab (443-00)

Major Object	FY2017 General Fund Reduction	EFFECT ON FY2017 STATE SUPPORT SPECIAL FUNDS	EFFECT ON FY2017 FEDERAL FUNDS	EFFECT ON FY2017 OTHER SPECIAL FUNDS	TOTAL 3% REDUCTIONS
SALARIES, WAGES, FRINGE					
TRAVEL					
CONTRACTUAL					
COMMODITIES					
OTHER THAN EQUIPMENT	(251,497)				(251,497)
EQUIPMENT					
VEHICLES					
WIRELESS COMM. DEVS.					
SUBSIDIES, LOANS, ETC					
TOTALS	(251,497)				(251,497)



Updated 9/17/2015: IR Shaded boxes indicate Executive Cabinet.

#### BOARD OF TRUSTEES OF STATE INSTITUTIONS OF HIGHER LEARNING STATE OF MISSISSIPPI

#### Schedule A Salaries and Wages

Agency: USM/Gulf Coast Research Laboratory - 443-00

	Actual E	xpenses	Estimated	Expenses	Requir	red for
	FY Er	nding	FY Er	nding	FY E	nding
	June 30	), 2016	June 30	), 2017	June 30	0, 2018
CURRENT POSITIONS:	FTE	Dollars	FTE	Dollars	FTE	Dollars
1100 - Exec, Admin & Managerial 1200 - Faculty	0.10	9,167	3.00	313,172	3.00	313,172
9 month	16.15	1,112,555	16.75	1,407,803	16.75	1,407,803
12 month	0.50	47,343	1.00	59,906	1.00	59,906
Other	0.25	<u>23,671</u>	0.25	29,954	<u>0.25</u>	29,954
Total Faculty	16.90	1,183,569	18.00	1,497,663	18.00	1,497,663
1300 - Professional Non-faculty	20.00	1,035,272	19.00	990,873	19.00	990,873
1400 - Clerical and Secretarial	8.00	220,918	9.00	284,981	9.00	284,981
1500 - Technical & Paraprofessional	4.00	134,423	5.00	183,471	5.00	183,471
1600 - Skilled Crafts	6.00	189,764	5.00	265,434	5.00	265,434
1700 - Services/Maintenance	4.00	100,441	13.00	163,711	13.00	163,711
1800 - Students	2.00	<u>49,350</u>	9.00	207,857	<u>9.00</u>	207,857
TOTAL	61.00	2,922,904	81.00	3,907,162	81.00	3,907,162

NEW POSITIONS REQUIRED FOR FY 2018

1100 - Exec, Admin & Managerial
1200 - Faculty
9 month
12 month
Other
1300 - Professional Non-faculty
1400 - Clerical and Secretarial
1500 - Technical & Paraprofessional
1600 - Skilled Crafts

- 1600 Skilled Crafts
- 1700 Services/Maintenance

1800 - Students


TOTAL

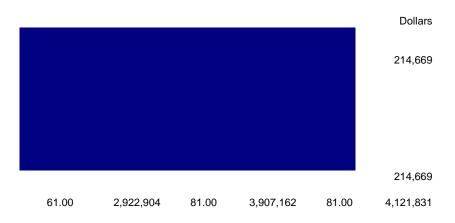
PROMOTIONS, REALIGNMENTS, RECLASSIFICATIONS FOR FY 2018

RECLASSIFICATIONS FOR FY 2018
1100 - Exec, Admin & Managerial
1200 - Faculty
9 month
12 month
Other
1300 - Professional Non-faculty
1400 - Clerical and Secretarial
1500 - Technical & Paraprofessional
1600 - Skilled Crafts
1700 - Services/Maintenance
1800 - Students
TOTAL

GRAND TOTAL Salaries and Wages







## BOARD OF TRUSTEES OF STATE INSTITUTIONS OF HIGHER LEARNING STATE OF MISSISSIPPI

Schedule A-1 Fringe Benefits

Agency: USM/Gulf Coast Research Laboratory - 443-00

	Actual Expenses FY Ending 30-Jun-16	Estimated Expenses FY Ending 30-Jun-17	Continuation Required for FY Ending 30-Jun-18
CURRENT POSITIONS:			
<ul> <li>3910 - Employees' Retirement Matching</li> <li>3920 - FICA Matching</li> <li>3930 - Workers' Compensation</li> <li>3940 - Health Insurance Contribution</li> <li>3950 - Group Life Insurance</li> <li>3960 - Civil Service (Agriculture Units)</li> <li>3970 - Unemployment Tax</li> <li>3980 - Remission of Fees</li> <li>TOTAL Fringe Benefits for Continuing Employees</li> </ul>	437,032 213,205 39,528 198,168 1,300 3,244 5,962 <u>23,071</u> 921,510	583,197 284,511 52,748 264,445 1,735 4,329 7,956 <u>30,787</u> 1,229,708	583,197 284,511 52,748 264,445 1,735 4,329 7,956 <u>30,787</u> 1,229,708
ESTIMATED FRINGE BENEFITS REQUIRED FOR NEW POSITIONS FOR FY 2018			
<ul> <li>3910 - Employees' Retirement Matching</li> <li>3920 - FICA Matching</li> <li>3930 - Workers' Compensation</li> <li>3940 - Health Insurance Contribution</li> <li>3950 - Group Life Insurance</li> <li>3960 - Civil Service (Agriculture Units)</li> <li>3970 - Unemployment Tax</li> <li>3980 - Remission of Fees</li> <li>TOTAL Fringe Benefits for New Positions</li> <li>FRINGE BENEFITS FOR PROMOTIONS, REALIGNMENTS, RECLASSIFICATIONS</li> </ul>			
FOR FY 2018			
<ul> <li>3910 - Employees' Retirement Matching</li> <li>3920 - FICA Matching</li> <li>3930 - Workers' Compensation</li> <li>3940 - Health Insurance Contribution</li> <li>3950 - Group Life Insurance</li> <li>3960 - Civil Service (Agriculture Units)</li> <li>3970 - Unemployment Tax</li> </ul>			48,690 23,648 6,183 15,137 383 301
3980 - Remission of Fees TOTAL Fringe Benefits for Promotions, etc.			0 94,342
GRAND TOTAL Fringe Benefits	921,510	1,229,708	1,324,050
SUBTOTAL SALARIES, WAGES & FRINGE BENEFITS LESS VACANCY RATE TOTAL SALARIES, WAGES & FRINGE BENEFITS	3,844,414 <u>0</u> 3,844,414	5,136,870 <u>-102,737</u> 5,034,133	5,445,881 <u>-102,737</u> 5,343,144

#### Agency Revenue Source Report - FY16 Data As Required by HB 831, 2015 Legislative Session And SB 2387, 2016 Legislative Session

Agency Name	University of Southern Mississippi, Gulf Coast Research Laboratory
Budget Year	2016
State Support Sources	Amount Received
General Funds	8,505,168
State Support Special Funds	Amount Received
Education Enhancement Funds	141,501
Health Care Expendable Funds	
Tobacco Control Funds	
Capital Expense Funds	1,000,000
Budget Contingency Funds	
Working Cash Stabilization Reserve Funds	
Special Funds	Amount Received
Sample Special Fund #1	
Sample Special Fund #2	
Add Rows for Additional Special Funds	
List all Federal Funds as its most specific lev	vel, such as an office or division, not the federal department.
Federal Funds	Amount Received Action or results promised in order to receive funds
Sample Federal Fund #1	Fund Summaries should be available October 1, 2016.
Sample Federal Fund #2	
Description of any Maintenance of Effort a	greements entered into with any
federal agency or subdivision thereof	

Add Rows for Additional Special Funds

Revenue from Tax, Fine or Fee Assessed Sample Tax, Fine, Fee #1 Amount Assessed N/A Copy Entire Section to Add New Item Fund Summaries should be available October 1, 2016. Amount Collected Board Policy # 702.03 , Approval of Tuition, Fees, and other student charges Authority to Collect N/A Method of Determining Assessment Board Policy # 702.03, Approval of Tuition, Fees, and other student charges Method of Collection Amt. & Purpose for which Expended Amount Purpose Fund Summaries should be available October 1, 2016.

Amount Transferred to General Fund Authority for Transfer to General Fund Amount Transferred to Another Entity Authority for Transfer to Other Entity Name of Other Entity Fiscal Year-Ending Balance