BUDGET REQUEST FOR FISCAL YEAR ENDING JUNE 30, 2018 REVISED: 8/10/2016 10:55:09 AM

273-0)()
-------	-----

Univ of Southern Mississippi-Stennis Ctr for Higher Lear Buildin AGENCY ADDRJ	ESS			Dr. Rodney Bennett CHIEF EXECUTIVE OF	FICER
	Actual Expenses June 30,2016	Estimated Expenses June 30,2017	Requested For June 30,2018	Requested Over/(Un	der) Estimated
I. A. PERSONAL SERVICES	Julie 30,2010	Julie 30,2017	Julie 30,2018	AMOUNT	PERCENT
1. Salaries, Wages & Fringe Benefits (Base)	187,741	229,370	229,370		
a. Additional Compensation					
b. Proposed Vacancy Rate (Dollar Amount)					
c. Per Diem					
Total Salaries, Wages & Fringe Benefits	187,741	229,370	229,370		
2. Travel a. Travel & Subsistence (In-State)		500	1,500	1,000	200.009
b. Travel & Subsistence (Dit-Of-State)		500	1,500	1,000	200.007
c. Travel & Subsistence (Out-Of-State)					
Total Travel		500	1,500	1,000	200.00%
B. CONTRACTUAL SERVICE S (Schedule B)					
a. Tuition, Rewards & Awards					
b. Communications, Transportation & Utilities	454	350	350		
c. Public Information d. Rents	133,126	76,028	76,028		
e. Repairs & Service	155,120	70,020	70,020		
f. Fees, Professional & Other Services	6,551	6,551	6,551		
g. Other Contractual Services	1,855	1,000	8,004	7,004	700.409
h. Data Processing	1,938	1,500	1,500		
i. Other		949	949		
Total Contractual Services	143,924	86,378	93,382	7,004	8.11%
C. COMMODITIES (Schedule C)					
a. Maintenance & Construction Materials & Supplies	120	120	120		
b. Printing & Office Supplies & Materials c. Equipment, Repair Parts, Supplies & Accessories	2,351	2,351	2,351		
d. Professional & Scientific Supplies & Materials	1,100	1,100	1,100		
e. Other Supplies & Materials	4,042	3,487	5,487	2,000	57.36%
Total Commodities	7,613	7,058	9,058	2,000	28.34%
D. CAPITAL OUTLAY					
1. Total Other Than Equipment (Schedule D-1) 2. Equipment (Schedule D-2) b. Road Machinery, Farm & Other Working Equipment					
c. Office Machines, Furniture, Fixtures & Equipment					
d. IS Equipment (Data Processing & Telecommunications)					
e. Equipment - Lease Purchase					
f. Other Equipment		10,000	13,000	3,000	30.009
Total Equipment (Schedule D-2)		10,000	13,000	3,000	30.00%
3. Vehicles (Schedule D-3)					
4. Wireless Comm. Devices (Schedule D-4)					
E. SUBSIDIES, LOANS & GRANTS (Schedule E)	(422)			12.004	• • • •
TOTAL EXPENDITURES	338,856	333,306	346,310	13,004	3.90%
II. BUDGET TO BE FUNDED AS FOLLOWS: Cash Balance-Unencumbered					
General Fund Appropriation (Enter General Fund Lapse Below)	338,856	333,306	346,310	13,004	3.909
State Support Special Funds	,	,	,	,	
Federal Funds Other Special Funds (Specify)					
Loon Estimated Cook Available Next Elevel Devied					
Less: Estimated Cash Available Next Fiscal Period TOTAL FUNDS (equals Total Expenditures above)	338,856	333,306	346,310	13,004	3.90%
GENERAL FUND LAPSE	7,454	333,300	540,510	15,004	5.207
III: PERSONNEL DATA	7,454				
Number of Positions Authorized in Appropriation Bill a.) Perm Full	3	3	3		
b.) Perm Part					
c.) T-L Full					
d.) T-L Part					
Average Annual Vacancy Rate (Percentage) a.) Perm Full b.) Perm Part					
c.) T-L Full					
d.) T-L Part					

State of Mississippi

REQUEST BY FUNDING SOURCE

Page 1

Form MBR-1-01 (2015)

Specify Funding Sources As Shown Below	FY 2016 Actual Amount	% of Line Item	% of Total Budget	FY 2017 Estimated Amount	% of Line Item	% of Total Budget	FY 2018 Requested Amount	% of Line Item	% of Total Budge
1. General	187,741	100.00		229,370	100.00		229,370	100.00	
State Support Special (Specify) 2. Budget Contingency Fund			-			-			-
3. Education Enhancement Fund			-			-			-
4. Health Care Expendable Fund						-			-
5. Tobacco Control Fund			-			-			1
6. Capital Expense Fund			-			-			-
7. Working Cash Stabilization Reserve Fund									-
8 E 1 1			-			-			-
8. Federal Other Special (Specify) 9.			-			-			
10.			-						1
11.									1
12.									1
Total Salaries	187,741		55.40%	229,370		68.82%	229,370		66.2
	107,741		22140 /0	,		00.0270	,		00.2
1. General State Support Special (Specify)				500	100.00		1,500	100.00	
2. Budget Contingency Fund									
3. Education Enhancement Fund									1
4. Health Care Expendable Fund									1
5. Tobacco Control Fund									1
6. Capital Expense Fund									1
7. Working Cash Stabilization Reserve Fund			-						1
8. Federal Other Special (Specify)									1
9.									
10.									
11.									
12.									
Total Travel				500		0.15%	1,500		0.4
1. General	143,924	100.00		86,378	100.00		93,382	100.00	
State Support Special (Specify) 2. Budget Contingency Fund			-			-			1
3. Education Enhancement Fund			_			-			1
4. Health Care Expendable Fund			-						-
-			-			-			-
5. Tobacco Control Fund			-			-			-
6. Capital Expense Fund			-			-			-
7. Working Cash Stabilization Reserve Fund 8. Federal Other Special (Specify)			-			-			-
8. Federal Other Special (Specify) 9.			-			-			1
10.			-			-			1
11.			F			-			1
12.			-			-			
Total Contractual	143,924		42.47%	86,378		25.92%	93,382		26.9
1. General	7,613	100.00		7,058	100.00		9,058	100.00	
State Support Special (Specify)	/,013	100.00		7,058	100.00		9,038	100.00	
2. Budget Contingency Fund									
3. Education Enhancement Fund						_			
4. Health Care Expendable Fund									
5. Tobacco Control Fund						_			
6. Capital Expense Fund									
7. Working Cash Stabilization Reserve Fund									
8. Federal Other Special (Specify)									
).									
10.									
1.	1								
			F			1			
12.									

State of Mississippi Form MBR-1-01 (2015)

Page 2

Name of Agency : <u>Univ of Southern Mississippi-Stennis Ctr for Higher Learning</u>

Specify Funding Sources As Shown Below	FY 2016 Actual Amount	% of Line Item	% of Total Budget	FY 2017 Estimated Amount	% of Line Item	% of Total Budget	FY 2018 Requested Amount	% of Line Item	% of Total Budget
1. General									
State Support Special (Specify) 2. Budget Contingency Fund			-			-			
2. Budget Contingency Fund 3. Education Enhancement Fund		-				-			
			-						
4. Health Care Expendable Fund						-			
5. Tobacco Control Fund						-			
6. Capital Expense Fund		-	-						
7. Working Cash Stabilization Reserve Fund									
8. Federal Other Special (Specify)									
9.			-			-			
10.									
11.		_	-						
12.									
Total Capital Other Than Equipment									
1. General State Support Special (Specify)				10,000	100.00		13,000	100.00	
2. Budget Contingency Fund									
3. Education Enhancement Fund			-			-			
4. Health Care Expendable Fund			-			-			
5. Tobacco Control Fund		-	-						
6. Capital Expense Fund		_				-			
			-			-			
7. Working Cash Stabilization Reserve Fund		_	-						
8. Federal Other Special (Specify)									
9.									
10.		_							
11.		_	-						
12.		_							
Total Capital Equipment				10,000		3.00%	13,000		3.75%
1. General State Support Special (Specify)									
2. Budget Contingency Fund			-			-			
			1			-			
3. Education Enhancement Fund									
 Education Enhancement Fund Health Care Expendable Fund 									
 3. Education Enhancement Fund 4. Health Care Expendable Fund 5. Tobacco Control Fund 									
 3. Education Enhancement Fund 4. Health Care Expendable Fund 5. Tobacco Control Fund 6. Capital Expense Fund 									
 Education Enhancement Fund Health Care Expendable Fund Tobacco Control Fund Capital Expense Fund Working Cash Stabilization Reserve Fund 									
3. Education Enhancement Fund 4. Health Care Expendable Fund 5. Tobacco Control Fund 6. Capital Expense Fund 7. Working Cash Stabilization Reserve Fund 8. Federal Other Special (Specify)						-			
3. Education Enhancement Fund 4. Health Care Expendable Fund 5. Tobacco Control Fund 6. Capital Expense Fund 7. Working Cash Stabilization Reserve Fund 8. Federal Other Special (Specify) 9.									
3. Education Enhancement Fund 4. Health Care Expendable Fund 5. Tobacco Control Fund 6. Capital Expense Fund 7. Working Cash Stabilization Reserve Fund 8. Federal 0. Other Special (Specify) 9. 10.									
3. Education Enhancement Fund 4. Health Care Expendable Fund 5. Tobacco Control Fund 6. Capital Expense Fund 7. Working Cash Stabilization Reserve Fund 8. Federal 0ther Special (Specify) 9. 10. 11.									
3. Education Enhancement Fund 4. Health Care Expendable Fund 5. Tobacco Control Fund 6. Capital Expense Fund 7. Working Cash Stabilization Reserve Fund 8. Federal Other Special (Specify) 9. 10. 11. 12.									
3. Education Enhancement Fund 4. Health Care Expendable Fund 5. Tobacco Control Fund 6. Capital Expense Fund 7. Working Cash Stabilization Reserve Fund 8. Federal 0ther Special (Specify) 9. 10. 11.									
3. Education Enhancement Fund 4. Health Care Expendable Fund 5. Tobacco Control Fund 6. Capital Expense Fund 7. Working Cash Stabilization Reserve Fund 8. Federal Other Special (Specify) 9. 10. 11. 12. Total Vehicles 1. General									
3. Education Enhancement Fund 4. Health Care Expendable Fund 5. Tobacco Control Fund 6. Capital Expense Fund 7. Working Cash Stabilization Reserve Fund 8. Federal Other Special (Specify) 9. 10. 11. 12. Total Vehicles 1. General State Support Special (Specify)									
3. Education Enhancement Fund 4. Health Care Expendable Fund 5. Tobacco Control Fund 6. Capital Expense Fund 7. Working Cash Stabilization Reserve Fund 8. Federal Other Special (Specify) 9. 10. 11. 12. Total Vehicles 1. General State Support Special (Specify) 2. Budget Contingency Fund									
3. Education Enhancement Fund 4. Health Care Expendable Fund 5. Tobacco Control Fund 6. Capital Expense Fund 7. Working Cash Stabilization Reserve Fund 8. Federal Other Special (Specify) 9. 10. 11. 12. Total Vehicles 1. General State Support Special (Specify) 2. Budget Contingency Fund 3. Education Enhancement Fund									
3. Education Enhancement Fund 4. Health Care Expendable Fund 5. Tobacco Control Fund 6. Capital Expense Fund 7. Working Cash Stabilization Reserve Fund 8. Federal Other Special (Specify) 9. 10. 11. 12. Total Vehicles 1. General State Support Special (Specify) 2. Budget Contingency Fund 3. Education Enhancement Fund 4. Health Care Expendable Fund									
3. Education Enhancement Fund 4. Health Care Expendable Fund 5. Tobacco Control Fund 6. Capital Expense Fund 7. Working Cash Stabilization Reserve Fund 8. Federal Other Special (Specify) 9. 10. 11. 12. Total Vehicles 1. General State Support Special (Specify) State Support Special (Specify) 2. Budget Contingency Fund 3. Education Enhancement Fund 4. Health Care Expendable Fund 5. Tobacco Control Fund									
3. Education Enhancement Fund 4. Health Care Expendable Fund 5. Tobacco Control Fund 6. Capital Expense Fund 7. Working Cash Stabilization Reserve Fund 8. Federal Other Special (Specify) 9. 10. 11. 12. Total Vehicles 1. General State Support Special (Specify) 2. Budget Contingency Fund 3. Education Enhancement Fund 4. Health Care Expendable Fund 5. Tobacco Control Fund 6. Capital Expense Fund									
3. Education Enhancement Fund 4. Health Care Expendable Fund 5. Tobacco Control Fund 6. Capital Expense Fund 7. Working Cash Stabilization Reserve Fund 8. Federal Other Special (Specify) 9. 10. 11. 12. Total Vehicles 1. General State Support Special (Specify) 2. Budget Contingency Fund 3. Education Enhancement Fund 4. Health Care Expendable Fund 5. Tobacco Control Fund 6. Capital Expense Fund 7. Working Cash Stabilization Reserve Fund									
3. Education Enhancement Fund 4. Health Care Expendable Fund 5. Tobacco Control Fund 6. Capital Expense Fund 7. Working Cash Stabilization Reserve Fund 8. Federal Other Special (Specify) 9. 10. 11. 12. Total Vehicles 1. General State Support Special (Specify) 2. Budget Contingency Fund 3. Education Enhancement Fund 4. Health Care Expendable Fund 5. Tobacco Control Fund 6. Capital Expense Fund 7. Working Cash Stabilization Reserve Fund 8. Federal Other Special (Specify)									
3. Education Enhancement Fund 4. Health Care Expendable Fund 5. Tobacco Control Fund 6. Capital Expense Fund 7. Working Cash Stabilization Reserve Fund 8. Federal Other Special (Specify) 9. 10. 11. 12. Total Vehicles 1. General State Support Special (Specify) 2. Budget Contingency Fund 3. Education Enhancement Fund 4. Health Care Expendable Fund 5. Tobacco Control Fund 6. Capital Expense Fund 7. Working Cash Stabilization Reserve Fund 8. Federal Other Special (Specify) 9. 9.									
3. Education Enhancement Fund 4. Health Care Expendable Fund 5. Tobacco Control Fund 6. Capital Expense Fund 7. Working Cash Stabilization Reserve Fund 8. Federal Other Special (Specify) 9. 10. 11. 12. Total Vehicles 1. General State Support Special (Specify) 2. Budget Contingency Fund 3. Education Enhancement Fund 4. Health Care Expendable Fund 5. Tobacco Control Fund 6. Capital Expense Fund 7. Working Cash Stabilization Reserve Fund 8. Federal Other Special (Specify) 9. 0ther Special (Specify) 9. 10.									
3. Education Enhancement Fund 4. Health Care Expendable Fund 5. Tobacco Control Fund 6. Capital Expense Fund 7. Working Cash Stabilization Reserve Fund 8. Federal Other Special (Specify) 9. 10. 11. 12. Total Vehicles 1. General State Support Special (Specify) 2. Budget Contingency Fund 3. Education Enhancement Fund 4. Health Care Expendable Fund 5. Tobacco Control Fund 6. Capital Expense Fund 7. Working Cash Stabilization Reserve Fund 8. Federal Other Special (Specify) 9. 10. 11.									
3. Education Enhancement Fund 4. Health Care Expendable Fund 5. Tobacco Control Fund 6. Capital Expense Fund 7. Working Cash Stabilization Reserve Fund 8. Federal Other Special (Specify) 9. 10. 11. 12. Total Vehicles 1. General State Support Special (Specify) 2. Budget Contingency Fund 3. Education Enhancement Fund 4. Health Care Expendable Fund 5. Tobacco Control Fund 6. Capital Expense Fund 7. Working Cash Stabilization Reserve Fund 8. Federal Other Special (Specify) 9. 10.									

State of Mississippi

REQUEST BY FUNDING SOURCE

Page 3

Form MBR-1-01 (2015)

Specify Funding Sources As Shown Below	FY 2016 Actual Amount	% of Line Item	% of Total Budget	FY 2017 Estimated Amount	% of Line Item	% of Total Budget	FY 2018 Requested Amount	% of Line Item	% of Total Budget
1. General State Support Special (Specify)	(422)	100.00							
2. Budget Contingency Fund									
3. Education Enhancement Fund]
4. Health Care Expendable Fund									1
5. Tobacco Control Fund						1			1
6. Capital Expense Fund						1			1
7. Working Cash Stabilization Reserve Fund			-			1			1
8. Federal Other Special (Specify)						ĺ			1
9.									
10.									
11.									
12.									
Total Subsidies	(422)		-0.12%						
1. General State Support Special (Specify)	338,856	100.00		333,306	100.00		346,310	100.00	
2. Budget Contingency Fund									
3. Education Enhancement Fund									
4. Health Care Expendable Fund									
5. Tobacco Control Fund									
6. Capital Expense Fund									
7. Working Cash Stabilization Reserve Fund]
8. Federal Other Special (Specify)]
9.									-
10.									-
11.									
12.									
TOTAL	338,856		100.00%	333,306		100.00%	346,310		100.00%

Univ of Southern Mississippi-Stennis Ctr for Higher Learning (273-00)

Name of Agency

S. STATE SUPPORT SPECIAL FUNDS		(1) Actual Revenues	(2) Estimated Revenues	(3) Requested Revenues
Source (Fund Number)	Detailed Description of Source	FY 2016	FY 2017	FY 2018
	Cash Balance-Unencumbered			
Budget Contingency Fund	BCF - Budget Contingency Fund			
Education Enhancement Fund	EEF - Education Enhancement Fund			
Health Care Expendable Fund	HCEF - Health Care Expendable Fund			
Tobacco Control Fund	TCF - Tobacco Control Fund			
Capital Expense Fund	CEF - Capital Expense Fund			
Working Cash Stabilization Reserve Fund	WCSRF - Working Cash Stabilization Reserve Fund			
	State Support Special Fund TOTAL			
STATE SUPPORT SPECIAL FUND LAP	SE			

A. FEDERAL FUNDS *		Percentage Match Requirement	(1) Actual Revenues	(2) Estimated Revenues	(3) Requested Revenues
Source (Fund Number)	Detailed Description of Source	FY 2017 FY 2018	FY 2016	FY 2017	FY 2018
	Cash Balance-Unencumbered				
	Federal Fund TOTAL				

B. OTHER SPECIAL FUNDS (NON-FED'L) Source (Fund Number)	Detailed Description of Source	(1) Actual Revenues FY 2016	(2) Estimated Revenues FY 2017	(3) Requested Revenues FY 2018
	Cash Balance-Unencumbered			
	Other Special Fund TOTAL			

SECTIONS S + A + B TOTAL

C. TREASURY FUND/BANK ACCOUNTS *			(1) Decembra 1	(2)	(3)
	Fund/Account		Reconciled Balance	Balance	Balance
Name of Fund/Account	Number	Name of Bank (If Applicable)	as of 6/30/16	as of 6/30/17	as of 6/30/18
See Hattiesburg Budget					

* Any non-federal funds that have restricted uses must be identified and narrative of restrictions attached.

NARRATIVE OF SPECIAL FUNDS DETAIL AND TREASURY FUND/BANK ACCOUNTS

Univ of Southern Mississippi-Stennis Ctr for Higher Learning (273-00)

Name of Agency

STATE SUPPORT SPECIAL FUNDS

N/A

FEDERAL FUNDS

N/A

OTHER SPECIAL FUNDS N/A

TREASURY FUND / BANK

See Hattiesburg MBR

Univ of Southern Mississippi-Stennis Ctr for Higher Learning (273-00)

SUMMARY OF ALL PROGRAMS

	FY 2016 Actual							
	(1)	(2)	(3)	(4)	(5)			
	General	State Support Special	Federal	Other Special	Total			
Salaries,Wages & Fringe	187,741				187,741			
Travel								
Contractual Services	143,924				143,924			
Commodities	7,613				7,613			
Other Than Equipment								
Equipment								
Vehicles								
Wireless Communication Devices								
Subsidies, Loans & Grants	(422)				(422)			
Total	338,856				338,856			
No. of Positions (FTE)	3.00				3.00			

]	FY 2017 Estimated		
	(6)	(7)	(8)	(9)	(10)
	General	State Support Special	Federal	Other Special	Total
Salaries,Wages & Fringe	229,370				229,370
Travel	500				500
Contractual Services	86,378				86,378
Commodities	7,058				7,058
Other Than Equipment					
Equipment	10,000				10,000
Vehicles					
Wireless Communication Devices					
Subsidies, Loans & Grants					
Total	333,306				333,306
No. of Positions (FTE)	3.00				3.00

		FY 2018 Inc	rease/Decrease for C	ontinuation	
	(11)	(12)	(13)	(14)	(15)
	General	State Support Special	Federal	Other Special	Total
Salaries,Wages & Fringe					
Travel	1,000				1,000
Contractual Services	7,004				7,004
Commodities	2,000				2,000
Other Than Equipment					
Equipment	3,000				3,000
Vehicles					
Wireless Communication Devices					
Subsidies, Loans & Grants					
Total	13,004				13,004
No. of Positions (FTE)					

Note: FY2018 Total Request = FY2017 Estimated + FY2018 Incr(Decr) for Continuation + FY2018 Expansion/Reduction of Existing Activities + FY2018 New Activities.

SUMMARY OF ALL PROGRAMS

Univ of Southern Mississippi-Stennis Ctr for Higher Learning (273-

00)

	FY 2018 Expansion/Reduction of Existing Activities					
	(16)	(17)	(18)	(19)	(20)	
	General	State Support Special	Federal	Other Special	Total	
Salaries,Wages & Fringe						
Travel						
Contractual Services						
Commodities						
Other Than Equipment						
Equipment						
Vehicles						
Wireless Communication Devices						
Subsidies, Loans & Grants						
Total						
No. of Positions (FTE)						

	FY 2018 New Activities (*)					
-	(21)	(22)	(23)	(24)	(25)	
	General	State Support Special	Federal	Other Special	Total	
Salaries,Wages & Fringe						
Travel						
Contractual Services						
Commodities						
Other Than Equipment						
Equipment						
Vehicles						
Wireless Communication Devices						
Subsidies, Loans & Grants						
Total						
No. of Positions (FTE)						

	FY 2018 Total Request					
	(26)	(27)	(28)	(29)	(30)	
	General	State Support Special	Federal	Other Special	Total	
Salaries,Wages & Fringe	229,370				229,370	
Travel	1,500				1,500	
Contractual Services	93,382				93,382	
Commodities	9,058				9,058	
Other Than Equipment						
Equipment	13,000				13,000	
Vehicles						
Wireless Communication Devices						
Subsidies, Loans & Grants						
Total	346,310				346,310	
No. of Positions (FTE)	3.00				3.00	

Note: FY2018 Total Request = FY2017 Estimated + FY2018 Incr(Decr) for Continuation + FY2018 Expansion/Reduction of Existing Activities + FY2018 New Activities.

SUMMARY OF PROGRAMS FORM MBR-1-03sum

Univ of Southern Mississippi-Stennis Ctr for Higher Learning (273-00)

Name of Agency

FUNDING REQUESTED FISCAL YEAR 2018

	PROGRAM	GENERAL	ST. SUPP. SPECIAL	FEDERAL	OTHER SPECIAL	TOTAL
1	. Instruction	346,310				346,310
	Summary of All Programs	346,310				346,310

Univ of Southern Mississippi-Stennis Ctr for Higher Learning (273-00)

Name of Agency

Program 1 of 1

Instruction

Program

	FY 2016 Actual					
-	(1)	(2)	(3)	(4)	(5)	
	General	State Support Special	Federal	Other Special	Total	
Salaries,Wages & Fringe	187,741				187,741	
Travel						
Contractual Services	143,924				143,924	
Commodities	7,613				7,613	
Other Than Equipment						
Equipment						
Vehicles						
Wireless Communication Devices						
Subsidies, Loans & Grants	(422)				(422)	
Total	338,856				338,856	
No. of Positions (FTE)	3.00				3.00	

	FY 2017 Estimated					
	(6)	(7)	(8)	(9)	(10)	
	General	State Support Special	Federal	Other Special	Total	
Salaries,Wages & Fringe	229,370				229,370	
Travel	500				500	
Contractual Services	86,378				86,378	
Commodities	7,058				7,058	
Other Than Equipment						
Equipment	10,000				10,000	
Vehicles						
Wireless Communication Devices						
Subsidies, Loans & Grants						
Total	333,306				333,306	
No. of Positions (FTE)	3.00				3.00	

	FY 2018 Increase/Decrease for Continuation					
	(11)	(12)	(13)	(14)	(15)	
	General	State Support Special	Federal	Other Special	Total	
Salaries,Wages & Fringe						
Travel	1,000				2,000	
Contractual Services	7,004				7,004	
Commodities	2,000				2,000	
Other Than Equipment						
Equipment	3,000				3,000	
Vehicles						
Wireless Communication Devices						
Subsidies, Loans & Grants						
Total	13,004				13,004	
No. of Positions (FTE)						

Note: FY2018 Total Request = FY2017 Estimated + FY2018 Incr(Decr) for Continuation + FY2018 Expansion/Reduction of Existing Activities + FY2018 New Activities.

Program 1 of 1

Univ of Southern Mississippi-Stennis Ctr for Higher Learning (273-00)

Name of Agency

Instruction

Program

	FY 2018 Expansion/Reduction of Existing Activities						
-	(16)	(17)	(18)	(19)	(20)		
	General	State Support Special	Federal	Other Special	Total		
Salaries,Wages & Fringe							
Travel							
Contractual Services							
Commodities							
Other Than Equipment							
Equipment							
Vehicles							
Wireless Communication Devices							
Subsidies, Loans & Grants							
Total							
No. of Positions (FTE)							

	FY 2018 New Activities (*)					
	(21)	(22)	(23)	(24)	(25)	
	General	State Support Special	Federal	Other Special	Total	
Salaries,Wages & Fringe						
Travel						
Contractual Services						
Commodities						
Other Than Equipment						
Equipment						
Vehicles						
Wireless Communication Devices						
Subsidies, Loans & Grants						
Total						
No. of Positions (FTE)						

	FY 2018 Total Request					
-	(26)	(27)	(28)	(29)	(30)	
	General	State Support Special	Federal	Other Special	Total	
Salaries,Wages & Fringe	229,370				229,370	
Travel	1,500				1,500	
Contractual Services	93,382				93,382	
Commodities	9,058				9,058	
Other Than Equipment						
Equipment	13,000				13,000	
Vehicles						
Wireless Communication Devices						
Subsidies, Loans & Grants						
Total	346,310				346,310	
No. of Positions (FTE)	3.00				3.00	

Note: FY2018 Total Request = FY2017 Estimated + FY2018 Incr(Decr) for Continuation + FY2018 Expansion/Reduction of Existing Activities + FY2018 New Activities.

Univ of Southern Mississippi-Stennis Ctr for Higher Learning

1 - Instruction

Name of Agency							Program Name
	А	В	С	D	Е	F	
	FY 2017	Escalations By	Non-Recurring	Recover FY	Total Funding	FY 2018 Total	
EXPENDITURES	Appropriated	DFA	Items	2016	Change	Request	
SALARIES	229,370			• • •		229,370	
GENERAL	229,370					229,370	
ST. SUP. SPECIAL							
FEDERAL							
OTHER							
FRAVEL	500			1,000	1,000	1,500	
GENERAL	500			1,000	1,000	1,500	
ST. SUP.SPECIAL							
FEDERAL							
OTHER							
CONTRACTUAL	86,378			7,004	7,004	93,382	
GENERAL	86,378			7,004	7,004	93,382	
ST. SUP. SPECIAL	,			.,	.,	/	
FEDERAL							
OTHER							
COMMODITIES	7,058			2,000	2,000	9.058	
GENERAL	7,058			2,000	2,000	9,058	
ST. SUP. SPECIAL	7,030			2,000	2,000	2,030	
FEDERAL							
OTHER							
CAPTITAL-OTE							
GENERAL							
ST. SUP. SPECIAL							
FEDERAL							
OTHER	10.000			2 000	2 000	12 000	
EQUIPMENT	10,000			3,000	3,000		
GENERAL	10,000	-		3,000	3,000	13,000	
ST. SUP. SPECIAL							
FEDERAL							
OTHER							
VEHICLES							
GENERAL							
ST. SUP. SPECIAL							
FEDERAL							
OTHER							
WIRELESS DEV							
GENERAL							
ST. SUP. SPECIAL							
FEDERAL							
OTHER							
SUBSIDIES							
GENERAL							
ST. SUP. SPECIAL							
FEDERAL							
OTHER							
FOTAL	333,306			13,004	13,004	346,310	
FUNDING	222.225		1	10.001	10.001	046.040	
GENERAL FUNDS	333,306			13,004	13,004	346,310	
ST. SUP .SPCL FUNDS							
FEDERAL FUNDS							
OTHER SP. FUNDS							
FOTAL	333,306			13,004	13,004	346,310	
OCITIONS							_
POSITIONS			1			·	r
GENERAL FTE	3.00					3.00	
ST. SUP. SPCL. FTE							
FEDERAL FTE							
OTHER SP. FTE							
JIILK JI I I L	3.00					3.00	
TOTAL.							1
TOTAL	5.00						

PROGRAM NARRATIVE

Program Data Collected in Accordance with the Mississippi Performance Budget and Strategic Planning Act of 1994 (To Accompany Form MBR-1-03)

Univ of Southern Mississippi-Stennis Ctr for Higher Learning

1 - Instruction

Name of Agency

Program Name

I. Program Description:

The Center for Higher Learning (CHL), an administrative unit of the University of Southern Mississippi, located at the NASA / John C. Stennis Space Center (SSC) is a consortium of universities and a community college (the University of Southern Mississippi, Mississippi State University, the University of New Orleans, and Pearl River Community College) that coordinates and facilitates graduate and undergraduate education and technical training opportunities for the commercial and federal agencies located at Stennis Space Center and for citizens of the surrounding communities.

II. Program Objective:

Through funding by the State of Mississippi, CHL is able to offer courses leading to both Master's and Doctoral degrees in eleven disciplines and undergraduate courses of interest to the Stennis community. These educational offerings serve the needs of the employees of the agencies and residents of the surrounding communities as they pursue academic degrees and/or professional improvement.

- III. Current program activities as supported by the funding in Columns 6-15 (FY 2017 & FY 2018Increase/Decrease for continuations) of MBR-1-03 and designated Budget Unit Decisions columns of MBR-1-03-A:
- (D) Recover FY 2016 Appropriations:

In order to maintain quality facilities. programming and staff, recovery of FY 2016 appropriated funds are requested.

Elements of Quality Program Design

For the Evaluation of Requests to Fund New Programs or New Activity in an Existing Program (To Accompany Form MBR-1-03A)

PROGRAM PERFORMANCE INDICATORS AND MEASURES

Program Data Collected in Accordance with the Mississippi Performance Budget and Strategic Planning Act of 1994

Univ of Southern Mississippi-Stennis Ctr for Higher Learning (273-00)	1 - Instruction
Name of Agency	PROGRAM NAME

PROGRAM OUTPUTS: (This is the measure of the process necessary to carry on the goals and objectives of this program. This is the volume produced, i.e., how many people served, how many documents generated.)

	FY 2016 APPRO	FY 2016 ACTUAL	FY 2017 ESTIMATED	FY 2018 PROJECTED
1 Number of SSC Employees	5,218.00	5,059.00	5,185.00	0.00
2 Number of Graduate Degrees	13.00	13.00	13.00	0.00
3 Number of Undergraduate Degrees	1.00	1.00	1.00	0.00
4 Number of Enrollees: Summer 2015	73.00	70.00	72.00	0.00
5 Number of Enrollees: Fall 2015	194.00	202.00	207.00	0.00
6 Number of Enrollees: Spring 2016	168.00	172.00	176.00	0.00

PROGRAM EFFICIENCIES: (This is the measure of the cost, unit cost or productivity associated with a given outcome or output. This measure indicates linkage between services and funding, i.e., cost per investigation, cost per student or number of days to complete investigation.)

	FY 2016 APPRO	FY 2016 ACTUAL	FY 2017 ESTIMATED	FY 2018 PROJECTED
1 Cost per total employee	275.00	275.00	275.00	0.00
2 Cost per enrollee at SSC average Fall and Spring	1,785.00	2,353.00	2,409.00	0.00

PROGRAM OUTCOMES: (This is the measure of the quality or effectiveness of the services provided by this program. This measure provides an assessment of the actual impact or public benefit of your agency's actions. This is the results produced, i.e., increased customer satisfaction by x% within a 12-month period, reduce the number of traffic fatalities due to drunk drivers within a 12-month period.

	FY 2016 APPRO	FY 2016 ACTUAL	FY 2017 ESTIMATED	FY 2018 PROJECTED
1 Provide Graduate Degree Programs	13.00	13.00	13.00	13.00
2 Number of SSC Employees to be served	5,218.00	5,059.00	5,185.00	5,315.00

Form MBR1-03PC PROGRAM 3% GENERAL FUND REDUCTION AND NARRATIVE EXPLANATION

Univ of Southern Mississippi-Stennis Ctr for Higher Learning (273-00)

		Fis	FY 2017 GF PERCENT		
		Total Funds Reduced Amount Reduced Funding Amount Y		REDUCED	
Program Nan	ne: (1) Instruction				
	General	333,306	(9,999)	323,307	(3.00%
	State Support Special				
	Federal				
	Other Special				
	TOTAL	333,306	(9,999)	323,307	

3% Cut - In order to take a 3% reduction, we would have to eliminate spending in the operating area of commodities(\$3,000) and contractual services (\$7,389) which will negatively impact the services we provide.

Program Name:	Program Name: (99) Summary of All Programs							
	General	333,306	(9,999)	323,307	(3.00%)			
	State Support Special							
	Federal							
	Other Special							
	TOTAL	333,306	(9,999)	323,307				

BOARD OF TRUSTEES OF STATE INSTITUTIONS OF HIGHER LEARNING MEMBERS

Univ of Southern Mississippi-Stennis Ctr for Higher Learning (273-00) Name of Agency

A. Explain Rate and manner in which board members are reimbursed:

Board members are reimbursed through the Institution of Higher Learning System Administration budget with a per diem of \$40 plus expenses.

B. Estimated number of meetings FY 2017:

12 (Twelve)

C. Names of Members	City, Town, Residence	Appointed By	Date of Appointment	Length of Term
1. Dr. J. Walt Starr	Columbus, MS	Bryant	5-8-2015	9 years
2. Mr. Chip Morgan	Leland, MS	Bryant	5-8-2015	9 years
3. Dr. Alfred E. McNair, Jr.	Gautier, MS	Bryant	5-8-2015	9 years
4. Mr. Tom Duff	Hattiesburg, MS	Bryant	5-8-2015	9 years
5. Mr. Hal Parker	Bolton, MS	Bryant	5-8-2012	9 years
6. Mr. Shane Hooper	Tupelo, MS	Bryant	5-8-2012	9 years
7. Dr. Bradford J. Dye, III	Oxford, MS	Bryant	5-8-2012	9 years
8. Ms. Karen L. Cummins	Oakland, MS	Bryant	5-8-2012	9 years
9. Dr. Douglas W. Rouse	Hattiesburg, MS	Barbour	5-8-2008	10 years
10. Mr. C.D. Smith, Jr.	Meridian, MS	Barbour	5-8-2008	10 years
11. Ms. Christine L. Pickering	Biloxi, MS	Barbour	5-8-2008	10 years
12. Mr. Alan W. Perry	Jackson, MS	Barbour	5-8-2008	10 years

Identify Statutory Authority (Code Section or Executive Order Number)* Constitutional Amendment 213A of the Constitution of the State of Mississippi.

*If Executive Order, please attach copy.

SCHEDULE B CONTRACTUAL SERVICES

Univ of Southern Mississippi-Stennis Ctr for Higher Learning (273-00)

MINOR OBJECT OF EXPENDITURE	(1) Actual Expenses FY Ending June 30, 2016	(2) Estimated Expenses FY Ending June 30, 2017	(3) Requested for FY Ending June 30, 2018
B. Transportation & Utilities (61100xxx-61200xxx)			
Utilities	454	350	350
Total	454	350	350
D. Rents (61400xxx-61490xxx)			
Rent	133,126	76,028	76,028
Total	133,126	76,028	76,028
F. Fees, Professional & Other Services (61600xxx-61699xxx)			
5790 Other Professional Fees and Services	6,551	6,551	6,551
Total	6,551	6,551	6,551
G. Other Contractual Services (61700xxx-61790xxx, 61900xxx)			
Other	1,855	1,000	8,004
Total	1,855	1,000	8,004
H. Information Technology (61800xxx-61890xxx)			
Software Maintenance	1,938	1,500	1,500
Total	1,938	1,500	1,500
I. Other (61910xxx-61990xxx)	· · · · · · · · · · · · · · · · · · ·		
Other Professional		949	949
Total		949	949
Grand Total			
(Enter on Line 1-B of Form MBR-1)	143,924	86,378	93,382
Funding Summary:			
General Funds	143,924	86,378	93,382
State Support Special Funds			
Federal Funds			
Other Special Funds			
Total Funds	143,924	86,378	93,382

Univ of Southern Mississippi-Stennis Ctr for Higher Learning (273-00)

MINOR OBJECT OF EXPENDITURE	(1)	(2)	(3)
	Actual Expenses	Estimated Expenses	Requested for
	FY Ending	FY Ending	FY Ending
	June 30, 2016	June 30, 2017	June 30, 2018

Custodial	120	120	120
Total	120	120	120
B. Printing & Office Supplies & Materials (62010xxx, 62085xxx	, 62100xxx, 62125xxx, 62400xxx)		
Printing/Office	2,351	2,351	2,35
Total	2,351	2,351	2,35
C. Equipment Repair Parts, Supplies & Acces. (62050xxx, 6207	2xxx, 62110xxx, 62115xxx, 62120xx	x, 62130xxx)	
Data Processing	1,100	1,100	1,100
Total	1,100	1,100	1,10
E. Other Supplies & Materials (62005xxx, 62020xxx, 62035xxx, 62135xxx, 62140xxx, 62405xxx, 62415xxx, 62500xxx-62999xxx) Other Supplies	62040xxx, 62045xxx, 62060xxx, 620	065xxx, 62075xxx-62080	xxx, 62090xxx, 5,48'
Total	4,042	3,487	5,48
Grand Total			
(Enter on Line 1-C of Form MBR-1)	7,613	7,058	9,058
Funding Summary:			
		7,058	9,058
General Funds	7,613	7,050	,
General Funds State Support Special Funds	7,613	1,030	
	7,613	1,050	
State Support Special Funds	7,613		

SCHEDULE D-1 CAPITAL OUTLAY OTHER THAN EQUIPMENT

Univ of Southern Mississippi-Stennis Ctr for Higher Learning (273-00)

Name	of	Agency

MINOR OBJECT OF EXPENDITURE	(1) Actual Expenses FY Ending June 30, 2016	(2) Estimated Expenses FY Ending June 30, 2017	(3) Requested for FY Ending June 30, 2018
Grand Total			
(Enter on Line 1-D-1 of Form MBR-1)			
Funding Summary:			
General Funds			
State Support Special Funds			
Federal Funds			
Other Special Funds			
Total Funds			

SCHEDULE D-2 CAPITAL OUTLAY EQUIPMENT

Univ of Southern Mississippi-Stennis Ctr for Higher Learning (273-00)

	Act. FY Ending June 30, 2016 Est. FY Ending June 30, 2017		Req. FY Ending June 30, 2018			
EQUIPMENT BY ITEM	No. of Units	Total Cost	No. of Units	Total Cost	No. of Units	Total Cost

F. Other Equipment (63200100)					
Other Equipment		1	10,000	1	13,000
Total			10,000		13,000
Grand Total					
(Enter on Line 1-D-2 of Form MBR-1)			10,000		13,000
Funding Summary:					
General Funds			10,000		13,000
State Support Special Funds					
Federal Funds					
Other Special Funds					
Total Funds			10,000		13,000

SCHEDULE D-3 PASSENGER/WORK VEHICLES

Univ of Southern Mississippi-Stennis Ctr for Higher Learning (273-00)

Name of A	gency
-----------	-------

	Vehicle	e Act. FY Ending June 30, 2016		Est. FY Ending June 30, 2017		Req. FY Ending June 30, 2018	
MINOR OBJECT OF EXPENDITURE	Inventory June 30, 2016	No. of Units	Total Cost	No. of Units	Total Cost	No. of Units	Total Cost
GRAND TOTAL							
(Enter on Line 1-D-3 of Form MBR-1)							
Funding Summary:							
General Funds							
State Support Special Funds							
Federal Funds							
Other Special Funds							
Total Funds							

SCHEDULE D-4 WIRELESS COMMUNICATION DEVICES

Univ of Southern Mississippi-Stennis Ctr for Higher Learning (273-00)

	Device	Act. FY	Ending June 30, 2016	Est. FY	Ending June 30, 2017	Req. FY	Ending June 30, 2018
MINOR OBJECT OF EXPENDITURE	Inventory June 30, 2016	No. of Devices	Actual Cost	No. of Devices	Estimated Cost	No. of Devices	Requested Cost

Grand Total		
(Enter on Line 1-D-4 of Form MBR-1)		
Funding Summary:		
General Funds		
State Support Special Funds		
Federal Funds		
Other Special Funds		
Total Funds		

SCHEDULE E SUBSIDIES, LOANS & GRANTS

Univ of Southern Mississippi-Stennis Ctr for Higher Learning (273-00)

MINOR OBJECT OF EXPENDITURE	(1)	(2)	(3)
	Actual Expenses	Estimated Expenses	Requested for
	FY Ending	FY Ending	FY Ending
	June 30, 2016	June 30, 2017	June 30, 2018

D. Debt Service & Judgments (67205xxx-67255xxx, 68205xxx-68430xxx, 70040xxx)					
Non Mandatory Transfers Transfers	(422)				
Total	(422)				
Grand Total					
(Enter on Line 1-E of Form MBR-1)	(422)				
Funding Summary:					
General Funds	(422)				
State Support Special Funds					
Federal Funds					
Other Special Funds					
Total Funds	(422)				

NARRATIVE 2018 BUDGET REQUEST

Univ of Southern Mississippi-Stennis Ctr for Higher Learning (273-00)

Name of Agency

The overriding goal of the Center of Higher Learning is to facilitate the growth of graduate and undergraduate programs through participating universities while focusing on the education and training requirements of the agencies at the Stennis Space Center. The Center of Higher Learning plans to enhance their educational program through investments in advanced technology, faculty support, and by increasing the amount and quality of non-academic short-term training programs. CHL also plans on expanding the faculty research and applied technology links with NASA, NOAA, the U.S. Navy, and other resident agencies and companies.

A related goal is to enhance the capabilities of Stennis organizations by establishing partnerships with state agencies and other organizations to facilitate mutually supportive program development. Collaboration is an essential part of the Center of Higher Learning's mission.

The Center for Higher Learning provides support and coordinates graduate and undergraduate education, applied technology, and public service in the areas of marine science, computer science, geospatial science, engineering, physics, and business through our participating universities. Over the course of the next five years our strategy is to continue to enhance and grow our academic programs while keeping the cost of education as affordable as possible while dealing with ever-increasing operational costs and tenant fees at Stennis.

FY 18 Budget Request: Decision Unit - Recover FY 16 Appropriations (\$13,004) In order to maintain quality facilities, programming and staff, recovery of FY 2016 appropriated funds are requested.

OUT-OF-STATE TRAVEL FISCAL YEAR 2018

Univ of Southern Mississippi-Stennis Ctr for Higher Learning (273-00)

Name of Agency

Note: All expenditures recorded on this form must be totaled and said total must agree with the out-of-state travel amount indicated for FY 2016 on Form Mbr-1, line 1.A.2.b.

Employee's Name

Destination

Purpose

Travel Cost Funding Source

Total Out of State Cost

Univ of Southern Mississippi-Stennis Ctr for Higher Learning (273-00)

TYPE OF FEE AND NAME OF VENDOR	Retired w/ PERS	(1) Actual Expenses FY Ending June 30, 2016	(2) Estimated Expenses FY Ending June 30, 2017	(3) Requested Expenses FY Ending June 30, 2018	Fund Source
5790 Other Professional Fees and Services					
Harry D Cleaver Jr/Consulting					
Comp. Rate: \$6551 Per Job	No	6,551	6,551	6,551	NA
Total 5790 Other Professional Fees and Services		6,551	6,551	6,551	
GRAND TOTAL		6,551	6,551	6,551	

VEHICLE PURCHASE DETAILS

Univ of Southern Mississippi-Stennis Ctr for Higher Learning (273-00)

Name of Agency

Year Model

Person(s) Assigned To

Vehicle Purpose/Use

Replacement Or New? FY2018 Req. Cost

TOTAL VEHICLE REQUEST

VEHICLE INVENTORY AS OF JUNE 30, 2016

Univ of Southern Mississippi-Stennis Ctr for Higher Learning (273-00)

Vehicle		Dumogo/Ugo	Tag Number	Mileage on	Average Miles per Year	Replacement Proposed	
Туре		Purpose/Use	Tag Number	6-30-2016		FY2017	FY2018

VEHICLE POOL MEMBER LIST 2018 BUDGET REQUEST

Univ of Southern Mississippi-Stennis Ctr for Higher Learning (273-00)

Name of Agency

N/A

PRIORITY OF DECISION UNITS FISCAL YEAR 2018

Univ of Southern	Mississippi-Stennis C	Ctr for Higher Learning	g (273-00)

Name of Agency

Program	Decision Unit	Object	Amount

Priority #1

Program # 1: Instruction

Recover FY 2016 Appropriations

Travel	1,000
Contractual	7,004
Commodities	2,000
Equipment	3,000
Totals	13,004
General Funds	13,004

CAPITAL LEASES

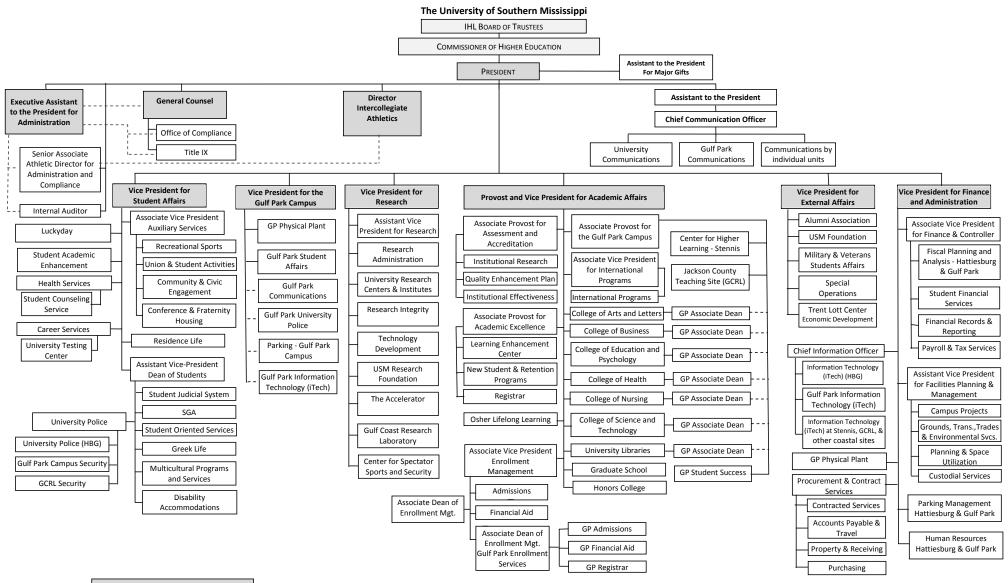
Univ of Southern Mississippi-Stennis Ctr for Higher Learning (273-00)

						Amount of Each Payment				Total of Payments To Be Made				
	Original	Original No. of	No. of Months	Last		A	Actual FY 201	6	Est	timated FY 20	17	Re	quested FY 20	18
VENDOR/ ITEM LEASED	Date of Lease	Months of Lease	Remaining on 6-30-16	Payment Date	Interest Rate	Principal	Interest	Total	Principal	Interest	Total	Principal	Interest	Total

Summary of 3% General Fund Program Reduction to FY 2017 Appropriated Funding by Major Object

Univ of Southern Mississippi-Stennis Ctr for Higher Learning (273-00)

Major Object	FY2017 General Fund Reduction	EFFECT ON FY2017 STATE SUPPORT SPECIAL FUNDS	EFFECT ON FY2017 FEDERAL FUNDS	EFFECT ON FY2017 OTHER SPECIAL FUNDS	TOTAL 3% REDUCTIONS
SALARIES, WAGES, FRINGE					
TRAVEL					
CONTRACTUAL	(7,500)				(7,500)
COMMODITIES	(2,499)				(2,499)
OTHER THAN EQUIPMENT					
EQUIPMENT					
VEHICLES					
WIRELESS COMM. DEVS.					
SUBSIDIES, LOANS, ETC					
TOTALS	(9,999)				(9,999)



Updated 9/17/2015: IR Shaded boxes indicate Executive Cabinet.

BOARD OF TRUSTEES OF STATE INSTITUTIONS OF HIGHER LEARNING STATE OF MISSISSIPPI

Schedule A Salaries and Wages Agency: Unversity of Southern Mississippi - Stennis Center for Higher Learning (273-00)

	Actual Exp	benses	Estimated E	Expenses	Require	ed for
	FY End	ling	FY En	ding	FY En	ding
	30-Jun	-16	30-Jur	า-17	30-Ju	n-18
CURRENT POSITIONS:	FTE	Dollars	FTE	Dollars	FTE	Dollars
1000 - Salaries 1100 - Exec, Admin & Managerial 1200 - Faculty 9 month 12 month Other Total Faculty	0.20 0.80 0.00 0.00 0.00 <u>0.00</u> 1.00	7,320 75,083 0 0 0 0 82,403	0.75 1.00 0.00 0.00 0.00 <u>0.00</u> 1.75	33,800 90,100 0 0 0 0 123,900	0.75 1.00 0.00 0.00 0.00 <u>0.00</u> 1.75	33,800 90,100 0 0 0 123,900
 1300 - Professional Non-faculty 2200 - Faculty 2300 -Professional Non-faculty 2500 - Technical & Paraprofessional 1600 - Skilled Crafts 1700 - Services/Maintenance 1800 - Students TOTAL 	2.00 0.00 0.00 0.00 0.00 0.00 <u>0.00</u> 3.00	62,628 0 0 0 0 0 0 145,031	1.00 0.00 0.25 0.00 0.00 <u>0.00</u> 3.00	45,000 0 8,023 0 0 0 176,923	$ \begin{array}{r} 1.00\\ 0.00\\ 0.25\\ 0.00\\ 0.00\\ 0.00\\ 0.00\\ 3.00\\ \end{array} $	45,000 0 8,023 0 0 0 176,923

NEW POSITIONS REQUIRED FOR FY 2018:

1100 - Exec, Admin & Managerial	
1200 - Faculty	
9 month	
12 month	
Other	
1300 - Professional Non-faculty	
1400 - Clerical and Secretarial	
1500 - Technical & Paraprofessional	
1600 - Skilled Crafts	
1700 - Services/Maintenance	
1800 - Students	
TOTAL	

PROMOTIONS, REALIGNMENTS,

RECLASSIFICATIONS FOR FY 2018: 1100 - Exec, Admin & Managerial 1200 - Faculty 9 month 12 month

Other


1300 - Professional Non-faculty

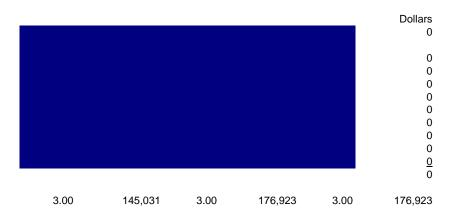
- 1400 Clerical and Secretarial 1500 - Technical & Paraprofessional
- 1600 Skilled Crafts
- 1700 Services/Maintenance
- 1800 Students

TOTAL

GRAND TOTAL Salaries and Wages







BOARD OF TRUSTEES OF STATE INSTITUTIONS OF HIGHER LEARNING STATE OF MISSISSIPPI

Schedule A-1 Fringe Benefits Agency: Unversity of Southern Mississippi - Stennis Center for Higher Learning (273-00)

	Actual Expenses FY Ending 30-Jun-16	Estimated Expenses FY Ending 30-Jun-17	Continuation Required for FY Ending 30-Jun-18
CURRENT POSITIONS:			
 3910 - Employees' Retirement Matching 3920 - FICA Matching 3930 - Workers' Compensation 3940 - Health Insurance Contribution 3950 - Group Life Insurance 3960 - Civil Service (Agriculture Units) 3970 - Unemployment Tax 3980 - Remission of Fees 3998-Fringe Transfers TOTAL Fringe Benefits for Continuing Employees 	21,690 10,357 964 7,414 76 0 158 0 <u>2,050</u> 42,709	26,45912,6351,1769,04493019302,84752,447	26,45912,6351,1769,04493019302,84752,447
ESTIMATED FRINGE BENEFITS REQUIRED FOR NEW POSITIONS FOR FY 2018:			
 3910 - Employees' Retirement Matching 3920 - FICA Matching 3930 - Workers' Compensation 3940 - Health Insurance Contribution 3950 - Group Life Insurance 3960 - Civil Service (Agriculture Units) 3970 - Unemployment Tax 3980 - Remission of Fees TOTAL Fringe Benefits for New Positions FRINGE BENEFITS FOR PROMOTIONS,			0 0 0 0 0 0 0 0 0 0 0
REALIGNMENTS, RECLASSIFICATIONS FOR FY 2018:			
 3910 - Employees' Retirement Matching 3920 - FICA Matching 3930 - Workers' Compensation 3940 - Health Insurance Contribution 3950 - Group Life Insurance 3960 - Civil Service (Agriculture Units) 3970 - Unemployment Tax 3980 - Remission of Fees TOTAL Fringe Benefits for Promotions, etc. 			0 0 0 0 0 0 0 0 0 0 0
GRAND TOTAL Fringe Benefits	42,709	52,447	52,447
SUBTOTAL SALARIES, WAGES & FRINGE BENEFITS LESS VACANCY RATE TOTAL SALARIES, WAGES & FRINGE BENEFITS	187,741 <u>NA</u> 187,741	229,370 <u>0</u> 229,370	229,370 <u>0</u> 229,370

Agency Revenue Source Report - FY16 Data As Required by HB 831, 2015 Legislative Session And SB 2387, 2016 Legislative Session

Agency Name	University of Southern Mississippi, Stennis Center
Budget Year	2016
State Support Sources General Funds	Amount Received 338,856
State Support Special Funds Education Enhancement Funds Health Care Expendable Funds Tobacco Control Funds Capital Expense Funds Budget Contingency Funds Working Cash Stabilization Reserve Funds	Amount Received
Special Funds Sample Special Fund #1 Sample Special Fund #2 Add Rows for Additional Special Funds	Amount Received
List all Federal Funds as its most specific le Federal Funds	vel, such as an office or division, not the federal department. Amount Received Action or results promised in order to receive funds
Sample Federal Fund #1 Sample Federal Fund #2 Description of any Maintenance of Effort a federal agency or subdivision thereof	Fund Summaries should be available October 1, 2016.

Add Rows for Additional Special Funds

Revenue from Tax, Fine or Fee Assessed Sample Tax, Fine, Fee #1 Amount Assessed N/A Copy Entire Section to Add New Item Amount Collected Fund Summaries should be available October 1, 2016. Board Policy # 702.03 , Approval of Tuition, Fees, and other student charges Authority to Collect Method of Determining Assessment N/A Board Policy # 702.03, Approval of Tuition, Fees, and other student charges Method of Collection Amt. & Purpose for which Expended Amount Purpose Fund Summaries should be available October 1, 2016.

Authority for Transfer to General Fund Amount Transferred to Another Entity Authority for Transfer to Other Entity Name of Other Entity Fiscal Year-Ending Balance

Amount Transferred to General Fund