#### BUDGET REQUEST FOR FISCAL YEAR ENDING JUNE 30, 2019

AGENCY ADDR	Office Box 5005			Dr. Rodney Bennett CHIEF EXECUTIVE OF	FICER
	Actual Expenses	Estimated Expenses	Requested For	Requested Over/(Ui	
	June 30,2017	June 30,2018	June 30,2019	requested over/(er	lati) Estimated
I. A. PERSONAL SERVICES				AMOUNT	PERCENT
1. Salaries, Wages & Fringe Benefits (Base)	485,959	587,625	630,226		
a. Additional Compensation		_			
b. Proposed Vacancy Rate (Dollar Amount)					
c. Per Diem					
Total Salaries, Wages & Fringe Benefits	485,959	587,625	630,226	42,601	7.25%
2. Travel a. Travel & Subsistence (In-State)	6,655				
b. Travel & Subsistence (Mt-Of-State)	23,522				
c. Travel & Subsistence (Out-Of-State)	25,522				
Total Travel	30,177				
B. CONTRACTUAL SERVICE S (Schedule B)					
a. Tuition, Rewards & Awards					
b. Communications, Transportation & Utilities	3,875				
c. Public Information	11,750		15.000	15.000	100.00
d. Rents	142,020		15,000	15,000	100.009
e. Repairs & Service	55,322				
f. Fees, Professional & Other Services	12,428				
g. Other Contractual Services	27,464				
h. Data Processing i. Other	12,945				
	265,804		15,000	15,000	100.00%
Total Contractual Services C. COMMODITIES (Schedule C)	203,004		13,000	13,000	100.007
a. Maintenance & Construction Materials & Supplies					
b. Printing & Office Supplies & Materials	(2,760)				
c. Equipment, Repair Parts, Supplies & Accessories	(3,623)				
d. Professional & Scientific Supplies & Materials	20,862		15,000	15,000	100.00
e. Other Supplies & Materials	3,921				
Total Commodities	18,400		15,000	15,000	100.00%
D. CAPITAL OUTLAY					
1. Total Other Than Equipment (Schedule D-1) 2. Equipment (Schedule D-2)					
b. Road Machinery, Farm & Other Working Equipment					
c. Office Machines, Furniture, Fixtures & Equipment					
d. IS Equipment (Data Processing & Telecommunications)					
e. Equipment - Lease Purchase					
f. Other Equipment					
Total Equipment (Schedule D-2)					
3. Vehicles (Schedule D-3)					
4. Wireless Comm. Devices (Schedule D-4)					
E. SUBSIDIES, LOANS & GRANTS (Schedule E)	(195,018)				
FOTAL EXPENDITURES	605,322	587,625	660,226	72,601	12.35%
II. BUDGET TO BE FUNDED AS FOLLOWS:					
Cash Balance-Unencumbered					
General Fund Appropriation (Enter General Fund Lapse Below)	605,322	587,625	660,226	72,601	12.359
State Support Special Funds Federal Funds					
Other Special Funds (Specify)					
Less: Estimated Cash Available Next Fiscal Period					
TOTAL FUNDS (equals Total Expenditures above)	605,322	587,625	660,226	72,601	12.35%
GENERAL FUND LAPSE	31,791				
III: PERSONNEL DATA					
Number of Positions Authorized in Appropriation Bill a.) Perm Full	7	7	7		
b.) Perm Part					
c.) T-L Full					
d.) T-L Part					
Average Annual Vacancy Rate (Percentage) a.) Perm Full					
b.) Perm Part c.) T-L Full					
A) T-I Part					
Approved by: Dr. Rodney D. Bennett	g	ibmitted by: Lynn	Smith	Date : 7/27/201	7 3:45 PM

12.

**Total Commodities** 

Page 1

% of

Total

Budget

95.46%

% of

Line

Item

100.00

100.00

100.00

15,000

2.27%

2.27%

REQUEST BY FUNDING SOURCE Name of Agency : Univ of Southern Mississippi - Mississippi Polymer Institute % of FY 2019 FY 2017 % of % of FY 2018 % of Specify Funding Sources Total Actual Amount Line Total Estimated Line Requested As Shown Below Item Budget Amount Budget Amount Item 100.00 1. General 485,959 587,625 100.00 630,226 State Support Special (Specify) 2. Budget Contingency Fund 3. Education Enhancement Fund 4. Health Care Expendable Fund 5. Tobacco Control Fund 6. Capital Expense Fund 7. Working Cash Stabilization Reserve Fund 8. Federal Other Special (Specify) 9. 10. 11. 12. **Total Salaries** 485,959 80.28% 587,625 100.00% 630,226 30,177 100.00 1. General State Support Special (Specify) 2. Budget Contingency Fund 3. Education Enhancement Fund 4. Health Care Expendable Fund 5. Tobacco Control Fund 6. Capital Expense Fund 7. Working Cash Stabilization Reserve Fund 8. Federal Other Special (Specify) 9. 10. 11. 12. **Total Travel** 30.177 4.99% 265,804 100.00 15,000 1. General State Support Special (Specify) 2. Budget Contingency Fund 3. Education Enhancement Fund 4. Health Care Expendable Fund 5. Tobacco Control Fund 6. Capital Expense Fund 7. Working Cash Stabilization Reserve Fund 8. Federal Other Special (Specify) 9. 10. 11. 12. 43.91% **Total Contractual** 265,804 15,000 1. General 18,400 100.00 15,000 State Support Special (Specify) 2. Budget Contingency Fund 3. Education Enhancement Fund 4. Health Care Expendable Fund 5. Tobacco Control Fund 6. Capital Expense Fund 7. Working Cash Stabilization Reserve Fund 8. Federal Other Special (Specify) 9. 10. 11.

18,400

3.04%

10. 11. 12.

**Total Wireless Communication Devs.** 

Page 2

% of

Total

Budget

% of

Line

Item

REQUEST BY FUNDING SOURCE Name of Agency : Univ of Southern Mississippi - Mississippi Polymer Institute % of % of FY 2019 FY 2017 % of FY 2018 % of **Specify Funding Sources** Line Total Total Actual Amount Estimated Line Requested As Shown Below Item Budget Amount Budget Amount Item 1. General State Support Special (Specify) 2. Budget Contingency Fund 3. Education Enhancement Fund 4. Health Care Expendable Fund 5. Tobacco Control Fund 6. Capital Expense Fund 7. Working Cash Stabilization Reserve Fund 8. Federal Other Special (Specify) 9. 10. 11. 12. **Total Capital Other Than Equipment** 1. General State Support Special (Specify) 2. Budget Contingency Fund 3. Education Enhancement Fund 4. Health Care Expendable Fund 5. Tobacco Control Fund 6. Capital Expense Fund 7. Working Cash Stabilization Reserve Fund 8. Federal Other Special (Specify) 9. 10. 11. 12. **Total Capital Equipment** 1. General State Support Special (Specify) 2. Budget Contingency Fund 3. Education Enhancement Fund 4. Health Care Expendable Fund 5. Tobacco Control Fund 6. Capital Expense Fund 7. Working Cash Stabilization Reserve Fund 8. Federal Other Special (Specify) 9. 10. 11. 12. **Total Vehicles** 1. General State Support Special (Specify) 2. Budget Contingency Fund 3. Education Enhancement Fund 4. Health Care Expendable Fund 5. Tobacco Control Fund 6. Capital Expense Fund 7. Working Cash Stabilization Reserve Fund 8. Federal Other Special (Specify) 9.

Name of Agency : <u>Univ of Southern Mississippi - Mississippi Polymer Institute</u>

Specify Funding Sources As Shown Below	FY 2017 Actual Amount	% of Line Item	% of Total Budget	FY 2018 Estimated Amount	% of Line Item	% of Total Budget	FY 2019 Requested Amount	% of Line Item	% of Total Budget
1. General State Support Special (Specify)	(195,018)	100.00							
2. Budget Contingency Fund									
3. Education Enhancement Fund									
4. Health Care Expendable Fund									
5. Tobacco Control Fund									]
6. Capital Expense Fund									1
7. Working Cash Stabilization Reserve Fund									-
8. Federal Other Special (Specify)						j			
9.									
10.									
11.									
12.									
Total Subsidies	(195,018)		-32.22%						
1. General State Support Special (Specify)	605,322	100.00		587,625	100.00		660,226	100.00	
2. Budget Contingency Fund									
3. Education Enhancement Fund									
4. Health Care Expendable Fund									
5. Tobacco Control Fund									
6. Capital Expense Fund									
7. Working Cash Stabilization Reserve Fund									
8. Federal Other Special (Specify)									_
9.									4
10.									
11.									
12.									
TOTAL	605,322		100.00%	587,625		100.00%	660,226		100.00%

# Univ of Southern Mississippi - Mississippi Polymer Institute (271-00)

Name of Agency

S. STATE SUPPORT SPECIAL FUNDS		(1) Actual Revenues	(2) Estimated Revenues	(3) Requested Revenues
Source (Fund Number)	Detailed Description of Source	FY 2017	FY 2018	FY 2019
Budget Contingency Fund	BCF - Budget Contingency			
Education Enhancement Fund	EEF - Education Enhancement Fund			
Health Care Expendable Fund	HCEF - Health Care Expendable Fund			
Tobacco Control Fund	TCF - Tobacco Control Fund			
Capital Expense Fund	CEF - Capital Expense Fund			
Working Cash Stabilization Reserve Fund	WCSRF - Working Cash Stabilization Reserve Fund			
	State Support Special Fund TOTAL			
STATE SUPPORT SPECIAL FUND LAPS	SE			

A. FEDERAL FUNDS *		Percentage Match Requirement	(1) Actual Revenues	(2) Estimated Revenues	(3) Requested Revenues
Source (Fund Number)	Detailed Description of Source	FY 2018 FY 2019	FY 2017	FY 2018	FY 2019
	Cash Balance-Unencumbered				
	Federal Fund TOTAL				

B. OTHER SPECIAL FUNDS (NON-FED'L) Source (Fund Number)	Detailed Description of Source	(1) Actual Revenues FY 2017	(2) Estimated Revenues FY 2018	(3) Requested Revenues FY 2019
	Cash Balance-Unencumbered			
	Other Special Fund TOTAL			

SECTIONS S + A + B TOTAL

C. TREASURY FUND/BANK ACCOUNTS *			(1) Reconciled	(2)	(3)
Name of Fund/Account	Fund/Account Number	Name of Bank (If Applicable)	Balance as of 6/30/17	Balance as of 6/30/18	Balance as of 6/30/19
XXX NEW					

\* Any non-federal funds that have restricted uses must be identified and narrative of restrictions attached.

#### NARRATIVE OF SPECIAL FUNDS DETAIL AND TREASURY FUND/BANK ACCOUNTS

Univ of Southern Mississippi - Mississippi Polymer Institute (271-00)

Name of Agency

#### STATE SUPPORT SPECIAL FUNDS

N/A

# FEDERAL FUNDS

N/A

OTHER SPECIAL FUNDS N/A

# **TREASURY FUND / BANK**

See Hattiesburg MBR

# Univ of Southern Mississippi - Mississippi Polymer Institute (271-00)

Name of Agency

Program

	FY 2017 Actual						
	(1)	(2)	(3)	(4)	(5)		
	General	State Support Special	Federal	Other Special	Total		
Salaries,Wages & Fringe	485,959				485,959		
Travel	30,177				30,177		
Contractual Services	265,804				265,804		
Commodities	18,400				18,400		
Other Than Equipment							
Equipment							
Vehicles							
Wireless Communication Devices							
Subsidies, Loans & Grants	(195,018)				(195,018)		
Total	605,322				605,322		
No. of Positions (FTE)	7.00				7.00		

	FY 2018 Estimated							
-	(6)	(7)	(7) (8)	(9)	(10)			
	General	State Support Special	Federal	Other Special	Total			
Salaries,Wages & Fringe	587,625				587,625			
Travel								
Contractual Services								
Commodities								
Other Than Equipment								
Equipment								
Vehicles								
Wireless Communication Devices								
Subsidies, Loans & Grants								
Total	587,625				587,625			
No. of Positions (FTE)	7.00				7.00			

	FY 2019 Increase/Decrease for Continuation							
	(11)	(12)	(13)	(14)	(15)			
	General	State Support Special	Federal	Other Special	Total			
Salaries,Wages & Fringe	42,601				42,601			
Travel								
Contractual Services	15,000				15,000			
Commodities	15,000				15,000			
Other Than Equipment								
Equipment								
Vehicles								
Wireless Communication Devices								
Subsidies, Loans & Grants								
Total	72,601				72,601			
No. of Positions (FTE)								

Note: FY2019 Total Request = FY2018 Estimated + FY2019 Incr(Decr) for Continuation + FY2019 Expansion/Reduction of Existing Activities + FY2019 New Activities.

# Univ of Southern Mississippi - Mississippi Polymer Institute (271-00)

#### Name of Agency

# SUMMARY OF ALL PROGRAMS Program

	FY 2019 Expansion/Reduction of Existing Activities								
	(16)	(17)	(18)	(19)	(20)				
	General	State Support Special	Federal	Other Special	Total				
Salaries,Wages & Fringe									
Travel									
Contractual Services									
Commodities									
Other Than Equipment									
Equipment									
Vehicles									
Wireless Communication Devices									
Subsidies, Loans & Grants									
Total									
No. of Positions (FTE)									

	FY 2019 New Activities (*)							
-	(21)	(22)	(23)	(24)	(25)			
	General	State Support Special	Federal	Other Special	Total			
Salaries,Wages & Fringe								
Travel								
Contractual Services								
Commodities								
Other Than Equipment								
Equipment								
Vehicles								
Wireless Communication Devices								
Subsidies, Loans & Grants								
Total								
No. of Positions (FTE)								

	FY 2019 Total Request						
	(26)	(27)	(28)	(29)	(30)		
	General	State Support Special	Federal	Other Special	Total		
Salaries,Wages & Fringe	630,226				630,226		
Travel							
Contractual Services	15,000				15,000		
Commodities	15,000				15,000		
Other Than Equipment							
Equipment							
Vehicles							
Wireless Communication Devices							
Subsidies, Loans & Grants							
Total	660,226				660,226		
No. of Positions (FTE)	7.00				7.00		

#### SUMMARY OF PROGRAMS FORM MBR-1-03sum

Univ of Southern Mississippi - Mississippi Polymer Institute (271-00)

Name of Agency

#### FUNDING REQUESTED FISCAL YEAR 2019

	PROGRAM	GENERAL	ST. SUPP. SPECIAL	FEDERAL	OTHER SPECIAL	TOTAL
1	. Research	660,226				660,226
	Summary of All Programs	660,226				660,226

#### CONTINUATION AND EXPANDED REQUEST

Program 1 of 1

# Univ of Southern Mississippi - Mississippi Polymer Institute (271-00)

#### Name of Agency

Research Program

	FY 2017 Actual				
-	(1)	(2)	(3)	(4)	(5)
	General	State Support Special	Federal	Other Special	Total
Salaries,Wages & Fringe	485,959				485,959
Travel	30,177				30,177
Contractual Services	265,804				265,804
Commodities	18,400				18,400
Other Than Equipment					
Equipment					
Vehicles					
Wireless Communication Devices					
Subsidies, Loans & Grants	(195,018)				(195,018)
Total	605,322				605,322
No. of Positions (FTE)	7.00				7.00

	FY 2018 Estimated					
	(6)	(7)	(8)	(9)	(10)	
	General	State Support Special	Federal	Other Special	Total	
Salaries,Wages & Fringe	587,625				587,625	
Travel						
Contractual Services						
Commodities						
Other Than Equipment						
Equipment						
Vehicles						
Wireless Communication Devices						
Subsidies, Loans & Grants						
Total	587,625				587,625	
No. of Positions (FTE)	7.00				7.00	

	FY 2019 Increase/Decrease for Continuation					
	(11)	(12)	(13)	(14)	(15)	
	General	State Support Special	Federal	Other Special	Total	
Salaries,Wages & Fringe	42,601				42,601	
Travel						
Contractual Services	15,000				15,000	
Commodities	15,000				15,000	
Other Than Equipment						
Equipment						
Vehicles						
Wireless Communication Devices						
Subsidies, Loans & Grants						
Total	72,601				72,601	
No. of Positions (FTE)						

Note: FY2019 Total Request = FY2018 Estimated + FY2019 Incr(Decr) for Continuation + FY2019 Expansion/Reduction of Existing Activities + FY2019 New Activities.

#### CONTINUATION AND EXPANDED REQUEST

Program 1 of 1

# Univ of Southern Mississippi - Mississippi Polymer Institute (271-00)

Name of Agency

Research

Program

	FY 2019 Expansion/Reduction of Existing Activities						
	(16)						
	General	State Support Special	Federal	Other Special	Total		
Salaries,Wages & Fringe							
Travel							
Contractual Services							
Commodities							
Other Than Equipment							
Equipment							
Vehicles							
Wireless Communication Devices							
Subsidies, Loans & Grants							
Total							
No. of Positions (FTE)							

	FY 2019 New Activities (*)					
	(21)	(21) (22) (23) (24)				
	General	State Support Special	Federal	Other Special	Total	
Salaries, Wages & Fringe						
Travel						
Contractual Services						
Commodities						
Other Than Equipment						
Equipment						
Vehicles						
Wireless Communication Devices						
Subsidies, Loans & Grants						
Total						
No. of Positions (FTE)						

	FY 2019 Total Request					
-	(26)	(27)	(28)	(29)	(30)	
	General	State Support Special	Federal	Other Special	Total	
Salaries,Wages & Fringe	630,226				630,226	
Travel						
Contractual Services	15,000				15,000	
Commodities	15,000				15,000	
Other Than Equipment						
Equipment						
Vehicles						
Wireless Communication Devices						
Subsidies, Loans & Grants						
Total	660,226				660,226	
No. of Positions (FTE)	7.00				7.00	

Note: FY2019 Total Request = FY2018 Estimated + FY2019 Incr(Decr) for Continuation + FY2019 Expansion/Reduction of Existing Activities + FY2019 New Activities.

#### Univ of Southern Mississippi - Mississippi Polymer Institute

1 -	Research
-----	----------

Name of Agency							Program Name
	А	В	С	D	Е	F	
	FY 2018	Escalations By	Non-Recurring	Recover FY	Total Funding	FY 2019 Total	
EXPENDITURES	Appropriated	DFA	Items	2016 State	Change	Request	
SALARIES	587,625			42,601	42,601	630,226	
GENERAL	587,625			42,601	42,601	630,226	
ST. SUP. SPECIAL							
FEDERAL							
OTHER							
TRAVEL							
GENERAL							
ST. SUP.SPECIAL							
FEDERAL							
OTHER							
CONTRACTUAL				15,000	15,000	15,000	
GENERAL				15,000	15,000	15,000	
ST. SUP. SPECIAL							
FEDERAL							
OTHER							
COMMODITIES				15,000	15,000	15,000	
GENERAL				15,000	15,000	15,000	
ST. SUP. SPECIAL							
FEDERAL							
OTHER							
CAPTITAL-OTE							
GENERAL							
ST. SUP. SPECIAL							
FEDERAL							
OTHER							
EQUIPMENT							
GENERAL							
ST. SUP. SPECIAL							
FEDERAL							
OTHER							
VEHICLES							
GENERAL							
ST. SUP. SPECIAL							
FEDERAL							
OTHER							
WIRELESS DEV							
GENERAL							
ST. SUP. SPECIAL							
FEDERAL							
OTHER							
SUBSIDIES							
GENERAL							
ST. SUP. SPECIAL							
FEDERAL							
OTHER							
TOTAL	587,625			72,601	72,601	660,226	
	567,025		<u> </u>	72,001	72,001	000,220	
FUNDING							
GENERAL FUNDS	587,625			72,601	72,601	660,226	
ST. SUP .SPCL FUNDS							
FEDERAL FUNDS							
OTHER SP. FUNDS							
TOTAL	587,625			72,601	72,601	660,226	
IUIAL	387,025			72,001	72,001	000,220	
POSITIONS							
	7.00					7.00	
GENERAL FTE	7.00					7.00	
ST. SUP. SPCL. FTE							
FEDERAL FTE							
OTHER SP. FTE							
TOTAL	7.00					7.00	
PRIORITY LEVEL :							

#### **PROGRAM NARRATIVE**

Program Data Collected in Accordance with the Mississippi Performance Budget and Strategic Planning Act of 1994 (To Accompany Form MBR-1-03)

Univ of Southern Mississippi - Mississippi Polymer Institute	1 - Research
--	--------------

Name of Agency

Program Name

I. Program Description:

This program includes all expenditures for activities specifically organized to produce research outcomes, whether funded internally or from outside sources, whether performed by individuals or research centers, and budgeted separately.

II. Program Objective:

To provide basic research in those disciplines in which the University offers a major so that our faculty can stay up to date and vibrant in their classrooms. In addition, every attempt is made to advance the frontiers of learning.

- III. Current program activities as supported by the funding in Columns 6-15 (FY 2018 & FY 2019Increase/Decrease for continuations) of MBR-1-03 and designated Budget Unit Decisions columns of MBR-1-03-A:
- (D) Recover FY 2016 State Appropriations:

In order to maintain quality facilities. programming and staff, recovery of FY 2016 appropriated funds are requested.

# **Elements of Quality Program Design**

For the Evaluation of Requests to Fund New Programs or New Activity in an Existing Program (To Accompany Form MBR-1-03A)

# PROGRAM PERFORMANCE INDICATORS AND MEASURES

Program Data Collected in Accordance with the Mississippi Performance Budget and Strategic Planning Act of 1994

Univ of Southern Mississippi - Mississippi Polymer Institute (271-00)	1 - Research
Name of Agency	PROGRAM NAME

PROGRAM OUTPUTS: (This is the measure of the process necessary to carry on the goals and objectives of this program. This is the volume produced, i.e., how many people served, how many documents generated.)

	FY 2017 APPRO	FY 2017 ACTUAL	FY 2018 ESTIMATED	FY 2019 PROJECTED
1 Workforce Development (Persons Trained)	184.00	208.00	194.00	200.00
2 Technical Services Projects and Consultations	190.00	195.00	220.00	276.00
3 Rapid Prototype Models	380.00	549.00	596.00	650.00
4 Outreach Visits to Industry	190.00	193.00	220.00	260.00
5 Assistance to Economic Development	88.00	79.00	89.00	100.00
6 Assistance and Support to High School Programs	12.00	12.00	12.00	12.00
7 Assistance to Start-Up Companies & Entrepreneurs	12.00	14.00	20.00	24.00

PROGRAM EFFICIENCIES: (This is the measure of the cost, unit cost or productivity associated with a given outcome or output. This measure indicates linkage between services and funding, i.e., cost per investigation, cost per student or number of days to complete investigation.)

	FY 2017 APPRO	FY 2017 ACTUAL	FY 2018 ESTIMATED	FY 2019 PROJECTED
1 Workforce Development Cost Per Trainee	561.00	561.00	600.00	636.00
2 Technical Service Cost Per Project	1,632.00	1,632.00	1,650.00	1,692.00
3 Rapid Prototype Cost Per Model	288.00	288.00	300.00	363.00
4 Outreach Visit Cost Per Visit	363.00	400.00	400.00	400.00
5 Economic Development Cost Per Event	754.00	754.00	700.00	700.00
6 High School Assistance Cost Per Activity	2,140.00	2,140.00	2,228.00	2,373.00
7 Start-Up & Entrepreneur Cost Per Project	6,140.00	6,140.00	5,193.00	4,741.00

PROGRAM OUTCOMES: (This is the measure of the quality or effectiveness of the services provided by this program. This measure provides an assessment of the actual impact or public benefit of your agency's actions. This is the results produced, i.e., increased customer satisfaction by x% within a 12-month period, reduce the number of traffic fatalities due to drunk drivers within a 12-month period.

	FY 2017 APPRO	FY 2017 ACTUAL	FY 2018 ESTIMATED	FY 2019 PROJECTED
1 Increase Number of First-Time Clients	35.00	35.00	35.00	35.00
2 Increase Percentage of Repeat Clients	75.00	75.00	76.00	77.00

# Form MBR1-03PC PROGRAM 3% GENERAL FUND REDUCTION AND NARRATIVE EXPLANATION

Univ of Southern Mississippi - Mississippi Polymer Institute (271-00)

	Fi	Fiscal Year 2018 Funding					
	Total Funds	Total Funds Reduced Amount		FY 2018 GF PERCENT REDUCED			
Program Name: (1) Research							
General	587,625	(17,628)	569,997	(3.00%			
State Support Special							
Federal							
Other Special							
TOTAL	587,625	(17,628)	569,997				

Narrative Explanation:

In order to take a 3% reduction, we would have to eliminate spending in salaries which will negatively impact the services we provide.

Program Name:	(99) Summary of All Programs				
	General	587,625	(17,628)	569,997	(3.00%)
	State Support Special				
	Federal				
	Other Special				
	TOTAL	587,625	(17,628)	569,997	

#### BOARD OF TRUSTEES OF STATE INSTITUTIONS OF HIGHER LEARNING MEMBERS

#### Univ of Southern Mississippi - Mississippi Polymer Institute (271-00)

Name of Agency

A. Explain Rate and manner in which board members are reimbursed:

Board members are reimbursed through the Institution of Higher Learning System Administration budget with a per diem of \$40 plus expenses.

#### B. Estimated number of meetings FY 2018:

12 (Twelve)

C.	Names of Members	City, Town, Residence	Appointed By	Date of Appointment	Length of Term
1.	Dr. J. Walt Starr	Columbus, MS	Bryant	5-8-2015	9 years
2.	Mr. Chip Morgan	Leland, MS	Bryant	5-8-2015	9 years
3.	Dr. Alfred E. McNair, Jr.	Gautier, MS	Bryant	5-8-2015	9 years
4.	Mr. Tom Duff	Hattiesburg, MS	Bryant	5-8-2015	9 years
5.	Mr. Hal Parker	Bolton, MS	Bryant	5-8-2012	9 years
6.	Mr. Shane Hooper	Tupelo, MS	Bryant	5-8-2012	9 years
7.	Dr. Bradford J. Dye, III	Oxford, MS	Bryant	5-8-2012	9 years
8.	Justice Ann H. Lamar	Senatobia, MS	Bryant	2-8-2017	4 years
9.	Dr. Douglas W. Rouse	Hattiesburg, MS	Barbour	5-8-2008	10 years
10.	Mr. C.D. Smith, Jr.	Meridian, MS	Barbour	5-8-2008	10 years
11.	Ms. Christine L. Pickering	Biloxi, MS	Barbour	5-8-2008	10 years
12.	Mr. Alan W. Perry	Jackson, MS	Barbour	5- 8- 2008	10 years

Identify Statutory Authority (Code Section or Executive Order Number)\* Constitutional Amendment 213A of the Constitution of the State of Mississippi.

# SCHEDULE B CONTRACTUAL SERVICES

Univ of Southern Mississippi - Mississippi Polymer Institute (271-00)

MINOR OBJECT OF EXPENDITURE	(1) Actual Expenses FY Ending June 30, 2017	(2) Estimated Expenses FY Ending June 30, 2018	(3) Requested for FY Ending June 30, 2019
B. Transportation & Utilities (61100xxx-61200xxx)			
5200 IB Cont Svcs Comcat	297		
5220 Telephone Local Services	2,413		
5230 Telephone Long Distance	323		
5240 Telephone Installation and Maintenance	105		
5260 Transportation of Things	737		
Total	3,875		
C. Public Information (61300xxx-6131xxxx)			
5410 Advertising	11,750		
Total	11,750		
D. Rents (61400xxx-61490xxx)			
5401 IB Cont Svc Facility Rental	138,000		15,000
5590 Other Rental	4,020		
Total	142,020		15,000
E. Repairs & Service (61500xxx)	• •	•	
5660 Maintenance Contracts- Equipment	42,319		
5690 Repair and Svcg Other Equipment	9,734		
5695 Physical Plant Contractual Services	2,444		
5696 PP Contractual Vehicle Service	825		
Total	55,322		
F. Fees, Professional & Other Services (6161xxxx-61699xxx)			
5700 IB Cont Svcs Professional	600		
5770 Laboratory and Testing Fee	7,844		
5790 Other Professional Fees and Svcs	3,984		
Total	12,428		
G. Other Contractual Services (61700xxx-61790xxx, 61900xxx)	•	•	
5160 Professional Development Fees	104		
5810 Insurance and Fidelity Bonds	380		
5820 Dues	6,927		
5840 Subscriptions	495		
5865 Employee Moving	13,844		
5890 Other	5,714		
Total	27,464		

# SCHEDULE B CONTRACTUAL SERVICES

Univ of Southern Mississippi - Mississippi Polymer Institute (271-00)

MINOR OBJECT OF EXPENDITURE	(1) Actual Expenses FY Ending June 30, 2017	(2) Estimated Expenses FY Ending June 30, 2018	(3) Requested for FY Ending June 30, 2019
H. Information Technology (61800xxx-61890xxx)			
5870 Computer Software Acquisition	1,074		
5880 Computer Software Maintenance	11,871		
Total	12,945		
Grand Total			
(Enter on Line 1-B of Form MBR-1)	265,804		15,000
Funding Summary:			
General Funds	265,804		15,000
State Support Special Funds			
Federal Funds			
Other Special Funds			
Total Funds	265,804		15,000

#### SCHEDULE C COMMODITIES

#### Univ of Southern Mississippi - Mississippi Polymer Institute (271-00)

6040 Hardware, Plumbing, Electrical	(3,822)	
6110 Printing, Binding and Padding	894	
6130 Office Supplies and Materials	168	
Total	(2,760)	
C. Equipment Repair Parts, Supplies & Acces. (6205xxxx, 62072xxx, 6	52110xxx, 62115xxx, 62120xxx, 62130xxx)	
6210 Fuels	(1,675)	
6240 Repairs and Replacement Parts	(1,990)	
6290 Other Equipment Repair Parts and Supplies	42	
Total	(3,623)	
D. Professional & Sci. Supplies and Materials (62025xxx, 62030xxx, 62	2070xxx, 62095xxx, 62105xxx, 6212xxxx)	
6310 Laboratory and Testing Suppies	19,686	15,000
6390 Other Professional and Scientific Supplies	1,176	
Total	20,862	15.000
		10,000
E. Other Supplies & Materials (62005xxx, 62015xxx, 62020xxx, 62035 62090xxx, 62115xxx, 62135xxx, 62140xxx, 62405xxx, 62415xxx, 62500		
62090xxx, 62115xxx, 62135xxx, 62140xxx, 62405xxx, 62415xxx, 62500x	xxx-62999xxx)	
<b>62090xxx, 62115xxx, 62135xxx, 62140xxx, 62405xxx, 62415xxx, 62500</b> 6440 Food for Persons	<b>xxx-62999xxx</b> ) 928	
<b>62090xxx, 62115xxx, 62135xxx, 62140xxx, 62405xxx, 62415xxx, 62500</b> 6440 Food for Persons 6490 Other Supplies and Materials	\$	
62090xxx, 62115xxx, 62135xxx, 62140xxx, 62405xxx, 62415xxx, 62500x         6440 Food for Persons         6490 Other Supplies and Materials         6495 Furniture and Equipment under \$1000	xxx-62999xxx) 928 2,575 385	
62090xxx, 62115xxx, 62135xxx, 62140xxx, 62405xxx, 62415xxx, 62500x         6440 Food for Persons         6490 Other Supplies and Materials         6495 Furniture and Equipment under \$1000         6600 Int Billing Commodities	xxx-62999xxx) 928 2,575 385 33	
62090xxx, 62115xxx, 62135xxx, 62140xxx, 62405xxx, 62415xxx, 62500x         6440 Food for Persons         6490 Other Supplies and Materials         6495 Furniture and Equipment under \$1000         6600 Int Billing Commodities         Total	xxx-62999xxx) 928 2,575 385 33	, 62075xxx-62080xxx,
62090xxx, 62115xxx, 62135xxx, 62140xxx, 62405xxx, 62415xxx, 62500x         6440 Food for Persons         6490 Other Supplies and Materials         6495 Furniture and Equipment under \$1000         6600 Int Billing Commodities         Total	xxx-62999xxx)	
62090xxx, 62115xxx, 62135xxx, 62140xxx, 62405xxx, 62415xxx, 62500x 6440 Food for Persons 6490 Other Supplies and Materials 6495 Furniture and Equipment under \$1000 6600 Int Billing Commodities Total Grand Total (Enter on Line 1-C of Form MBR-1)	xxx-62999xxx)	, 62075xxx-62080xxx,
62090xxx, 62115xxx, 62135xxx, 62140xxx, 62405xxx, 62415xxx, 62500x 6440 Food for Persons 6490 Other Supplies and Materials 6495 Furniture and Equipment under \$1000 6600 Int Billing Commodities Total Grand Total (Enter on Line 1-C of Form MBR-1) Funding Summary:	xxx-62999xxx)	, 62075xxx-62080xxx,
62090xxx, 62115xxx, 62135xxx, 62140xxx, 62405xxx, 62415xxx, 62500x 6440 Food for Persons 6490 Other Supplies and Materials 6495 Furniture and Equipment under \$1000 6600 Int Billing Commodities Total Grand Total (Enter on Line 1-C of Form MBR-1) Funding Summary: General Funds	xxx-62999xxx)	, 62075xxx-62080xxx,
62090xxx, 62115xxx, 62135xxx, 62140xxx, 62405xxx, 62415xxx, 62500x         6440 Food for Persons         6490 Other Supplies and Materials         6495 Furniture and Equipment under \$1000         6600 Int Billing Commodities         Total         Grand Total         (Enter on Line 1-C of Form MBR-1)         Funding Summary:         General Funds         State Support Special Funds	xxx-62999xxx)	, 62075xxx-62080xxx,

#### SCHEDULE D-1 CAPITAL OUTLAY OTHER THAN EQUIPMENT

# Univ of Southern Mississippi - Mississippi Polymer Institute (271-00)

MINOR OBJECT OF EXPENDITURE	(1) Actual Expenses FY Ending June 30, 2017	(2) Estimated Expenses FY Ending June 30, 2018	(3) Requested for FY Ending June 30, 2019
Grand Total			
(Enter on Line 1-D-1 of Form MBR-1)			
Funding Summary:			
General Funds			
State Support Special Funds			
Federal Funds			
Other Special Funds			
Total Funds			

# SCHEDULE D-2 CAPITAL OUTLAY EQUIPMENT

#### Univ of Southern Mississippi - Mississippi Polymer Institute (271-00)

	Act. FY	Ending June 30, 2017	Est. FY Ending June 30, 2018		Req. FY	Ending June 30, 2019
EQUIPMENT BY ITEM	No. of Units	Total Cost	No. of Units	Total Cost	No. of Units	Total Cost
Grand Total						
(Enter on Line 1-D-2 of Form MBR-1)						
Funding Summary:						
General Funds						
State Support Special Funds						
Federal Funds						
Other Special Funds						
Total Funds						

#### SCHEDULE D-3 PASSENGER/WORK VEHICLES

#### Univ of Southern Mississippi - Mississippi Polymer Institute (271-00)

	Vehicle	Act. FY	Ending June 30, 2017	Est. FY	Ending June 30, 2018	Req. FY	Ending June 30, 2019
MINOR OBJECT OF EXPENDITURE	Inventory June 30, 2017	No. of Units	Total Cost	No. of Units	Total Cost	No. of Units	Total Cost

GRAND TOTAL		
(Enter on Line 1-D-3 of Form MBR-1)		
Funding Summary:		
General Funds		
State Support Special Funds		
Federal Funds		
Other Special Funds		
Total Funds		

# SCHEDULE D-4 WIRELESS COMMUNICATION DEVICES

Univ of Southern Mississippi - Mississippi Polymer Institute (271-00)

	Device	Act. FY Ending June 30, 2017		Est. FY Ending June 30, 2018		Req. FY Ending June 30, 2019	
MINOR OBJECT OF EXPENDITURE	Inventory June 30, 2017	No. of Devices	Actual Cost	No. of Devices	Estimated Cost	No. of Devices	Requested Cost

Grand Total		
(Enter on Line 1-D-4 of Form MBR-1)		
Funding Summary:		
General Funds		
State Support Special Funds		
Federal Funds		
Other Special Funds		
Total Funds		

# SCHEDULE E SUBSIDIES, LOANS & GRANTS

Univ of Southern Mississippi - Mississippi Polymer Institute (271-00)

	MINOR OBJECT OF EXPENDITURE	(1) Actual Expenses FY Ending June 30, 2017	(2) Estimated Expenses FY Ending June 30, 2018	(3) Requested for FY Ending June 30, 2019
--	-----------------------------	--	---	--

E. Other (67000xxx-67019xxx, 67021xxx-67199xxx, 67998xxx, 6	58500xxx-68860xxx, 70045xxx-70080xxx, 80000x	xx-80500xxx)
6000 Subsidies	(208,993)	
91700 Non Mandatory Transfers	13,975	
Total	(195,018)	
Grand Total		
(Enter on Line 1-E of Form MBR-1)	(195,018)	
Funding Summary:		
General Funds	(195,018)	
State Support Special Funds		
Federal Funds		
Other Special Funds		
Total Funds	(195,018)	

# NARRATIVE 2019 BUDGET REQUEST

Univ of Southern Mississippi - Mississippi Polymer Institute (271-00)

Name of Agency

As the industrial outreach service of the University of Southern Mississippi (USM) and the School of Polymers and High Performance Materials (SPHPM), MPI maintains a leadership position in advancing technology and workforce development within Mississippi. Leveraging the technical and scientific strengths of USM's School of Polymers & High Performance Materials and MPI, the Institute will continue its leadership in providing state-of-the art technical and scientific support to Mississippi's existing high-tech industry members and entrepreneurs. The Institute's strategic objectives and action plans will provide applied research and development, workforce development, technical service, product development, 3D printing, pilot manufacturing, and product commercialization to Mississippi polymer and materials science businesses, while continuing to support local, regional, and state economic development agencies' initiatives.

MPI's core focus areas and support programs include:

• Technical Service: Provide analytical and physical testing support for raw materials selection, problem solving, process improvements, product performance improvements, and product development. Expand capabilities required to effectively support new entrepreneurial activities and the rapidly expanding advanced composites industry. Continue to support and expand MPI's ISO 17025 scope of accredited services where needed by industrial clients.

• Client Interactions: Provide support services through interactions with clients at their locations, as well as at conferences and meetings around the state and country. Interactions with clients provide for opportunities for MPI staff learning in various manufacturing methods as well as clients to learn of new technical solutions to existing problems.

• Consultation: Provide consulting services to Mississippi's industry members regarding polymeric raw materials (bio-based and petroleum based thermosets and thermoplastics), polymer additives (stabilizers, processing aids, pigments, fillers, and reinforcing agents) and polymer processing methods and procedures.

• Workforce Training: Develop and implement key training programs for Mississippi industry employees including composite material overview and application, operator training for plastics processing, lean manufacturing techniques and innovation engineering. Lead the University of Southern Mississippi's lean manufacturing effort as an Innovate MEP Mississippi Center under the United States Department of Commerce's Manufacturing Extension Partnership.

• Product Development: Support the design, synthesis and commercialization of proprietary new products and provide state-of-theart 3D printing services. Provide technical and scientific assistance to the growth and success of polymeric materials use in commercially viable polymer industry applications. Support the new product development and commercialization activities of the entrepreneurial occupants of the National Advanced Materials Innovation & Commercialization Accelerator, as well as those of other high tech start-up companies across Mississippi.

• High School Polymer Science Programs: Provide assistance to the nine public, and one private, polymer science high school programs in Mississippi. Also, provide assistance to the development and establishment of new programs around the state. These programs provide a specialized, educated workforce for Mississippi companies, as well as source of interested students for further educational growth into community colleges and universities.

• Start-Up and Entrepreneurial Assistance: Provide assistance to existing small businesses, or start-ups, as well as new entrepreneurs. Services include 3D printing, CAD services, and technical support such as consultations. In addition, support services include attendance as start-up focused events such as "Start-Up Weekend" and interactions with existing small business and entrepreneurial efforts around the state.

• Economic Development: Provide support to state, regional, and local economic development initiatives targeting polymer, materials science, and other high-tech industry clients through presentations, tours, visits, seminars, and trade show activities. In addition, MPI will provide new business support services to the occupants of USM's National Advanced Materials Innovation & Commercialization Accelerator

FY19 Budget Request: Decision Unit - Recover FY 16 Appropriations (\$72,601) In order to maintain quality facilities. programming and staff, recovery of FY 2016 appropriated funds are requested.

#### Univ of Southern Mississippi - Mississippi Polymer Institute (271-00)

#### Name of Agency

Note: All expenditures recorded on this form must be totaled and said total must agree with the out-of-state travel amount indicated for FY 2017 on Form Mbr-1, line 1.A.2.b.

Employee's Name	Destination	Purpose	Travel Cost	Funding Source
BAYLEY,SARA	PTE/RESTON, VA	Conf/Semnr/Wkshp	572	
				LF- GENERATING
BAYLEY,SARA	PTE/RESTON, VA	Conf/Semnr/Wkshp	200	GENERAL/SE
				LF- GENERATING
BAYLEY,SARA	RESTON, VA	Conf/Semnr/Wkshp	691	GENERAL/SE LF-
				GENERATING
BAYLEY,SARA	RESTON, VA	Conf/Semnr/Wkshp	86	GENERAL/SE LF-
				GENERATING
BAYLEY,SARA	RESTON, VA	Conf/Semnr/Wkshp	96	LF-
				GENERATING
BUTTS,CECELIA	CHICAGO, IL	Conf/Semnr/Wkshp	1,233	LF-
				GENERATING
BUTTS,CECELIA	CHICAGO, IL	Conf/Semnr/Wkshp	74	GENERAL/SE LF-
				GENERATING
BUTTS,CECELIA	CHICAGO, IL	Conf/Semnr/Wkshp	122	
				LF- GENERATING
BUTTS,CECELIA	PTE/CHICAGO, IL	Conf/Semnr/Wkshp	387	
				LF- GENERATING
BUTTS,CECELIA	PTE/CHICAGO, IL	Conf/Semnr/Wkshp	2,250	
				LF- GENERATING
COCHRAN, ZACH	AUSTIN, TX	TRAINING	1,400	
				LF- GENERATING
COCHRAN,ZACH	AUSTIN, TX	Other	1,070	
eoeman,24	A00111, 1X	omer	1,070	LF-
			1.415	GENERATING
POSEY,KENNETH TY	ANAHIEM, CA	Conf/Semnr/Wkshp	1,415	GENERAL/SE LF-
				GENERATING
POSEY,KENNETH TY	ANAHIEM, CA	Conf/Semnr/Wkshp	80	GENERAL/SE LF-
				GENERATING
POSEY,KENNETH TY	ANAHIEM, CA	Conf/Semnr/Wkshp	516	
				LF- GENERATING
POSEY, KENNETH TY	ANAHIEM, CA	Conf/Semnr/Wkshp	1,035	
				LF- GENERATING
POSEY, KENNETH TY	ANAHIEM, CA	Conf/Semnr/Wkshp	254	
				GENERATING

#### Univ of Southern Mississippi - Mississippi Polymer Institute (271-00)

#### Name of Agency

Note: All expenditures recorded on this form must be totaled and said total must agree with the out-of-state travel amount indicated for FY 2017 on Form Mbr-1, line 1.A.2.b.

Employee's Name	Destination	Purpose	Travel Cost	Funding Source
POSEY,KENNETH TY	ANAHIEM, CA	Conf/Semnr/Wkshp	164	
				LF- GENERATING
POSEY, KENNETH TY	INDIANAPOLIS, IN	Business Meeting	1,298	
				GENERATING
POSEY, KENNETH TY	INDIANAPOLIS, IN	Business Meeting	80	GENERAL/SE LF-
				GENERATING
POSEY,KENNETH TY	INDIANAPOLIS, IN	Business Meeting	677	GENERAL/SE LF-
				GENERATING
POSEY,KENNETH TY	INDIANAPOLIS, IN	Business Meeting	340	LF-
				GENERATING
POSEY,KENNETH TY	INDIANAPOLIS, IN	Business Meeting	80	LF-
				GENERATING
POSEY, KENNETH TY	INDIANAPOLIS, IN	Business Meeting	959	GENERAL/SE LF-
				GENERATING
POSEY,KENNETH TY	INDIANAPOLIS, IN	Business Meeting	1,183	
				LF- GENERATING
POSEY,KENNETH TY	INDIANAPOLIS, IN	Business Meeting	225	GENERAL/SE
				LF- GENERATING
POSEY,KENNETH TY	INDIANAPOLIS, IN	Business Meeting	49	GENERAL/SE
				LF- GENERATING
POSEY,KENNETH TY	SALT LAKE CITY, UT	Business Meeting	460	GENERAL/SE LF-
				GENERATING
POSEY, KENNETH TY	SALT LAKE CITY, UT	Business Meeting	431	GENERAL/SE LF-
				GENERATING
POSEY,KENNETH TY	SALT LAKE CITY, UT	Business Meeting	135	GENERAL/SE
				LF- GENERATING
POSEY, KENNETH TY	SALT LAKE CITY, UT	Business Meeting	71	GENERAL/SE LF-
				GENERATING
THOMPSON, ROBERT B	INDIANAPOLIS, IN	Conf/Semnr/Wkshp	570	GENERAL/SE LF-
				GENERATING
THOMPSON, ROBERT B	INDIANAPOLIS, IN	Business Meeting	693	GENERAL/SE LF-
				GENERATING
THOMPSON, ROBERT B	INDIANAPOLIS, IN	Business Meeting	75	GENERAL/SE LF-
				GENERATING

#### Univ of Southern Mississippi - Mississippi Polymer Institute (271-00)

#### Name of Agency

Note: All expenditures recorded on this form must be totaled and said total must agree with the out-of-state travel amount indicated for FY 2017 on Form Mbr-1, line 1.A.2.b.

Employee's Name	Destination	Purpose	Travel Cost	Funding Source
THOMPSON, ROBERT B	INDIANAPOLIS, IN	Business Meeting	91	GENERAL/SE
				LF- GENERATING
THOMPSON, ROBERT B	PTE/ORLANDO, FL	Conf/Semnr/Wkshp	377	GENERAL/SE LF-
				GENERATING
THOMPSON, ROBERT B	PTE/ORLANDO, FL	Conf/Semnr/Wkshp	25	GENERAL/SE LF-
				GENERATING
THOMPSON, ROBERT B	ORLANDO, FL	Conf/Semnr/Wkshp	828	GENERAL/SE LF-
				GENERATING
THOMPSON, ROBERT B	ORLANDO, FL	Conf/Semnr/Wkshp	76	GENERAL/SE LF-
				GENERATING
THOMPSON, ROBERT B	ORLANDO, FL	Conf/Semnr/Wkshp	102	GENERAL/SE LF-
				GENERATING
THOMPSON, ROBERT B	NEW ORLEANS, LA	Conf/Semnr/Wkshp	928	GENERAL/SE LF-
				GENERATING
THOMPSON, ROBERT B	NEW ORLEANS, LA	Conf/Semnr/Wkshp	5	GENERAL/SE LF-
				GENERATING
THOMPSON, ROBERT B	NEW ORLEANS, LA	Conf/Semnr/Wkshp	259	GENERAL/SE LF-
				GENERATING
THOMPSON, ROBERT B	NEW ORLEANS, LA	Conf/Semnr/Wkshp	30	GENERAL/SE LF-
				GENERATING
TISACK, MONICA	NEW ORLEANS, LA	Conf/Semnr/Wkshp	895	GENERAL/SE LF-
				GENERATING
TISACK, MONICA	NEW ORLEANS, LA	Conf/Semnr/Wkshp	153	GENERAL/SE LF-
				GENERATING
TISACK, MONICA	NEW ORLEANS, LA	Conf/Semnr/Wkshp	123	GENERAL/SE
				LF- GENERATING
TISACK, MONICA	PTE/PHILADELPHIA, PA	Conf/Semnr/Wkshp	252	GENERAL/SE LF-
				GENERATING
TISACK, MONICA	WASHINGTON, DC	Other	224	GENERAL/SE LF-
				GENERATING
TISACK, MONICA	WASHINGTON, DC	Other	153	GENERAL/SE LF-
				GENERATING
TISACK, MONICA	WASHINGTON, DC	Other	30	GENERAL/SE LF-
				GENERATING

#### Univ of Southern Mississippi - Mississippi Polymer Institute (271-00)

Name of Agency

Note: All expenditures recorded on this form must be totaled and said total must agree with the out-of-state travel amount indicated for FY 2017 on Form Mbr-1, line 1.A.2.b.

Employee's Name	Destination	Purpose	<b>Travel Cost</b>	Funding Source
-----------------	-------------	---------	--------------------	----------------

Total Out of State Cost

\$ 23,522

# FEES, PROFESSIONAL AND OTHER SERVICES

# Univ of Southern Mississippi - Mississippi Polymer Institute (271-00)

TYPE OF FEE AND NAME OF VENDOR	Retired w/ PERS	(1) Actual Expenses FY Ending June 30, 2017	(2) Estimated Expenses FY Ending June 30, 2018	(3) Requested Expenses FY Ending June 30, 2019	Fund Source
5700 IB Cont Svcs Professional					
USM/Internal Billing					
Comp. Rate: 600 per invoice	no	600			
Total 5700 IB Cont Svcs Professional		600			
5770 Laboratory and Testing Fee					
University of Tennessee/Analysis of Samples					
Comp. Rate: 500 per analysis	No	1,500			N/A
USM/Internal Billing					
Comp. Rate: 906 per testing	No	6,344			N/A
Total 5770 Laboratory and Testing Fee		7,844			
5790 Other Professional Fees and Svcs					
Complete Environmental LLC/Trash Disposal					
Comp. Rate: 300 per service	No	300			N/A
Global Instrumentation Services/Calibration Services					
Comp. Rate: 5170 per calibration	No	10,340			N/A
USM/Internal Billing					
Comp. Rate: -2218 per work order	No	(6,656)			N/A
Total 5790 Other Professional Fees and Svcs		3,984			
GRAND TOTAL		12,428			ן

#### VEHICLE PURCHASE DETAILS

Univ of Southern Mississippi - Mississippi Polymer Institute (271-00)

Name of Agency

Year Model

Person(s) Assigned To

Vehicle Purpose/Use

ReplacementFY2019Or New?Req. Cost

TOTAL VEHICLE REQUEST

#### VEHICLE INVENTORY AS OF JUNE 30, 2017

Univ of Southern Mississippi - Mississippi Polymer Institute (271-00)

Vehicle		Model	Madal	Demon(c) Assigned To	Drymoge/Lize	Teg Number	Mileage on	Average Miles	Replacemen	nt Proposed
Туре	Vehicle Description	Year	Year Model	Person(s) Assigned To	Purpose/Use	Tag Number	6-30-2017	per Year	FY2018	FY2019

# VEHICLE POOL MEMBER LIST 2019 BUDGET REQUEST

Univ of Southern Mississippi - Mississippi Polymer Institute (271-00)

Name of Agency

See Hattiesburg MBR

#### PRIORITY OF DECISION UNITS FISCAL YEAR 2019

Univ of Southern Mississippi - Mississippi Polymer Institute (271-00)

Name of Agency

Program	Decision Unit	Object	Amount

#### Priority #1

=

Program # 1: Research

Recover FY 2016 State Appropriations

Salaries	42,601
Contractual	15,000
Commodities	15,000
Totals	72,601
General Funds	72,601

#### CAPITAL LEASES

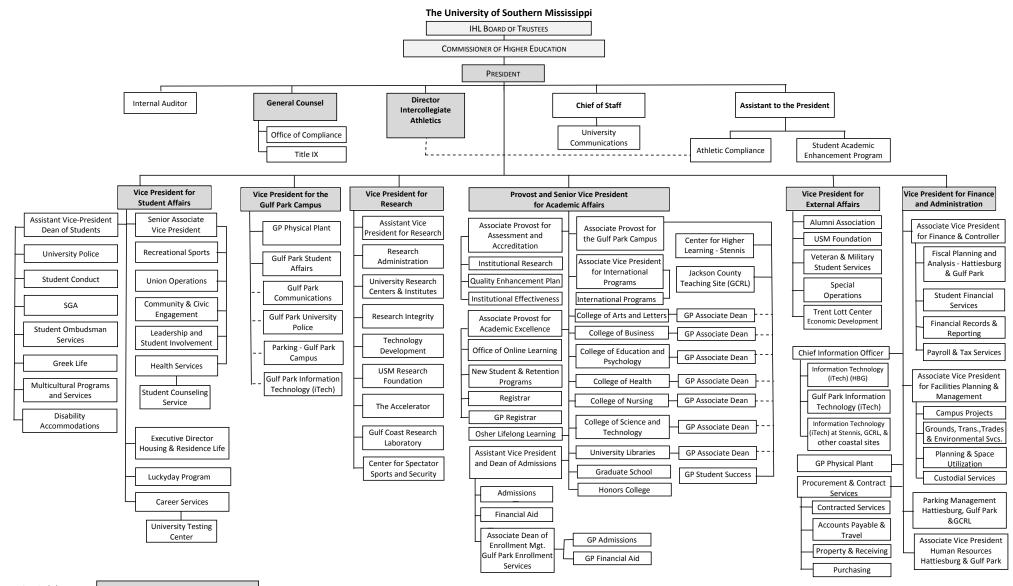
Univ of Southern Mississippi - Mississippi Polymer Institute (271-00)

						Amount of Each Payment			Т	otal of Payme	nts To Be Mad	e		
	Original	Original No. of	No. of Months	Last		A	ctual FY 201	7	Est	timated FY 20	18	Re	quested FY 20	)19
VENDOR/ ITEM LEASED	Date of Lease	Months of Lease	Remaining on 6-30-17	Payment Date	Interest Rate	Principal	Interest	Total	Principal	Interest	Total	Principal	Interest	Total

# Summary of 3% General Fund Program Reduction to FY 2018 Appropriated Funding by Major Object

Univ of Southern Mississippi - Mississippi Polymer Institute (271-00)

Major Object	FY2018 General Fund Reduction	EFFECT ON FY2018 STATE SUPPORT SPECIAL FUNDS	EFFECT ON FY2018 FEDERAL FUNDS	EFFECT ON FY2018 OTHER SPECIAL FUNDS	TOTAL 3% REDUCTIONS
SALARIES, WAGES, FRINGE	(17,628)				(17,628)
TRAVEL					
CONTRACTUAL					
COMMODITIES					
OTHER THAN EQUIPMENT					
EQUIPMENT					
VEHICLES					
WIRELESS COMM. DEVS.					
SUBSIDIES, LOANS, ETC					
TOTALS	(17,628)				(17,628)



Updated 8/5/2016: IR Shaded boxes indicate Executive Cabinet.

#### BOARD OF TRUSTEES OF STATE INSTITUTIONS OF HIGHER LEARNING STATE OF MISSISSIPPI

#### Schedule A Salaries and Wages

Agency: Unversity of Southern Mississippi - Mississippi Polymer Institute (271-00)

	Actual Exp	penses	Estimated E	Expenses	Require	ed for
	FY End	ding	FY En	ding	FY En	ding
	30-Jur	-17	30-Jur	า-18	30-Ju	n-19
CURRENT POSITIONS:	FTE	Dollars	FTE	Dollars	FTE	Dollars
1000 - Salaries	0.00	0	0.00	0	0.00	0
1100 - Exec, Admin & Managerial	0.00	0	0.00	0	0.00	0
1200 - Faculty	0.00	0	0.00	0	0.00	0
9 month	0.00	0	0.00	0	0.00	0
12 month	1.00	19,468	1.00	23,361	1.00	23,361
Other	0.00	<u>0</u>	0.00	<u>0</u>	0.00	<u>0</u>
Total Faculty	1.00	19,468	1.00	23,361	1.00	23,361
1300 - Professional Non-faculty	4.00	296,607	4.00	374,998	4.00	374,998
2200 - Faculty	0.00	0	0.00	0	0.00	0
2300 -Professional Non-faculty	0.00	0	0.00	0	0.00	0
2500 - Technical & Paraprofessional	2.00	57,956	2.00	65,700	2.00	65,700
1600 - Skilled Crafts	0.00	0	0.00	0	0.00	0
1700 - Services/Maintenance	0.00	0	0.00	0	0.00	0
1800 - Students	<u>0.00</u>	<u>0</u>	0.00	<u>0</u>	0.00	<u>0</u>
TOTAL	7.00	374,031	7.00	464,059	7.00	464,059

#### NEW POSITIONS REQUIRED FOR FY 2019:

1100 - Exec, Admin & Managerial
1200 - Faculty
9 month
12 month
Other
1300 - Professional Non-faculty
1400 - Clerical and Secretarial
1500 - Technical & Paraprofessional
1600 - Skilled Crafts
1700 - Services/Maintenance
1800 - Students
TOTAL

#### PROMOTIONS, REALIGNMENTS, RECLASSIFICATIONS FOR FY 2019:


1100 - Exec, Admin & Managerial 1200 - Faculty 9 month 12 month Other 1300 - Professional Non-faculty


1400 - Clerical and Secretarial

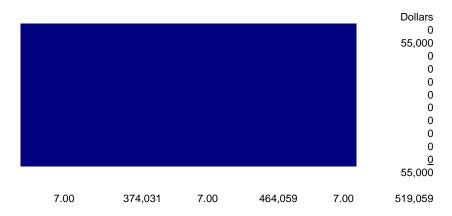
- 1500 Technical & Paraprofessional
- 1600 Skilled Crafts
- 1700 Services/Maintenance
- 1800 Students

TOTAL

**GRAND TOTAL Salaries and Wages** 







#### BOARD OF TRUSTEES OF STATE INSTITUTIONS OF HIGHER LEARNING STATE OF MISSISSIPPI

Schedule A-1 Fringe Benefits Agency: Unversity of Southern Mississippi - Mississippi Polymer Institute (271-00)

	Actual Expenses FY Ending 30-Jun-17	Estimated Expenses FY Ending 30-Jun-18	Continuation Required for FY Ending 30-Jun-19
CURRENT POSITIONS:			
<ul> <li>3910 - Employees' Retirement Matching</li> <li>3920 - FICA Matching</li> <li>3930 - Workers' Compensation</li> <li>3940 - Health Insurance Contribution</li> <li>3950 - Group Life Insurance</li> <li>3960 - Civil Service (Agriculture Units)</li> <li>3970 - Unemployment Tax</li> <li>3980 - Remission of Fees</li> <li>3998-Fringe Transfers</li> <li>TOTAL Fringe Benefits for Continuing Employees</li> </ul>	58,910 27,736 2,618 21,862 262 0 540 0 <u>0</u> 111,928	65,142 29,605 2,984 24,922 298 0 615 0 123,566	65,142 29,605 2,984 24,922 298 0 615 0 123,566
ESTIMATED FRINGE BENEFITS REQUIRED FOR NEW POSITIONS FOR FY 2019:			
<ul> <li>3910 - Employees' Retirement Matching</li> <li>3920 - FICA Matching</li> <li>3930 - Workers' Compensation</li> <li>3940 - Health Insurance Contribution</li> <li>3950 - Group Life Insurance</li> <li>3960 - Civil Service (Agriculture Units)</li> <li>3970 - Unemployment Tax</li> <li>3980 - Remission of Fees</li> <li>TOTAL Fringe Benefits for New Positions</li> </ul> FRINGE BENEFITS FOR PROMOTIONS,			0 0 0 0 0 0 0 0 0 0
REALIGNMENTS, RECLASSIFICATIONS FOR FY 2019: 3910 - Employees' Retirement Matching			8,601
<ul> <li>3920 - FICA Matching</li> <li>3930 - Workers' Compensation</li> <li>3940 - Health Insurance Contribution</li> <li>3950 - Group Life Insurance</li> <li>3960 - Civil Service (Agriculture Units)</li> <li>3970 - Unemployment Tax</li> <li>3980 - Remission of Fees</li> <li>TOTAL Fringe Benefits for Promotions, etc.</li> </ul>			5,500 1,500 1,000 500 0 500 <u>0</u> 17,601
GRAND TOTAL Fringe Benefits	111,928	123,566	141,167
SUBTOTAL SALARIES, WAGES & FRINGE BENEFITS LESS VACANCY RATE TOTAL SALARIES, WAGES & FRINGE BENEFITS	485,959 <u>NA</u> 485,959	587,625 <u>0</u> 587,625	660,226 <u>0</u> 660,226

#### Agency Revenue Source Report - FY17 Data As Required by HB 831, 2015 Legislative Session And SB 2387, 2016 Legislative Session

Agency Name	University of Southern Mississippi, Mississippi Polymer Institute
Budget Year	2017
State Support Sources General Funds	Amount Received 605,322
State Support Special Funds Education Enhancement Funds Health Care Expendable Funds Tobacco Control Funds Capital Expense Funds Budget Contingency Funds Working Cash Stabilization Reserve Funds	Amount Received
<u>Special Funds</u> Sample Special Fund #1 Sample Special Fund #2 Add Rows for Additional Special Funds	Amount Received
List all Federal Funds as its most specific le	vel, such as an office or division, not the federal department.
Federal Funds	Amount Received Action or results promised in order to receive funds
Sample Federal Fund #1	Fund Summaries should be available October 1, 2017.
Sample Federal Fund #2	
Description of any Maintenance of Effort a	greements entered into with any
federal agency or subdivision thereof	

Add Rows for Additional Special Funds

Revenue from Tax, Fine or Fee Assessed Sample Tax, Fine, Fee #1 Amount Assessed N/A Copy Entire Section to Add New Item Amount Collected Fund Summaries should be available October 1, 2017. Board Policy # 702.03 , Approval of Tuition, Fees, and other student charges Authority to Collect N/A Method of Determining Assessment Board Policy # 702.03 , Approval of Tuition, Fees, and other student charges Method of Collection Amt. & Purpose for which Expended Amount Purpose Fund Summaries should be available October 1, 2017.

I
Ī
I
Ī
Ī
Ī
Ī

Amount Transferred to General Fund Authority for Transfer to General Fund Amount Transferred to Another Entity Authority for Transfer to Other Entity Name of Other Entity Fiscal Year-Ending Balance