BUDGET REQUEST FOR FISCAL YEAR ENDING JUNE 30, 2020

443-00

AGENCY	ADDRI	ESS			CHIEF EXECUTIVE OF	FICER
		Actual Expenses June 30,2018	Estimated Expenses June 30,2019	Requested For June 30,2020	Requested Over/(Un	der) Estimated
I. A. PERSONAL SERVICES		June 30,2010	Suite 30,2017	June 30,2020	AMOUNT	PERCENT
1. Salaries, Wages & Fringe Benefits (Base)		5,228,493	5,969,259	6,747,572		
a. Additional Compensation						
b. Proposed Vacancy Rate (Dollar Amount)				121,821		
c. Per Diem						
Total Salaries, Wages & Fringe Benefits		5,228,493	5,969,259	6,625,751	656,492	11.009
2. Travel a. Travel & Subsistence (In-State)		44,756	57,988	57,988		
b. Travel & Subsistence (Out-Of-State)		21,023	24,855	24,855		
c. Travel & Subsistence (Out-Of-Country)		,	,	,		
Total Travel		65,779	82,843	82,843		
B. CONTRACTUAL SERVICE S (Schedule B	6)					
a. Tuition, Rewards & Awards b. Communications, Transportation & Utilities		5,209 754,663	1,580 802,600	1,000 852,700	(580) 50,100	(36.71%)
c. Public Information		4,706	4,706	5,000	294	6.25
d. Rents		(77,471)	52,500	52,500		0.20
e. Repairs & Service		286,646	288,162	288,162		
f. Fees, Professional & Other Services		17,081	19,581	18,563	(1,018)	(5.20%
g. Other Contractual Services		1,544,420	1,143,566	1,384,580	241,014	21.089
h. Data Processing		2,444	2,392	3,000	608	25.429
i. Other		1,120	1,428	1,000	(428)	(29.97%
Total Contractual Services		2,538,818	2,316,515	2,606,505	289,990	12.52%
C. COMMODITIES (Schedule C)		102.070	221.205	250.015	20.520	12.02
a. Maintenance & Construction Materials & Supp b. Printing & Office Supplies & Materials	blies	<u>183,978</u> 26,304	<u>321,386</u> 22,131	<u>360,016</u> 25,000	<u>38,630</u> 2,869	12.029
c. Equipment, Repair Parts, Supplies & Accessor	ies	178,822	239,785	250,000	10,215	4.269
d. Professional & Scientific Supplies & Materials		47,034	65,000	65,000	10,210	1120
e. Other Supplies & Materials		460,449	345,770	294,056	(51,714)	(14.96%
Total Commodities		896,587	994,072	994,072		
D. CAPITAL OUTLAY			10.000	10.000		
1. Total Other Than Equipment (Schedu 2. Equipment (Schedule D-2)	le D-1)	9,627	10,000	10,000		
b. Road Machinery, Farm & Other Working	g Equipment					
c. Office Machines, Furniture, Fixtures & E	quipment					
d. IS Equipment (Data Processing & Teleco	mmunications)					
e. Equipment - Lease Purchase						
f. Other Equipment		83,521	214,771	214,771		
Total Equipment (Schedule D-2)		83,521	214,771	214,771		
3. Vehicles (Schedule D-3)	4					
4. Wireless Comm. Devices (Schedule D- E. SUBSIDIES, LOANS & GRANTS (Schedul	· · · · · · · · · · · · · · · · · · ·	259,091	296,821	296,821		
FOTAL EXPENDITURES		9,081,916	9,884,281	10,830,763	946,482	9.58%
II. BUDGET TO BE FUNDED AS FOLLOWS:		,,,,,,,,,,,,,,,,,,,,,,,,,,,,,,,,,,,,,,,	,,	10,000,700	, 10,102	,,,,,,,,,,,,,,,,,,,,,,,,,,,,,,,,,,,,,,,
Cash Balance-Unencumbered						
General Fund Appropriation (Enter General Fund Lapse	Below)	7,578,009	7,822,299	8,768,781	946,482	12.109
State Support Special Funds		142,782	142,782	142,782		
Federal Funds Other Special Funds (Specify)						
Tuition		401,485	405,700	405,700		
Other		959,640	1,513,500	1,513,500		
Less: Estimated Cash Available Next Fiscal Period						
TOTAL FUNDS (equals Total Expenditures ab	ove)	9,081,916	9,884,281	10,830,763	946,482	9.58%
GENERAL FUND LAPSE		, ,	, , , ,	, ,	, , ,	
III: PERSONNEL DATA Number of Positions Authorized in Appropriation Bill	a.) Perm Full	79	98	98		
	b.) Perm Part					
	c.) T-L Full					
	d.) T-L Part					
Average Annual Vacancy Rate (Percentage)	a.) Perm Full	0.02	0.02	0.02		
	b.) Perm Part c.) T-L Full					
	d.) T-L Part					
Approved by: Dr. Rodney D. Bennett		S1	ibmitted by: Lynn	Smith	Data : 7/25/2018	3 11:46 AM
Official of Board or Com		50			Date :	

Page	1
------	---

Name of Agency : Univ of Southern Mississippi - Gulf Coast Research Lab % of FY 2020 % of FY 2018 % of % of FY 2019 % of % of **Specify Funding Sources** Actual Amount Line Total Estimated Line Total Requested Line Total As Shown Below Item Budget Budget Amount Budget Amount Item Item 91.79% 1. General 79.14% 4,799,264 4,723,999 5,380,491 81.21% State Support Special (Specify) 2. Budget Contingency Fund 3. Education Enhancement Fund 71,709 1.37% 86,228 1.44% 86,228 1.30% 4. Health Care Expendable Fund 5. Tobacco Control Fund 6. Capital Expense Fund 7. Working Cash Stabilization Reserve Fund 8. Federal Other Special (Specify) 9. Tuition 214,154 4.10% 245,008 4.10% 245,008 3.70% 10. Other 143,366 2.74% 914,024 15.31% 914,024 13.80% 11. 12. **Total Salaries** 5,228,493 57.57% 5,969,259 60.39% 6,625,751 61.18% 50.853 77.31% 65 561 79.14% 65 561 79.14% 1. General State Support Special (Specify) 2. Budget Contingency Fund 3. Education Enhancement Fund 902 1.37% 1,197 1.44% 1,197 1.44% 4. Health Care Expendable Fund 5. Tobacco Control Fund 6. Capital Expense Fund 7. Working Cash Stabilization Reserve Fund 8. Federal Other Special (Specify) 9. Tuition 2,695 3,400 4.10% 3,400 4.10% 4.10% 10. Other 11,329 17.22% 12,685 15.31% 12,685 15.31% 11. 12. **Total Travel** 65,779 0.72% 82.843 0.84% 82,843 0.76% 77.31% 79.14% 2,123,252 1. General 1,962,737 1,833,262 81.46% State Support Special (Specify) 2. Budget Contingency Fund 3. Education Enhancement Fund 34.820 1.37% 33.463 1.44% 33.463 1.28% 4. Health Care Expendable Fund 5. Tobacco Control Fund 6. Capital Expense Fund 7. Working Cash Stabilization Reserve Fund 8. Federal Other Special (Specify) 9. Tuition 103,988 4.10% 95,081 4.10% 95,081 3.65% 17.22% 354,709 13.61% 10. Other 437,273 354,709 15.31% 11. 12. 24.07% 27.95% **Total Contractual** 2,538,818 2,316,515 23.44% 2,606,505 693,143 77.31% 786,696 79.14% 786,696 79.14% 1. General State Support Special (Specify) 2. Budget Contingency Fund 3. Education Enhancement Fund 12,297 1.37% 14,360 1.44% 14,360 1.44% 4. Health Care Expendable Fund 5. Tobacco Control Fund 6. Capital Expense Fund 7. Working Cash Stabilization Reserve Fund 8. Federal Other Special (Specify) 9. Tuition 36,723 4.10% 40,802 4.10% 40,802 4.10% 10. Other 154,424 17.22% 152,214 15.31% 152,214 15.31% 11. 12 9.87% **Total Commodities** 896.587 994,072 10.06% 994.072 9.18%

Page 2

Specify Funding Sources As Shown Below	FY 2018 Actual Amount	% of Line Item	% of Total Budget	FY 2019 Estimated Amount	% of Line Item	% of Total Budget	FY 2020 Requested Amount	% of Line Item	% of Total Budge
1. General State Support Special (Specify)	7,443	77.31%		7,914	79.14%		7,914	79.14%	
2. Budget Contingency Fund									1
3. Education Enhancement Fund	132	1.37%	_	144	1.44%		144	1.44%	
4. Health Care Expendable Fund									
5. Tobacco Control Fund						-			
6. Capital Expense Fund			-			_			
7. Working Cash Stabilization Reserve Fund			-			-			
			-						
B. Federal Other Special (Specify) Other Special (Specify)	394	4.09%		411	4.11%	-	411	4.11%	1
10. Other	1,658	17.22%		1,531	15.31%	_	1,531	15.31%	
11.	1,000	17.2270		1,001	15.5170	-	1,551	10.0170	
12.									
Fotal Capital Other Than Equipment	9,627		0.11%	10,000		0.10%	10,000		0.
General State Support Special (Specify)	64,569	77.31%		169,967	79.14%		169,967	79.14%	
2. Budget Contingency Fund									
3. Education Enhancement Fund	1,145	1.37%		3,102	1.44%		3,102	1.44%	
Health Care Expendable Fund									1
. Tobacco Control Fund			-			_			
. Capital Expense Fund						_			
7. Working Cash Stabilization Reserve Fund			-			-			
) Te de sel						-			
Cher Special (Specify) Cher Special (Specify)	3,422	4.10%		8,816	4.10%		8,816	4.10%	
0. Other	14,385	17.22%		32,886	15.31%	-	32,886	15.31%	
11.				,		-	,		
12.			_						
Fotal Capital Equipment	83,521		0.92%	214,771		2.17%	214,771		1.
1. General									
State Support Special (Specify)									
			-						
2. Budget Contingency Fund			_						
2. Budget Contingency Fund 3. Education Enhancement Fund									
2. Budget Contingency Fund 3. Education Enhancement Fund 4. Health Care Expendable Fund									
Budget Contingency Fund Education Enhancement Fund Health Care Expendable Fund Tobacco Control Fund									
Budget Contingency Fund Education Enhancement Fund Health Care Expendable Fund Tobacco Control Fund Capital Expense Fund									
Budget Contingency Fund Education Enhancement Fund Health Care Expendable Fund Tobacco Control Fund Capital Expense Fund Working Cash Stabilization Reserve Fund									
Budget Contingency Fund Education Enhancement Fund Health Care Expendable Fund Tobacco Control Fund Capital Expense Fund Working Cash Stabilization Reserve Fund Bederal Other Special (Specify)									
Budget Contingency Fund Education Enhancement Fund Health Care Expendable Fund Tobacco Control Fund Capital Expense Fund Working Cash Stabilization Reserve Fund Bederal Other Special (Specify)									
Budget Contingency Fund Education Enhancement Fund Health Care Expendable Fund Tobacco Control Fund Capital Expense Fund Working Cash Stabilization Reserve Fund Federal Other Special (Specify) Other									
Budget Contingency Fund Education Enhancement Fund Health Care Expendable Fund Tobacco Control Fund Capital Expense Fund Working Cash Stabilization Reserve Fund Gederal Other Special (Specify) Other 1.									
. Budget Contingency Fund . Education Enhancement Fund . Health Care Expendable Fund . Tobacco Control Fund . Capital Expense Fund . Working Cash Stabilization Reserve Fund . Federal Other Special (Specify) . Tuition 0. Other 1.									
Budget Contingency Fund Education Enhancement Fund Health Care Expendable Fund Tobacco Control Fund Capital Expense Fund Working Cash Stabilization Reserve Fund Federal Other Special (Specify) Tuition Other 1. 2.									
2. Budget Contingency Fund 3. Education Enhancement Fund 4. Health Care Expendable Fund 5. Tobacco Control Fund 5. Capital Expense Fund 7. Working Cash Stabilization Reserve Fund 8. Federal Other Special (Specify) 9. Tuition 1. 0. Other 1. 2. Fotal Vehicles 1. General									
. Budget Contingency Fund . Education Enhancement Fund . Health Care Expendable Fund . Tobacco Control Fund . Capital Expense Fund . Working Cash Stabilization Reserve Fund . Federal Other Special (Specify) . Tuition 0. Other 1. 2. Cotal Vehicles 1. General State Support Special (Specify)									
Budget Contingency Fund Education Enhancement Fund Health Care Expendable Fund Tobacco Control Fund Capital Expense Fund Working Cash Stabilization Reserve Fund Other Special (Specify) Tuition Other Cother Cother State Support Special (Specify)									
2. Budget Contingency Fund 3. Education Enhancement Fund 4. Health Care Expendable Fund 5. Tobacco Control Fund 5. Tobacco Control Fund 7. Working Cash Stabilization Reserve Fund 7. Working Cash Stabilization Reserve Fund 8. Federal Other Special (Specify) 9. Tuition 9. Other 1. 2. Fotal Vehicles 1. GeneralState Support Special (Specify) 2. Budget Contingency Fund 8. Education Enhancement Fund									
Budget Contingency Fund Education Enhancement Fund Health Care Expendable Fund Tobacco Control Fund Capital Expense Fund Working Cash Stabilization Reserve Fund Verking Cash Stabilization Reserve Fund Federal Other Special (Specify) Other Cotal Vehicles General State Support Special (Specify) Budget Contingency Fund Education Enhancement Fund Health Care Expendable Fund									
Budget Contingency Fund Education Enhancement Fund Health Care Expendable Fund Tobacco Control Fund Capital Expense Fund Working Cash Stabilization Reserve Fund Working Cash Stabilization Reserve Fund Other Special (Specify) Other Other Cother State Support Special (Specify) State Support Special (Specify) Budget Contingency Fund Education Enhancement Fund Health Care Expendable Fund Tobacco Control Fund									
Budget Contingency Fund Education Enhancement Fund Health Care Expendable Fund Tobacco Control Fund Capital Expense Fund Other Special (Specify) Other Other Other Cother State Support Special (Specify) Budget Contingency Fund State Support Special (Specify) Budget Contingency Fund Education Enhancement Fund Health Care Expendable Fund Copital Expense Fund									
Budget Contingency Fund Education Enhancement Fund Health Care Expendable Fund Tobacco Control Fund Capital Expense Fund Working Cash Stabilization Reserve Fund General Other Other Cotal Vehicles State Support Special (Specify) Budget Contingency Fund Education Enhancement Fund Health Care Expendable Fund Tobacco Control Fund Capital Expense Fund									
2. Budget Contingency Fund 3. Education Enhancement Fund 4. Health Care Expendable Fund 5. Tobacco Control Fund 5. Capital Expense Fund 7. Working Cash Stabilization Reserve Fund 8. Federal Other Special (Specify) 0. Other 1. 2. Fotal Vehicles 1. General State Support Special (Specify) 2. Budget Contingency Fund 3. Education Enhancement Fund 4. Health Care Expendable Fund 5. Tobacco Control Fund 5. Capital Expense Fund 7. Working Cash Stabilization Reserve Fund 3. Federal Other Special (Specify)									
2. Budget Contingency Fund 3. Education Enhancement Fund 4. Health Care Expendable Fund 5. Tobacco Control Fund 5. Capital Expense Fund 7. Working Cash Stabilization Reserve Fund 8. Federal Other Special (Specify) 9. Tuition 1. 2. Fotal Vehicles 1. GeneralState Support Special (Specify) 2. Budget Contingency Fund 3. Education Enhancement Fund 4. Health Care Expendable Fund 5. Tobacco Control Fund 5. Capital Expense Fund 7. Working Cash Stabilization Reserve Fund 7. Working Cash									
Budget Contingency Fund Education Enhancement Fund Health Care Expendable Fund Tobacco Control Fund Capital Expense Fund Working Cash Stabilization Reserve Fund Other Special (Specify) Tuition Other State Support Special (Specify) Budget Contingency Fund Education Enhancement Fund Health Care Expendable Fund Capital Expense Fund State Support Special (Specify) Budget Contingency Fund Education Enhancement Fund Health Care Expendable Fund Capital Expense Fund Working Cash Stabilization Reserve Fund Second Stabilization Reserve Fund Working Cash Stabilization Reserve Fund Other Special (Specify) Ductor									
2. Budget Contingency Fund 3. Education Enhancement Fund 4. Health Care Expendable Fund 5. Tobacco Control Fund 5. Capital Expense Fund 7. Working Cash Stabilization Reserve Fund 8. Federal Other Special (Specify) 9. Tuition 1. 0. Other 1. 0. Other 1. 0. 0. Other 1. 0. 0. Other 1. 0. 0. Other 1. 0. 0. 0. 0. 0. 0. 0. 0. 0. 0. 0. 0. 0.									

Name of Agency : <u>Univ of Southern Mississippi - Gulf Coast Research Lab</u>

Specify Funding Sources As Shown Below	FY 2018 Actual Amount	% of Line Item	% of Total Budget	FY 2019 Estimated Amount	% of Line Item	% of Total Budget	FY 2020 Requested Amount	% of Line Item	% of Total Budget
1. General State Support Special (Specify)				234,900	79.14%		234,900	79.14%	
2. Budget Contingency Fund									
3. Education Enhancement Fund	21,777	8.41%		4,288	1.44%		4,288	1.44%	
4. Health Care Expendable Fund									
5. Tobacco Control Fund]
6. Capital Expense Fund									1
7. Working Cash Stabilization Reserve Fund									-
8. Federal Other Special (Specify)						ĺĺĺ			
9. Tuition	40,109	15.48%		12,182	4.10%		12,182	4.10%	
10. Other	197,205	76.11%		45,451	15.31%		45,451	15.31%	
11.									
12.									
Total Subsidies	259,091		2.85%	296,821		3.00%	296,821		2.74%
1. General State Support Special (Specify)	7,578,009	83.44%		7,822,299	79.14%		8,768,781	80.96%	-
2. Budget Contingency Fund			-						-
3. Education Enhancement Fund	142,782	1.57%		142,782	1.44%		142,782	1.32%	-
4. Health Care Expendable Fund									4
5. Tobacco Control Fund					-				4
6. Capital Expense Fund									
7. Working Cash Stabilization Reserve Fund									
8. Federal Other Special (Specify)									
9. Tuition	401,485	4.42%		405,700	4.10%		405,700	3.75%	-
10. Other	959,640	10.57%		1,513,500	15.31%		1,513,500	13.97%	
11.									
12.									

Univ of Southern Mississippi - Gulf Coast Research Lab (443-00)

Name of Agency

S. STATE SUPPORT SPECIAL FUNDS		(1) Actual Revenues	(2) Estimated Revenues	(3) Requested Revenues
Source (Fund Number)	Detailed Description of Source	FY 2018	FY 2019	FY 2020
Budget Contingency Fund	BCR - Budget Contingency Fund			
Education Enhancement Fund	EEF - Education Enhancement Fund	142,782	142,782	142,782
Health Care Expendable Fund	HCEF - Health Care Expendable Fund			
Tobacco Control Fund	TCF - Tobacco Control Fund			
Capital Expense Fund	CEF - Capital Expense Fund			
Working Cash Stabilization Reserve Fund	WCSRF - Working Cash Stabilization Reserve Fund			
	State Support Special Fund TOTAL	142,782	142,782	142,782
STATE SUPPORT SPECIAL FUND LAPS	SE			

A. FEDERAL FUNDS * Source (Fund Number)	Detailed Description of Source	Percentage Match Requirement FY 2019 FY 2020	(1) Actual Revenues FY 2018	(2) Estimated Revenues FY 2019	(3) Requested Revenues FY 2020
	Cash Balance-Unencumbered				
	Federal Fund TOTAL				

B. OTHER SPECIAL FUNDS (NON-FED'L) Source (Fund Number)	Detailed Description of Source	(1) Actual Revenues FY 2018	(2) Estimated Revenues FY 2019	(3) Requested Revenues FY 2020
	Cash Balance-Unencumbered			
Tuition ()		401,485	405,700	405,700
Other ()		959,640	1,513,500	1,513,500
	Other Special Fund TOTAL	1,361,125	1,919,200	1,919,200

SECTIONS S + A + B TOTAL	1,503,907	2,061,982	2,061,982

C. TREASURY FUND/BANK ACCOUNTS *			(1)	(2)	(3)
ACCOUNTS*	Fund/Account		Reconciled Balance	Balance	Balance
Name of Fund/Account	Number	Name of Bank (If Applicable)	as of 6/30/18	as of 6/30/19	as of 6/30/20
See HB MBR					

* Any non-federal funds that have restricted uses must be identified and narrative of restrictions attached.

NARRATIVE OF SPECIAL FUNDS DETAIL AND TREASURY FUND/BANK ACCOUNTS

Univ of Southern Mississippi - Gulf Coast Research Lab (443-00)

Name of Agency

STATE SUPPORT SPECIAL FUNDS

1. Educational Enhancement Funds (EEF) - These funds are appropriated to K-12 and higher education based on \$.01 cent of every \$1.00 of sales tax revenue.

FEDERAL FUNDS

N/A

OTHER SPECIAL FUNDS

1. Tuition and fees charged to resident and nonresident students who attend the University represent a self-generated source

of special funding

2. Facilities and Administrative cost recovery from various grants and contracts is another source of "other special funds".

TREASURY FUND / BANK

See USM-HB MBR for bank account information.

Univ of Southern Mississippi - Gulf Coast Research Lab (443-00)

Name of Agency

Program

			FY 2018 Actual		
-	(1)	(2)	(3)	(4)	(5)
	General	State Support Special	Federal	Other Special	Total
Salaries,Wages & Fringe	4,799,264	71,709		357,520	5,228,493
Travel	50,853	902		14,024	65,779
Contractual Services	1,962,737	34,820		541,261	2,538,818
Commodities	693,143	12,297		191,147	896,587
Other Than Equipment	7,443	132		2,052	9,627
Equipment	64,569	1,145		17,807	83,521
Vehicles					
Wireless Communication Devices					
Subsidies, Loans & Grants		21,777		237,314	259,091
Total	7,578,009	142,782		1,361,125	9,081,916
No. of Positions (FTE)	61.00			18.00	79.00

	FY 2019 Estimated								
	(6)	(7)	(8)	(9)	(10)				
	General	State Support Special	Federal	Other Special	Total				
Salaries,Wages & Fringe	4,723,999	86,228		1,159,032	5,969,259				
Travel	65,561	1,197		16,085	82,843				
Contractual Services	1,833,262	33,463		449,790	2,316,515				
Commodities	786,696	14,360		193,016	994,072				
Other Than Equipment	7,914	144		1,942	10,000				
Equipment	169,967	3,102		41,702	214,771				
Vehicles									
Wireless Communication Devices									
Subsidies, Loans & Grants	234,900	4,288		57,633	296,821				
Total	7,822,299	142,782		1,919,200	9,884,281				
No. of Positions (FTE)	78.00			20.00	98.00				

	FY 2020 Increase/Decrease for Continuation							
	(11)	(12)	(13)	(14)	(15)			
	General	State Support Special	Federal	Other Special	Total			
Salaries,Wages & Fringe								
Travel								
Contractual Services								
Commodities								
Other Than Equipment								
Equipment								
Vehicles								
Wireless Communication Devices								
Subsidies, Loans & Grants								
Total								
No. of Positions (FTE)								

Univ of Southern Mississippi - Gulf Coast Research Lab (443-00)

Name of Agency

SUMMARY OF ALL PROGRAMS Program

	FY 2020 Expansion/Reduction of Existing Activities						
	(16)	(17)	(18)	(19)	(20)		
	General	State Support Special	Federal	Other Special	Total		
Salaries,Wages & Fringe	656,492				656,492		
Travel							
Contractual Services	289,990				289,990		
Commodities							
Other Than Equipment							
Equipment							
Vehicles							
Wireless Communication Devices							
Subsidies, Loans & Grants							
Total	946,482				946,482		
No. of Positions (FTE)							

	FY 2020 New Activities (*)						
	(21)	(22)	(23)	(24)	(25)		
	General	State Support Special	Federal	Other Special	Total		
Salaries, Wages & Fringe							
Travel							
Contractual Services							
Commodities							
Other Than Equipment							
Equipment							
Vehicles							
Wireless Communication Devices							
Subsidies, Loans & Grants							
Total							
No. of Positions (FTE)							

	FY 2020 Total Request					
-	(26)	(27)	(28)	(29)	(30)	
	General	State Support Special	Federal	Other Special	Total	
Salaries,Wages & Fringe	5,380,491	86,228		1,159,032	6,625,751	
Travel	65,561	1,197		16,085	82,843	
Contractual Services	2,123,252	33,463		449,790	2,606,505	
Commodities	786,696	14,360		193,016	994,072	
Other Than Equipment	7,914	144		1,942	10,000	
Equipment	169,967	3,102		41,702	214,771	
Vehicles						
Wireless Communication Devices						
Subsidies, Loans & Grants	234,900	4,288		57,633	296,821	
Total	8,768,781	142,782		1,919,200	10,830,763	
No. of Positions (FTE)	78.00			20.00	98.00	

SUMMARY OF PROGRAMS FORM MBR-1-03sum

Univ of Southern Mississippi - Gulf Coast Research Lab (443-00)

Name of Agency

FUNDING REQUESTED FISCAL YEAR 2020

	PROGRAM	GENERAL	ST. SUPP. SPECIAL	FEDERAL	OTHER SPECIAL	TOTAL
1. Ins	struction	1,960,854	31,486		423,229	2,415,569
2. Re	esearch	2,091,528	33,872		455,290	2,580,690
3. Pu	ublic Service	212,344	3,820		51,348	267,512
4. Ins	stitutional Support	1,535,215	23,788		319,735	1,878,738
5. Op	peration & Maintenance	2,968,840	49,816		669,598	3,688,254
Su	ummary of All Programs	8,768,781	142,782		1,919,200	10,830,763

Program 1 of 5

Univ of Southern Mississippi - Gulf Coast Research Lab (443-00)

Name of Agency

Instruction

Program

	FY 2018 Actual						
-	(1)	(2)	(3)	(4)	(5)		
	General	State Support Special	Federal	Other Special	Total		
Salaries,Wages & Fringe	1,414,201	25,089		89,991	1,529,281		
Travel	9,782	174		2,697	12,653		
Contractual Services	150,542	2,671		41,515	194,728		
Commodities	25,247	448		6,962	32,657		
Other Than Equipment	7,443	132		2,052	9,627		
Equipment							
Vehicles							
Wireless Communication Devices							
Subsidies, Loans & Grants		329		5,117	5,446		
Total	1,607,215	28,843		148,334	1,784,392		
No. of Positions (FTE)	21.00			6.00	27.00		

	FY 2019 Estimated					
	(6)	(7)	(8)	(9)	(10)	
	General	State Support Special	Federal	Other Special	Total	
Salaries,Wages & Fringe	1,537,652	28,067		377,263	1,942,982	
Travel	21,268	388		5,218	26,874	
Contractual Services	83,887	1,531		20,582	106,000	
Commodities	24,347	444		5,974	30,765	
Other Than Equipment						
Equipment						
Vehicles						
Wireless Communication Devices						
Subsidies, Loans & Grants	57,845	1,056		14,192	73,093	
Total	1,724,999	31,486		423,229	2,179,714	
No. of Positions (FTE)	25.00			7.00	32.00	

	FY 2020 Increase/Decrease for Continuation						
-	(11)	(12)	(13)	(14)	(15)		
	General	State Support Special	Federal	Other Special	Total		
Salaries,Wages & Fringe							
Travel							
Contractual Services							
Commodities							
Other Than Equipment							
Equipment							
Vehicles							
Wireless Communication Devices							
Subsidies, Loans & Grants							
Total							
No. of Positions (FTE)							

Program 1 of 5

Univ of Southern Mississippi - Gulf Coast Research Lab (443-00)

Name of Agency

Instruction

Program

	FY 2020 Expansion/Reduction of Existing Activities						
	(16)) (17)	(18)	(19)	(20)		
	General	State Support Special	Federal	Other Special	Total		
Salaries,Wages & Fringe	163,358				163,358		
Travel							
Contractual Services	72,497				72,497		
Commodities							
Other Than Equipment							
Equipment							
Vehicles							
Wireless Communication Devices							
Subsidies, Loans & Grants							
Total	235,855				235,855		
No. of Positions (FTE)							

	FY 2020 New Activities (*)					
	(21)	(22)	(23)	(24)	(25)	
	General	State Support Special	Federal	Other Special	Total	
Salaries,Wages & Fringe						
Travel						
Contractual Services						
Commodities						
Other Than Equipment						
Equipment						
Vehicles						
Wireless Communication Devices						
Subsidies, Loans & Grants						
Total						
No. of Positions (FTE)						

	FY 2020 Total Request						
-	(26)	(27)	(28)	(29)	(30)		
	General	State Support Special	Federal	Other Special	Total		
Salaries,Wages & Fringe	1,701,010	28,067		377,263	2,106,340		
Travel	21,268	388		5,218	26,874		
Contractual Services	156,384	1,531		20,582	178,497		
Commodities	24,347	444		5,974	30,765		
Other Than Equipment							
Equipment							
Vehicles							
Wireless Communication Devices							
Subsidies, Loans & Grants	57,845	1,056		14,192	73,093		
Total	1,960,854	31,486		423,229	2,415,569		
No. of Positions (FTE)	25.00			7.00	32.00		

Program 2 of 5

Univ of Southern Mississippi - Gulf Coast Research Lab (443-00)

Name of Agency

Research Program

	FY 2018 Actual					
	(1)	(2)	(3)	(4)	(5)	
	General	State Support Special	Federal	Other Special	Total	
Salaries,Wages & Fringe	743,850	13,196		205,131	962,177	
Travel	9,100	161		2,510	11,771	
Contractual Services	473,231	8,395		130,502	612,128	
Commodities	322,784	5,726		89,014	417,524	
Other Than Equipment						
Equipment	49,060	870		13,530	63,460	
Vehicles						
Wireless Communication Devices						
Subsidies, Loans & Grants						
Total	1,598,025	28,348		440,687	2,067,060	
No. of Positions (FTE)	14.00			4.00	18.00	

	FY 2019 Estimated					
	(6)	(7) (8)	(8)	(8) (9)	(10)	
	General	State Support Special	Federal	Other Special	Total	
Salaries,Wages & Fringe	1,007,625	18,392		247,221	1,273,238	
Travel	9,390	171		2,304	11,865	
Contractual Services	183,562	3,351		45,037	231,950	
Commodities	497,000	9,072		121,939	628,011	
Other Than Equipment						
Equipment	158,096	2,886		38,789	199,771	
Vehicles						
Wireless Communication Devices						
Subsidies, Loans & Grants						
Total	1,855,673	33,872		455,290	2,344,835	
No. of Positions (FTE)	17.00			4.00	21.00	

	FY 2020 Increase/Decrease for Continuation						
	(11)	(11) (12)	(13)	(14)	(15)		
	General	State Support Special	Federal	Other Special	Total		
Salaries,Wages & Fringe							
Travel							
Contractual Services							
Commodities							
Other Than Equipment							
Equipment							
Vehicles							
Wireless Communication Devices							
Subsidies, Loans & Grants							
Total							
No. of Positions (FTE)							

Program 2 of 5

Univ of Southern Mississippi - Gulf Coast Research Lab (443-00)

Name of Agency

Research

Program

	FY 2020 Expansion/Reduction of Existing Activities						
Ē	(16)	(17)	(18)	(19)	(20)		
	General	State Support Special	Federal	Other Special	Total		
Salaries,Wages & Fringe	163,358				163,358		
Travel							
Contractual Services	72,497				72,497		
Commodities							
Other Than Equipment							
Equipment							
Vehicles							
Wireless Communication Devices							
Subsidies, Loans & Grants							
Total	235,855				235,855		
No. of Positions (FTE)							

	FY 2020 New Activities (*)					
	(21)	(22)	(23)	(24)	(25)	
	General	State Support Special	Federal	Other Special	Total	
Salaries,Wages & Fringe						
Travel						
Contractual Services						
Commodities						
Other Than Equipment						
Equipment						
Vehicles						
Wireless Communication Devices						
Subsidies, Loans & Grants						
Total						
No. of Positions (FTE)						

	FY 2020 Total Request						
-	(26)	(27)	(28)	(29)	(30)		
	General	State Support Special	Federal	Other Special	Total		
Salaries,Wages & Fringe	1,170,983	18,392		247,221	1,436,596		
Travel	9,390	171		2,304	11,865		
Contractual Services	256,059	3,351		45,037	304,447		
Commodities	497,000	9,072		121,939	628,011		
Other Than Equipment							
Equipment	158,096	2,886		38,789	199,771		
Vehicles							
Wireless Communication Devices							
Subsidies, Loans & Grants							
Total	2,091,528	33,872		455,290	2,580,690		
No. of Positions (FTE)	17.00			4.00	21.00		

Program 3 of 5

Univ of Southern Mississippi - Gulf Coast Research Lab (443-00)

Name of Agency

Public Service Program

FY 2018 Actual (1) (5) (2) (3) (4) Total General State Support Special Federal Other Special Salaries, Wages & Fringe 185,090 3,284 239,416 51,042 77 Travel 4,333 1,195 5,605 Contractual Services 11,233 199 3,098 14,530 37 572 2,686 Commodities 2,077 Other Than Equipment Equipment Vehicles Wireless Communication Devices Subsidies, Loans & Grants 202,733 3,597 55,907 262,237 Total No. of Positions (FTE) 3.00 2.00 1.00

	FY 2019 Estimated					
	(6)	(7)	(8)	(9)	(10)	
	General	State Support Special	Federal	Other Special	Total	
Salaries,Wages & Fringe	190,684	3,481		46,784	240,949	
Travel	2,772	51		680	3,503	
Contractual Services	7,914	144		1,942	10,000	
Commodities	7,914	144		1,942	10,000	
Other Than Equipment						
Equipment						
Vehicles						
Wireless Communication Devices						
Subsidies, Loans & Grants						
Total	209,284	3,820		51,348	264,452	
No. of Positions (FTE)	2.00			1.00	3.00	

	FY 2020 Increase/Decrease for Continuation					
	(11)	(12)	(13)	(14)	(15)	
	General	State Support Special	Federal	Other Special	Total	
Salaries, Wages & Fringe						
Travel						
Contractual Services						
Commodities						
Other Than Equipment						
Equipment						
Vehicles						
Wireless Communication Devices						
Subsidies, Loans & Grants						
Total						
No. of Positions (FTE)						

Program 3 of 5

Univ of Southern Mississippi - Gulf Coast Research Lab (443-00)

Name of Agency

Public Service

Program

		FY 2020 Expansion/Reduction of Existing Activities (16) (17) (18) (19) General State Support Special Federal Other Special 3,060			
	(16)	(17)	(18)	(19)	(20)
	General	State Support Special	Federal	Other Special	Total
Salaries,Wages & Fringe	3,060				3,060
Travel					
Contractual Services					
Commodities					
Other Than Equipment					
Equipment					
Vehicles					
Wireless Communication Devices					
Subsidies, Loans & Grants					
Total	3,060				3,060
No. of Positions (FTE)					

ſ	FY 2020 New Activities (*)						
	(21)	(22)	(23)	(24)	(25)		
	General	State Support Special	Federal	Other Special	Total		
Salaries, Wages & Fringe							
Travel							
Contractual Services							
Commodities							
Other Than Equipment							
Equipment							
Vehicles							
Wireless Communication Devices							
Subsidies, Loans & Grants							
Total							
No. of Positions (FTE)							

	FY 2020 Total Request						
	(26)	(27)	(28)	(29)	(30)		
	General	State Support Special	Federal	Other Special	Total		
Salaries,Wages & Fringe	193,744	3,481		46,784	244,009		
Travel	2,772	51		680	3,503		
Contractual Services	7,914	144		1,942	10,000		
Commodities	7,914	144		1,942	10,000		
Other Than Equipment							
Equipment							
Vehicles							
Wireless Communication Devices							
Subsidies, Loans & Grants							
Total	212,344	3,820		51,348	267,512		
No. of Positions (FTE)	2.00			1.00	3.00		

Program 4 of 5

Univ of Southern Mississippi - Gulf Coast Research Lab (443-00)

Name of Agency

Institutional Support

Program

	FY 2018 Actual						
	(1)	(2)	(3)	(4)	(5)		
	General	State Support Special	Federal	Other Special	Total		
Salaries,Wages & Fringe	1,558,376	14,214		3,786	1,576,376		
Travel	16,915	300		4,665	21,880		
Contractual Services	46,483	825		12,818	60,126		
Commodities	19,861	353		5,477	25,691		
Other Than Equipment							
Equipment							
Vehicles							
Wireless Communication Devices							
Subsidies, Loans & Grants		21,448		232,197	253,645		
Total	1,641,635	37,140		258,943	1,937,718		
No. of Positions (FTE)	9.00			3.00	12.00		

	FY 2019 Estimated					
	(6)	(7)	(8)	(9)	(10)	
	General	State Support Special	Federal	Other Special	Total	
Salaries,Wages & Fringe	935,158	17,070		229,440	1,181,668	
Travel	21,457	392		5,264	27,113	
Contractual Services	130,817	2,388		32,095	165,300	
Commodities	37,332	682		9,159	47,173	
Other Than Equipment	7,914	144		1,942	10,000	
Equipment	7,914	144		1,942	10,000	
Vehicles						
Wireless Communication Devices						
Subsidies, Loans & Grants	162,594	2,968		39,893	205,455	
Total	1,303,186	23,788		319,735	1,646,709	
No. of Positions (FTE)	12.00			3.00	15.00	

	FY 2020 Increase/Decrease for Continuation						
-	(11)	(11) (12)	(13)	(14)	(15)		
	General	State Support Special	Federal	Other Special	Total		
Salaries,Wages & Fringe							
Travel							
Contractual Services							
Commodities							
Other Than Equipment							
Equipment							
Vehicles							
Wireless Communication Devices							
Subsidies, Loans & Grants							
Total							
No. of Positions (FTE)							

Program 4 of 5

Univ of Southern Mississippi - Gulf Coast Research Lab (443-00)

Name of Agency

Institutional Support

Program

		FY 2020 Expansi	on/Reduction of Ex	isting Activities	
Ē	(16)	(17)	(18)	(19)	(20)
	General	State Support Special	Federal	Other Special	Total
Salaries, Wages & Fringe	159,532				159,532
Travel					
Contractual Services	72,497				72,497
Commodities					
Other Than Equipment					
Equipment					
Vehicles					
Wireless Communication Devices					
Subsidies, Loans & Grants					
Total	232,029				232,029
No. of Positions (FTE)					

		FY 2020 New Activities (*)						
	(21)	(22)	(23)	(24)	(25)			
	General	State Support Special	Federal	Other Special	Total			
Salaries,Wages & Fringe								
Travel								
Contractual Services								
Commodities								
Other Than Equipment								
Equipment								
Vehicles								
Wireless Communication Devices								
Subsidies, Loans & Grants								
Total								
No. of Positions (FTE)								

		F	Y 2020 Total Reque	st	
	(26)	(27)	(28)	(29)	(30)
	General	State Support Special	Federal	Other Special	Total
Salaries,Wages & Fringe	1,094,690	17,070		229,440	1,341,200
Travel	21,457	392		5,264	27,113
Contractual Services	203,314	2,388		32,095	237,797
Commodities	37,332	682		9,159	47,173
Other Than Equipment	7,914	144		1,942	10,000
Equipment	7,914	144		1,942	10,000
Vehicles					
Wireless Communication Devices					
Subsidies, Loans & Grants	162,594	2,968		39,893	205,455
Total	1,535,215	23,788		319,735	1,878,738
No. of Positions (FTE)	12.00			3.00	15.00

Program 5 of 5

Univ of Southern Mississippi - Gulf Coast Research Lab (443-00)

Name of Agency

Operation & Maintenance

Program

			FY 2018 Actual		
-	(1)	(2)	(3)	(4)	(5)
	General	State Support Special	Federal	Other Special	Total
Salaries,Wages & Fringe	897,747	15,926		7,570	921,243
Travel	10,723	190		2,957	13,870
Contractual Services	1,281,248	22,730		353,328	1,657,306
Commodities	323,174	5,733		89,122	418,029
Other Than Equipment					
Equipment	15,509	275		4,277	20,061
Vehicles					
Wireless Communication Devices					
Subsidies, Loans & Grants					
Total	2,528,401	44,854		457,254	3,030,509
No. of Positions (FTE)	15.00			4.00	19.00

			FY 2019 Estimated		
	(6)	(7)	(8)	(9)	(10)
	General	State Support Special	Federal	Other Special	Total
Salaries,Wages & Fringe	1,052,880	19,218		258,324	1,330,422
Travel	10,674	195		2,619	13,488
Contractual Services	1,427,082	26,049		350,134	1,803,265
Commodities	220,103	4,018		54,002	278,123
Other Than Equipment					
Equipment	3,957	72		971	5,000
Vehicles					
Wireless Communication Devices					
Subsidies, Loans & Grants	14,461	264		3,548	18,273
Total	2,729,157	49,816		669,598	3,448,571
No. of Positions (FTE)	22.00			5.00	27.00

		FY 2020 Inci	rease/Decrease for Co	ntinuation	
	(11)	(12)	(13)	(14)	(15)
	General	State Support Special	Federal	Other Special	Total
Salaries, Wages & Fringe					
Travel					
Contractual Services					
Commodities					
Other Than Equipment					
Equipment					
Vehicles					
Wireless Communication Devices					
Subsidies, Loans & Grants					
Total					
No. of Positions (FTE)					

Program 5 of 5

Univ of Southern Mississippi - Gulf Coast Research Lab (443-00)

Name of Agency

Operation & Maintenance

Program

		FY 2020 Expans	ion/Reduction of Ex	isting Activities	
-	(16)	(17)	(18)	(19)	(20)
	General	State Support Special	Federal	Other Special	Total
Salaries,Wages & Fringe	167,184				167,184
Travel					
Contractual Services	72,499				72,499
Commodities					
Other Than Equipment					
Equipment					
Vehicles					
Wireless Communication Devices					
Subsidies, Loans & Grants					
Total	239,683				239,683
No. of Positions (FTE)					

	FY 2020 New Activities (*)						
	(21)	(22)	(23)	(24)	(25)		
	General	State Support Special	Federal	Other Special	Total		
Salaries,Wages & Fringe							
Travel							
Contractual Services							
Commodities							
Other Than Equipment							
Equipment							
Vehicles							
Wireless Communication Devices							
Subsidies, Loans & Grants							
Total							
No. of Positions (FTE)							

		Ι	TY 2020 Total Reques	st	
	(26)	(27)	(28)	(29)	(30)
	General	State Support Special	Federal	Other Special	Total
Salaries,Wages & Fringe	1,220,064	19,218		258,324	1,497,606
Travel	10,674	195		2,619	13,488
Contractual Services	1,499,581	26,049		350,134	1,875,764
Commodities	220,103	4,018		54,002	278,123
Other Than Equipment					
Equipment	3,957	72		971	5,000
Vehicles					
Wireless Communication Devices					
Subsidies, Loans & Grants	14,461	264		3,548	18,273
Total	2,968,840	49,816		669,598	3,688,254
No. of Positions (FTE)	22.00			5.00	27.00

Univ of Southern Mississippi - Gulf Coast Research Lab

Name of Agency							1	Program Name
	А	В	С	D	Е	F	G	Н
EXPENDITURES	FY 2019 Appropriated	Escalations By DFA	Non-Recurring Items	Recover FY16 Appropriations	Health Plan Cost Increase	PERS Increase	Total Funding Change	FY 2020 Total Request
SALARIES	1,942,982			144,992	1,455	16,911	163,358	2,106,34
GENERAL	1,537,652			144,992	1,455	16,911	163,358	1,701,01
ST. SUP. SPECIAL	28,067							28,06
FEDERAL								
OTHER	377,263							377,26
FRAVEL	26,874							26,87
GENERAL	21,268							21,26
ST. SUP.SPECIAL	388							38
FEDERAL								
OTHER	5,218							5,21
CONTRACTUAL	106,000			72,497			72,497	178,49
GENERAL	83,887			72,497			72,497	156,38
ST. SUP. SPECIAL	1,531			12,471			12,477	1,53
FEDERAL	1,551							1,55
OTHER	20,582							20,58
COMMODITIES	30,765							30,76
GENERAL	24,347							24,34
ST. SUP. SPECIAL	444							44
FEDERAL	5.054							
OTHER	5,974							5,97
CAPTITAL-OTE								
GENERAL								
ST. SUP. SPECIAL								
FEDERAL								
OTHER								
EQUIPMENT								
GENERAL								
ST. SUP. SPECIAL								
FEDERAL								
OTHER								
VEHICLES								
GENERAL								
ST. SUP. SPECIAL								
FEDERAL								
OTHER								
WIRELESS DEV								
GENERAL								
ST. SUP. SPECIAL								
FEDERAL								
OTHER								
SUBSIDIES	73,093							73,09
GENERAL	57,845							57,84
ST. SUP. SPECIAL	1,056							1,05
FEDERAL								
OTHER	14,192							14,19
TOTAL	2,179,714			217,489	1,455	16,911	235,855	2,415,56
FUNDING		1	1	1 1		.		
GENERAL FUNDS	1,724,999			217,489	1,455	16,911	235,855	
ST. SUP .SPCL FUNDS	31,486							31,48
FEDERAL FUNDS								
OTHER SP. FUNDS	423,229							423,22
TOTAL	2,179,714		1	217,489	1,455	16,911	235,855	2,415,56
					, -	,		
POSITIONS								
GENERAL FTE	25.00							25.0
ST. SUP. SPCL. FTE								
FEDERAL FTE								
	7.00							7.0
OTHER SP. FTE	32.00							32.0
TOTAL	52.00							52.0
PRIORITY LEVEL :								
				1	2	3		
			1	-		-		

EXPENDITURES				
SALARIES				
GENERAL				
ST. SUP. SPECIAL				
FEDERAL				
OTHER				
TRAVEL				
GENERAL				
ST. SUP.SPECIAL				
FEDERAL				
OTHER				
CONTRACTUAL				
GENERAL				
ST. SUP. SPECIAL				
FEDERAL				
OTHER				
COMMODITIES				
GENERAL				
ST. SUP. SPECIAL				
FEDERAL				
OTHER				
CAPTITAL-OTE				
GENERAL				
ST. SUP. SPECIAL				
FEDERAL				
OTHER				
EQUIPMENT				
GENERAL				
ST. SUP. SPECIAL				
FEDERAL				
OTHER				
VEHICLES				
GENERAL				
ST. SUP. SPECIAL				
FEDERAL				
OTHER				
WIRELESS DEV				
GENERAL				
ST. SUP. SPECIAL				
FEDERAL				
OTHER				
SUBSIDIES				
GENERAL				
ST. SUP. SPECIAL				
FEDERAL	 			
OTHER				
TOTAL				
IUIAL				
FUNDING				
GENERAL FUNDS				

GENERAL FUNDS				
ST. SUP .SPCL FUNDS				
FEDERAL FUNDS				
OTHER SP. FUNDS				
TOTAL				

POSITIONS

GENERAL FTE				
ST. SUP. SPCL. FTE				
FEDERAL FTE				
OTHER SP. FTE				
TOTAL				

PRIORITY LEVEL :

2 - Research

Univ of Southern Mississippi - Gulf Coast Research Lab

Name of Agency	TT						I	Program Name
0,	А	В	С	D	Е	F	G	Н
	FY 2019 Appropriated	Escalations By DFA	Non-Recurring Items	Restore FY16 Appropriations	Health Plan Cost Increase	PERS Increase	Total Funding Change	FY 2020 Total Request
EXPENDITURES SALARIES	1,273,238	DIA	Items	144,992	1,455	16,911	163,358	1,436,596
GENERAL	1,007,625			144,992	1,455	16,911	163,358	1,170,983
ST. SUP. SPECIAL	18,392			144,992	1,455	10,911	105,550	18,392
FEDERAL	10,372							10,372
OTHER	247,221							247,221
TRAVEL	11,865							11,865
GENERAL	9,390							9,390
ST. SUP.SPECIAL	171							171
FEDERAL	1/1							1/1
OTHER	2,304							2,304
CONTRACTUAL	231,950			72,497			72,497	304,447
GENERAL	183,562			72,497			72,497	256,059
ST. SUP. SPECIAL	3,351			12,471			12,477	3,351
FEDERAL	5,551							5,551
OTHER	45,037							45,037
COMMODITIES	628,011							628,011
GENERAL	497,000							497,000
ST. SUP. SPECIAL	9,072							9,072
FEDERAL	9,072							9,072
OTHER	121,939							121,939
CAPTITAL-OTE	121,939							121,939
GENERAL								
ST. SUP. SPECIAL								
FEDERAL								
OTHER								
EQUIPMENT	100 771							100 771
_	199,771 158,096							199,771
GENERAL ST. SUP. SPECIAL	2,886							158,096
FEDERAL	2,880							2,886
	29.790							29.790
OTHER VEHICLES	38,789							38,789
GENERAL								
ST. SUP. SPECIAL								
FEDERAL								
OTHER								
WIRELESS DEV								
GENERAL								
ST. SUP. SPECIAL								
FEDERAL								
OTHER								
SUBSIDIES								
GENERAL								
ST. SUP. SPECIAL								
FEDERAL								
OTHER								
TOTAL	2,344,835			217,489	1,455	16,911	235,855	2,580,690
IUIAL	2,344,633			217,409	1,455	10,911	235,855	2,380,090
FUNDING								
GENERAL FUNDS	1,855,673			217,489	1,455	16,911	235,855	2,091,528
ST. SUP .SPCL FUNDS	33,872							33,872
FEDERAL FUNDS								
OTHER SP. FUNDS	455,290							455,290
TOTAL	2,344,835			217,489	1,455	16,911	235,855	2,580,690
	_,511,055			217,109	1,100	10,711	233,033	_,000,000
POSITIONS	17.00		1	,			1	17.00
GENERAL FTE	17.00							17.00
ST. SUP. SPCL. FTE								
FEDERAL FTE								
OTHER SP. FTE	4.00							4.00
TOTAL	21.00							21.00
PRIORITY LEVEL :								
INGNITI DEVEL.				1	2	3		

1

2

3

EXPENDITURES				
SALARIES				
GENERAL				
ST. SUP. SPECIAL				
FEDERAL				
OTHER				
TRAVEL				
GENERAL				
ST. SUP.SPECIAL				
FEDERAL				
OTHER				
CONTRACTUAL				
GENERAL				
ST. SUP. SPECIAL				
FEDERAL				
OTHER				
COMMODITIES				
GENERAL				
ST. SUP. SPECIAL				
FEDERAL				
OTHER				
CAPTITAL-OTE				
GENERAL				
ST. SUP. SPECIAL				
FEDERAL				
OTHER				
EQUIPMENT				
GENERAL				
ST. SUP. SPECIAL				
FEDERAL				
OTHER				
VEHICLES				
GENERAL				
ST. SUP. SPECIAL				
FEDERAL				
OTHER				
WIRELESS DEV				
GENERAL				
ST. SUP. SPECIAL				
FEDERAL				
OTHER				
SUBSIDIES				
GENERAL				
ST. SUP. SPECIAL				
FEDERAL				
OTHER				
TOTAL				
L	·			
FUNDING				
GENERAL FUNDS				

GENERAL FUNDS				
ST. SUP .SPCL FUNDS				
FEDERAL FUNDS				
OTHER SP. FUNDS				
TOTAL				

POSITIONS

GENERAL FTE				
ST. SUP. SPCL. FTE				
FEDERAL FTE				
OTHER SP. FTE				
TOTAL				

PRIORITY LEVEL :

Univ of Southern Mississippi - Gulf Coast Research Lab

3 - Public Service

Name of Agency	٨	D	C	D	E	F		Program Name
	A FY 2019	B Escalations By	C Non-Recurring	D	E	F Total Funding	G FY 2020 Total	
EXPENDITURES	Appropriated	DFA	Items	Health Plan	PERS Increase	Change	Request	
SALARIES	240,949			241	2,819	3,060	244,009	
GENERAL	190,684			241	2,819	3,060	193,744	
ST. SUP. SPECIAL	3,481						3,481	
FEDERAL								
OTHER	46,784						46,784	
TRAVEL	3,503						3,503	
GENERAL	2,772						2,772	
ST. SUP.SPECIAL	51						51	
FEDERAL								
OTHER	680						680	
CONTRACTUAL	10,000						10,000	
GENERAL	7,914						7,914	
ST. SUP. SPECIAL	144						144	
FEDERAL								
OTHER	1,942						1,942	
COMMODITIES	10,000						10,000	
GENERAL	7,914						7,914	
ST. SUP. SPECIAL	144						144	
FEDERAL								
OTHER	1,942						1,942	
CAPTITAL-OTE								
GENERAL								
ST. SUP. SPECIAL								
FEDERAL								
OTHER								
EQUIPMENT								
GENERAL								
ST. SUP. SPECIAL								
FEDERAL								
OTHER VEHICLES								
GENERAL								
ST. SUP. SPECIAL								
FEDERAL								
OTHER								
WIRELESS DEV								
GENERAL								
ST. SUP. SPECIAL								
FEDERAL								
OTHER								
SUBSIDIES								
GENERAL								
ST. SUP. SPECIAL								
FEDERAL								
OTHER								
TOTAL	264,452			241	2,819	3,060	267,512	
FUNDING			1					1
GENERAL FUNDS	209,284			241	2,819	3,060	212,344	
ST. SUP .SPCL FUNDS	3,820						3,820	
FEDERAL FUNDS								
OTHER SP. FUNDS	51,348			-			51,348	
TOTAL	264,452			241	2,819	3,060	267,512	
POSITIONS								
	2.00						2.00	
GENERAL FTE	2.00						2.00	
ST. SUP. SPCL. FTE								
FEDERAL FTE	1.00						1.00	
OTHER SP. FTE	1.00						1.00	
TOTAL	3.00						3.00	l
PRIORITY LEVEL :								

Univ of Southern Mississippi - Gulf Coast Research Lab

4 - Institutional Sup	port
-----------------------	------

Name of Agency	А	В	С	D	Е	F	G	Program Name H
	FY 2019	Escalations By	Non-Recurring	Restore FY16	Health Plan	PERS increase	Total Funding	FY 2020 Tota
EXPENDITURES	Appropriated	DFA	Items	Appropriations	Cost Increase		Change	Request
SALARIES	1,181,668			144,992	1,152	13,388	159,532	
GENERAL	935,158			144,992	1,152	13,388	159,532	1,094,6
ST. SUP. SPECIAL	17,070							17,0
FEDERAL	220.440							
OTHER	229,440							229,4
FRAVEL	27,113							27,1
GENERAL	21,457							21,4
ST. SUP.SPECIAL	392							3
FEDERAL								
OTHER	5,264							5,2
CONTRACTUAL	165,300			72,497			72,497	237,7
GENERAL	130,817			72,497			72,497	203,3
ST. SUP. SPECIAL	2,388							2,3
FEDERAL								
OTHER	32,095							32,0
COMMODITIES	47,173							47,1
GENERAL	37,332							37,3
ST. SUP. SPECIAL	682							6
FEDERAL								
OTHER	9,159							9,1
CAPTITAL-OTE	10,000							10,0
GENERAL	7,914							7,9
ST. SUP. SPECIAL	144							1
FEDERAL								
OTHER	1,942							1,9
EQUIPMENT	10,000							10,0
GENERAL	7,914							7,9
ST. SUP. SPECIAL	144							1
FEDERAL								
OTHER	1,942							1,9
VEHICLES	1,942							1,9
GENERAL								
ST. SUP. SPECIAL								
FEDERAL								
OTHER								
WIRELESS DEV								
GENERAL								
ST. SUP. SPECIAL								
FEDERAL								
OTHER	205.455							205.4
SUBSIDIES	205,455							205,4
GENERAL	162,594							162,5
ST. SUP. SPECIAL	2,968							2,9
FEDERAL								
OTHER	39,893							39,8
FOTAL	1,646,709			217,489	1,152	13,388	232,029	1,878,7
FUNDING								
GENERAL FUNDS	1,303,186			217,489	1,152	13,388	232,029	1,535,2
ST. SUP .SPCL FUNDS	23,788			217,407	1,152	15,500	232,027	23,7
	23,700							23,7
FEDERAL FUNDS								
OTHER SP. FUNDS	319,735							319,7
FOTAL	1,646,709			217,489	1,152	13,388	232,029	1,878,7
POSITIONS								
	12.00	[Г				12
GENERAL FTE	12.00							12.
ST. SUP. SPCL. FTE								
FEDERAL FTE								
OTHER SP. FTE	3.00							3.
FOTAL	15.00							15

	1	Î.	1	1	1	
EVDENDITUDES						
EXPENDITURES SALARIES						
GENERAL						
ST. SUP. SPECIAL						
FEDERAL						
OTHER						
TRAVEL						
GENERAL						
ST. SUP.SPECIAL						
FEDERAL						
OTHER						
CONTRACTUAL						
GENERAL						
ST. SUP. SPECIAL						
FEDERAL						
OTHER						
COMMODITIES						
GENERAL						
ST. SUP. SPECIAL						
FEDERAL						
OTHER						
CAPTITAL-OTE						
GENERAL						
ST. SUP. SPECIAL						
FEDERAL						
OTHER						
EQUIPMENT						
GENERAL						
ST. SUP. SPECIAL						
FEDERAL						
OTHER						
VEHICLES						
GENERAL						
ST. SUP. SPECIAL						
FEDERAL						
OTHER						
WIRELESS DEV						
GENERAL						
ST. SUP. SPECIAL						
FEDERAL						
OTHER						
SUBSIDIES						
GENERAL						
ST. SUP. SPECIAL						
FEDERAL						
OTHER						
TOTAL						
FUNDING						
GENERAL FUNDS	1	1	1		1	
OLIVEICAL FUNDS				1		

GENERAL FUNDS				
ST. SUP .SPCL FUNDS				
FEDERAL FUNDS				
OTHER SP. FUNDS				
TOTAL				

POSITIONS

GENERAL FTE				
ST. SUP. SPCL. FTE				
FEDERAL FTE				
OTHER SP. FTE				
TOTAL				

PRIORITY LEVEL :

Univ of Southern Mississippi - Gulf Coast Research Lab

5 - (Operation	& Mainten	ance
-------	-----------	-----------	------

Name of Agency							I	Program Name
	А	В	С	D	Е	F	G	Н
	FY 2019	Escalations By	Non-Recurring	Restore FY16	Health Plan	PERS increase	Total Funding	FY 2020 Total
EXPENDITURES	Appropriated	DFA	Items	Apprpriations	Cost Increase		Change	Request
SALARIES	1,330,422			144,992	1,758	20,434	167,184	1,497,606
GENERAL	1,052,880			144,992	1,758	20,434	167,184	1,220,064
ST. SUP. SPECIAL	19,218							19,218
FEDERAL								
OTHER	258,324							258,324
TRAVEL	13,488							13,488
GENERAL	10,674							10,674
ST. SUP.SPECIAL	195							195
FEDERAL								
OTHER	2,619							2,619
CONTRACTUAL	1,803,265			72,499			72,499	1,875,764
GENERAL	1,427,082			72,499			72,499	1,499,581
ST. SUP. SPECIAL	26,049							26,049
FEDERAL								
OTHER	350,134							350,134
COMMODITIES	278,123							278,123
GENERAL	220,103							220,103
ST. SUP. SPECIAL	4,018							4,018
FEDERAL								
OTHER	54,002							54,002
CAPTITAL-OTE								
GENERAL								
ST. SUP. SPECIAL								
FEDERAL								
OTHER								
EQUIPMENT	5,000							5,000
GENERAL	3,957							3,957
ST. SUP. SPECIAL	72							72
FEDERAL								
OTHER	971							971
VEHICLES								
GENERAL								
ST. SUP. SPECIAL								
FEDERAL								
OTHER								
WIRELESS DEV								
GENERAL								
ST. SUP. SPECIAL								
FEDERAL								
OTHER								
SUBSIDIES	18,273							18,273
GENERAL	14,461							14,461
ST. SUP. SPECIAL	264							264
FEDERAL								
OTHER	3,548							3,548
TOTAL	3,448,571			217,491	1,758	20,434	239,683	3,688,254
FUNDING								
GENERAL FUNDS	2,729,157			217,491	1,758	20,434	239,683	2,968,840
ST. SUP .SPCL FUNDS	49,816			217,771	1,750	20,434	237,003	49,816
FEDERAL FUNDS	19,010							19,010
	((0.50)							((0.50)
OTHER SP. FUNDS	669,598			217.401	1.759	20,424	220 (02	669,598
TOTAL	3,448,571			217,491	1,758	20,434	239,683	3,688,254
POSITIONS								
GENERAL FTE	22.00							22.00
ST. SUP. SPCL. FTE								
FEDERAL FTE	F 00							E 00
OTHER SP. FTE	5.00							5.00
TOTAL	27.00							27.00
PRIORITY LEVEL :								
				1	2	3		
				1	2	5		

	<u> </u>	ì	1	ì	
EXPENDITURES					
SALARIES					
GENERAL					
ST. SUP. SPECIAL					
FEDERAL					
OTHER					
TRAVEL					
GENERAL					
ST. SUP.SPECIAL					
FEDERAL					
OTHER					
CONTRACTUAL					
GENERAL					
ST. SUP. SPECIAL					
FEDERAL					
OTHER					
COMMODITIES					
GENERAL					
ST. SUP. SPECIAL					
FEDERAL					
OTHER					
CAPTITAL-OTE					
GENERAL					
ST. SUP. SPECIAL					
FEDERAL					
OTHER					
EQUIPMENT					
GENERAL					
ST. SUP. SPECIAL					
FEDERAL					
OTHER					
VEHICLES					
GENERAL					
ST. SUP. SPECIAL					
FEDERAL					
OTHER					
WIRELESS DEV					
GENERAL					
ST. SUP. SPECIAL					
FEDERAL					
OTHER					
SUBSIDIES					
GENERAL	-				l
ST. SUP. SPECIAL					
FEDERAL					
OTHER					
TOTAL					<u> </u>
FUNDING					
GENERAL FUNDS	1	1	1	1	1
UENEKAL FUNDS	1		1	1	1

GENERAL FUNDS				
ST. SUP .SPCL FUNDS				
FEDERAL FUNDS				
OTHER SP. FUNDS				
TOTAL				

POSITIONS

GENERAL FTE				
ST. SUP. SPCL. FTE				
FEDERAL FTE				
OTHER SP. FTE				
TOTAL				

PRIORITY LEVEL :

Program Data Collected in Accordance with the Mississippi Performance Budget and Strategic Planning Act of 1994 (To Accompany Form MBR-1-03)

Univ of Southern Mississippi - Gulf Coast Research Lab

Name of Agency

1 - Instruction

Program Name

I. Program Description:

The Gulf Coast Research Laboratory is affiliated with all eight State supported universities, five private Mississippi universities and forty-eight out-of-state universities for the purpose of training in the marine sciences. The Laboratory offers academic courses during the summer months and offers special problem courses and graduate research in the marine sciences the year round. The Gulf Coast Research Laboratory is home to USM's Department of Coastal Sciences.

II. Program Objective:

To promote the study and knowledge of marine science including the natural resources of the State of Mississippi and to provide for the dissemination of research findings and specimens from the Gulf Coast area.

- IV. Additional program activities that will result from increased funding requested in Columns 16-25 (MBR-1-03) and specified Budget Decision Unit Columns (MBR-1-03-A):
- (D) Recover FY16 Appropriations:

Restore appropriations to meet faculty and staffing needs.

(E) Health Plan Cost Increase:

To recover funding required by increased health plan costs

(F) PERS Increase:

To recover costs required to meet the increase in PERS contribution

Program Data Collected in Accordance with the Mississippi Performance Budget and Strategic Planning Act of 1994 (To Accompany Form MBR-1-03)

Univ of Southern Mississippi - Gulf Coast Research Lab

Name of Agency

2 - Research

Program Name

I. Program Description:

This program includes all expenditures for activities specifically organized to produce research outcomes. The accumulation of new knowledge and the evolution of a keener understanding of the marine and estuarine environment with the objective of proper utilization, conservation, and intelligent management of marine and related courses.

II. Program Objective:

To promote the study and knowledge of marine science including the natural resources of the State of Mississippi and to provide for the dissemination of research findings and specimens from the Gulf Coast area.

- IV. Additional program activities that will result from increased funding requested in Columns 16-25 (MBR-1-03) and specified Budget Decision Unit Columns (MBR-1-03-A):
- (D) Restore FY16 Appropriations:

Restore appropriations to meet faculty and staffing needs.

(E) Health Plan Cost Increase:

To recover costs required for the increased health plan

(F) PERS Increase:

To recover costs from required increase in PERS contribution

Program Data Collected in Accordance with the Mississippi Performance Budget and Strategic Planning Act of 1994 (To Accompany Form MBR-1-03)

Univ of Southern Mississippi - Gulf Coast Research Lab

Name of Agency

3 - Public Service

Program Name

I. Program Description:

This program provides professional and technical support to the fisheries and seafood industries and promotes public awareness of the importance of our environment to our quality of life. Most of these activities are carried out by personnel at the Marine Education Center.

II. Program Objective:

To promote public awareness of the local environment and marine resources.

- IV. Additional program activities that will result from increased funding requested in Columns 16-25 (MBR-1-03) and specified Budget Decision Unit Columns (MBR-1-03-A):
- (D) Health Plan:

To request funding to recover additional costs for increase in health plan

(E) PERS Increase:

To request funding to recover increased cost due to increase in employer PERS contribution

Program Data Collected in Accordance with the Mississippi Performance Budget and Strategic Planning Act of 1994 (To Accompany Form MBR-1-03)

Univ of Southern Mississippi - Gulf Coast Research Lab

Name of Agency

I. Program Description:

This activity consists of the following: Library, Administration, Finance, Technology, Personnel and Public Information

II. Program Objective:

To support the laboratory in its primary roles of research, instruction, and public service.

- IV. Additional program activities that will result from increased funding requested in Columns 16-25 (MBR-1-03) and specified Budget Decision Unit Columns (MBR-1-03-A):
- (D) Restore FY16 Appropriations:

Restore appropriations to meet faculty and staffing needs.

(E) Health Plan Cost Increase:

To request funding to cover the increased cost to the health plan

(F) PERS increase:

To request funding to cover cost of increased employer PERS contribution

4 - Institutional Support

Program Name

Program Data Collected in Accordance with the Mississippi Performance Budget and Strategic Planning Act of 1994 (To Accompany Form MBR-1-03)

Univ of Southern Mississippi - Gulf Coast Research Lab

Name of Agency

5 - Operation & Maintenance

Program Name

I. Program Description:

This activity is responsible for the maintenance of the Halstead and Cedar Point campuses in Ocean Springs including vessels and motor pool.

II. Program Objective:

To provide utilities, maintenance personnel, etc. to maintain the buildings, grounds, boats, and equipment in order to carry out the primary mission of GCRL which is research, instruction, and public service.

- IV. Additional program activities that will result from increased funding requested in Columns 16-25 (MBR-1-03) and specified Budget Decision Unit Columns (MBR-1-03-A):
- (D) Restore FY16 Apprpriations:

Restore appropriations to meet faculty and staffing needs.

(E) Health Plan Cost Increase :

To request funding to cover additional cost of the health plan

(F) PERS increase:

To request funding to cover the increased cost for the employer contribution to PERS

Elements of Quality Program Design

For the Evaluation of Requests to Fund New Programs or New Activity in an Existing Program (To Accompany Form MBR-1-03A)

PROGRAM PERFORMANCE MEASURES

Program Data Collected in Accordance with the Mississippi Performance Budget and Strategic Planning Act of 1994

Univ of Southern Mississippi - Gulf Coast Research Lab (443-00)		1 - Instruction
Name of Agency	_	PROGRAM NAME

PROGRAM OUTPUTS: (This is the measure of the process necessary to carry on the goals and objectives of this program. This is the volume produced, i.e., how many people served, how many documents generated.)

	FY 2018	FY 2018	FY 2019	FY 2020
	APPRO	ACTUAL	ESTIMATED	PROJECTED
1 Credit Hours Generated in Summer Field Program	1,675.00	1,168.00	1,168.00	1,200.00

PROGRAM EFFICIENCIES: (This is the measure of the cost, unit cost or productivity associated with a given outcome or output. This measure indicates linkage between services and funding, i.e., cost per investigation, cost per student or number of days to complete investigation.)

	FY 2018	FY 2018	FY 2019	FY 2020
	APPRO	ACTUAL	ESTIMATED	PROJECTED
1 Cost per Credit Hour	350.00	337.00	350.00	350.00

PROGRAM OUTCOMES: (This is the measure of the quality or effectiveness of the services provided by this program. This measure provides an assessment of the actual impact or public benefit of your agency's actions. This is the results produced, i.e., increased customer satisfaction by x% within a 12-month period, reduce the number of traffic fatalities due to drunk drivers within a 12-month period.

	FY 2018 APPRO	FY 2018 ACTUAL		FY 2020 PROJECTED
1 Increase number of Graduate Students	45.00	44.00	45.00	45.00

PROGRAM PERFORMANCE MEASURES

Program Data Collected in Accordance with the Mississippi Performance Budget and Strategic Planning Act of 1994

Univ of Southern Mississippi - Gulf Coast Research Lab (443-00)	2 - Research
Name of Agency	PROGRAM NAME

PROGRAM OUTPUTS: (This is the measure of the process necessary to carry on the goals and objectives of this program. This is the volume produced, i.e., how many people served, how many documents generated.)

	FY 2018 APPRO	FY 2018 ACTUAL	FY 2019 ESTIMATED	FY 2020 PROJECTED
1 Number of Projects Funded	45.00	41.00	45.00	45.00
2 Total Funding Awarded	6,000,000.00	10,648,115.00	10,000,000.00	10,000,000.00

PROGRAM EFFICIENCIES: (This is the measure of the cost, unit cost or productivity associated with a given outcome or output. This measure indicates linkage between services and funding, i.e., cost per investigation, cost per student or number of days to complete investigation.)

	FY 2018	FY 2018	FY 2019	FY 2020
	APPRO	ACTUAL	ESTIMATED	PROJECTED
1 COA General fund expenditures per number of funded projects	55,000.00	37,562.00	40,000.00	40,000.00

PROGRAM OUTCOMES: (This is the measure of the quality or effectiveness of the services provided by this program. This measure provides an assessment of the actual impact or public benefit of your agency's actions. This is the results produced, i.e., increased customer satisfaction by x% within a 12-month period, reduce the number of traffic fatalities due to drunk drivers within a 12-month period.

	FY 2018 APPRO	FY 2018 ACTUAL	FY 2019 ESTIMATED	FY 2020 PROJECTED
1 Increase number of projects funded	45.00	41.00	45.00	45.00
2 Increase dollar amount of funded projects	6,000,000.00	10,648,115.00	10,000,000.00	10,000,000.00

PROGRAM PERFORMANCE MEASURES

Program Data Collected in Accordance with the Mississippi Performance Budget and Strategic Planning Act of 1994

Univ of Southern Mississippi - Gulf Coast Research Lab (443-00)	3 - Public Service
Name of Agency	PROGRAM NAME

PROGRAM OUTPUTS: (This is the measure of the process necessary to carry on the goals and objectives of this program. This is the volume produced, i.e., how many people served, how many documents generated.)

	FY 2018	FY 2018	FY 2019	FY 2020
	APPRO	ACTUAL	ESTIMATED	PROJECTED
1 Participants in Marine Education Center Programs	50,000.00	73,306.00	65,000.00	75,000.00

PROGRAM EFFICIENCIES: (This is the measure of the cost, unit cost or productivity associated with a given outcome or output. This measure indicates linkage between services and funding, i.e., cost per investigation, cost per student or number of days to complete investigation.)

	FY 2018	FY 2018	FY 2019	FY 2020
	APPRO	ACTUAL	ESTIMATED	PROJECTED
1 Cost per visitor to Marine Education Center	5.00	5.00	5.00	5.00

PROGRAM OUTCOMES: (This is the measure of the quality or effectiveness of the services provided by this program. This measure provides an assessment of the actual impact or public benefit of your agency's actions. This is the results produced, i.e., increased customer satisfaction by x% within a 12-month period, reduce the number of traffic fatalities due to drunk drivers within a 12-month period.

	FY 2018	FY 2018	FY 2019	FY 2020
	APPRO	ACTUAL	ESTIMATED	PROJECTED
1 Increase attendance at the Marine Education Center	55,000.00	73,306.00	65,000.00	75,000.00

PROGRAM PERFORMANCE MEASURES

Program Data Collected in Accordance with the Mississippi Performance Budget and Strategic Planning Act of 1994

Univ of Southern Mississippi - Gulf Coast Research Lab (443-00)	4 - Institutional Support
Name of Agency	PROGRAM NAME

PROGRAM OUTPUTS: (This is the measure of the process necessary to carry on the goals and objectives of this program. This is the volume produced, i.e., how many people served, how many documents generated.)

	FY 2018 APPRO	FY 2018 ACTUAL	FY 2019 ESTIMATED	FY 2020 PROJECTED
1 Library Acquisitions	2,000.00	454.00	1,000.00	1,000.00
2 Number of Library Patrons	15,000.00	7,975.00	10,000.00	8,000.00

PROGRAM EFFICIENCIES: (This is the measure of the cost, unit cost or productivity associated with a given outcome or output. This measure indicates linkage between services and funding, i.e., cost per investigation, cost per student or number of days to complete investigation.)

	FY 2018	FY 2018	FY 2019	FY 2020
	APPRO	ACTUAL	ESTIMATED	PROJECTED
1 Average Cost of Library Acquisitions	20.00	19.00	20.00	20.00

PROGRAM OUTCOMES: (This is the measure of the quality or effectiveness of the services provided by this program. This measure provides an assessment of the actual impact or public benefit of your agency's actions. This is the results produced, i.e., increased customer satisfaction by x% within a 12-month period, reduce the number of traffic fatalities due to drunk drivers within a 12-month period.

	FY 2018 APPRO	FY 2018 ACTUAL	FY 2019 ESTIMATED	FY 2020 PROJECTED
1 Increase Number of Library Acquisitions	2,000.00	454.00	1,000.00	1,000.00
2 Increase Number of Library Patrons	15,000.00	7,975.00	10,000.00	10,000.00

PROGRAM PERFORMANCE MEASURES

Program Data Collected in Accordance with the Mississippi Performance Budget and Strategic Planning Act of 1994

Univ of Southern Mississippi - Gulf Coast Research Lab (443-00)	5 - Operation & Maintenance
Name of Agency	PROGRAM NAME

PROGRAM OUTPUTS: (This is the measure of the process necessary to carry on the goals and objectives of this program. This is the volume produced, i.e., how many people served, how many documents generated.)

	FY 2018 APPRO	FY 2018 ACTUAL	FY 2019 ESTIMATED	FY 2020 PROJECTED
1 Number of Buildings	68.00	61.00	61.00	61.00
2 Work Orders Processed	1,500.00	1,006.00	1,000.00	1,000.00

PROGRAM EFFICIENCIES: (This is the measure of the cost, unit cost or productivity associated with a given outcome or output. This measure indicates linkage between services and funding, i.e., cost per investigation, cost per student or number of days to complete investigation.)

	FY 2018	FY 2018	FY 2019	FY 2020
	APPRO	ACTUAL	ESTIMATED	PROJECTED
1 Physical Plant Staff per Building	3.00	3.00	3.00	3.00

PROGRAM OUTCOMES: (This is the measure of the quality or effectiveness of the services provided by this program. This measure provides an assessment of the actual impact or public benefit of your agency's actions. This is the results produced, i.e., increased customer satisfaction by x% within a 12-month period, reduce the number of traffic fatalities due to drunk drivers within a 12-month period.

	FY 2018	FY 2018	FY 2019	FY 2020
	APPRO	ACTUAL	ESTIMATED	PROJECTED
1 Total Core Acres Maintained	65.00	60.00	60.00	60.00

Univ of Southern Mississippi - Gulf Coast Research Lab (443-00)

Fiscal Year 2019 Funding		FY 2019 GF PERCENT	
Total Funds	Reduced Amount	Reduced Funding Amount	REDUCED

Program Name: (1) Instruction						
	General	1,724,999	(51,750)	1,673,249	(3.00%)	
	State Support Special	31,486		31,486		
	Federal					
	Other Special	423,229		423,229		
	TOTAL	2,179,714	(51,750)	2,127,964		

Narrative Explanation:

A 3% reduction in State Appropriation could result in reduction of State support to all GCRL operations. In such an instance, external funding would be required to maintain the current level of programmatic activities.

Program Name:	(2) Research				
	General	1,855,673	(55,670)	1,800,003	(3.00%)
	State Support Special	33,872		33,872	
	Federal				
	Other Special	455,290		455,290	
	TOTAL	2,344,835	(55,670)	2,289,165	

Narrative Explanation:

A 3% reduction in State Appropriation could result in reduction of State support to all GCRL operations. In such an instance, external funding would be required to maintain the current level of programmatic activities.

Program Name: (3) Public Service							
	General	209,284	(6,279)	203,005	(3.00%)		
	State Support Special	3,820		3,820			
	Federal						
	Other Special	51,348		51,348			
	TOTAL	264,452	(6,279)	258,173			

Narrative Explanation:

A 3% reduction in State Appropriation could result in reduction of State support to all GCRL operations. In such an instance, external funding would be required to maintain the current level of programmatic activities.

Program Name: (4) Institutional Support						
	General	1,303,186	(39,096)	1,264,090	(3.00%)	
	State Support Special	23,788		23,788		
	Federal					
	Other Special	319,735		319,735		
	TOTAL	1,646,709	(39,096)	1,607,613		

Narrative Explanation:

A 3% reduction in State Appropriation could result in reduction of State support to all GCRL operations. In such an instance, external funding would be required to maintain the current level of programmatic activities.

Program Name: (5) Operation & Maintenance								
	General	2,729,157	(81,874)	2,647,283	(3.00%)			
	State Support Special	49,816		49,816				
	Federal							

Univ of Southern Mississippi - Gulf Coast Research Lab (443-00)

	Fiscal Year 2019 Funding			FY 2019 GF PERCENT
	Total Funds	Reduced Amount	Reduced Funding Amount	REDUCED
Other Special	669,598		669,598	
TOTAL	3,448,571	(81,874)	3,366,697	

Narrative Explanation:

A 3% reduction in State Appropriation could result in reduction of State support to all GCRL operations. In such an instance, external funding would be required to maintain the current level of programmatic activities.

Program Name:	(99) Summary of All Programs				
	General	7,822,299	(234,669)	7,587,630	(3.00%)
	State Support Special	142,782		142,782	
	Federal				
	Other Special	1,919,200		1,919,200	
	TOTAL	9,884,281	(234,669)	9,649,612	

BOARD OF TRUSTEES OF STATE INSTITUTIONS OF HIGHER LEARNING MEMBERS

Univ of Southern Mississippi - Gulf Coast Research Lab (443-00)

Name of Agency

A. Explain Rate and manner in which board members are reimbursed:

Board members are reimbursed through the Institution of Higher Learning System Administration budget with a per diem of \$40 plus expenses.

B. Estimated number of meetings FY 2019:

12 (Twelve)

C.	Names of Members	City, Town, Residence	Appointed By	Date of Appointment	Length of Term
1.	Dr. J. Walt Starr	Columbus, MS	Bryant	5-8-2015	9 years
2.	Mr. Chip Morgan	Leland, MS	Bryant	5-8-2015	9 years
3.	Dr. Alfred E. McNair, Jr.	Gautier, MS	Bryant	5-8-2015	9 years
4.	Mr. Tom Duff	Hattiesburg, MS	Bryant	5-8-2015	9 years
5.	Mr. Hal Parker	Bolton, MS	Bryant	5-8-2012	9 years
6.	Mr. Shane Hooper	Tupelo, MS	Bryant	5-8-2012	9 years
7.	Dr. Bradford J. Dye, III	Oxford, MS	Bryant	5-8-2012	9 years
8.	Justice Ann H. Lamar	Senatobia, MS	Bryant	2-8-2017	4 years
9.	Dr. Steven Cunningham	Hattiesburg, MS	Barbour	5-8-2018	9 years
10.	Mr. Bruce Martin	Meridian, MS	Barbour	5-8-2018	9 years
11.	Mrs. Jeanne Luckey	Biloxi, MS	Barbour	5-8-2018	9 years
12.	Mr. Powell "Gee" Ogletree, Jr.	Jackson, MS	Barbour	5- 8- 2018	9 years

Identify Statutory Authority (Code Section or Executive Order Number)* Constitutional Amendment 213A of the Constitution of the State of Mississippi.

SCHEDULE B CONTRACTUAL SERVICES

Univ of Southern Mississippi - Gulf Coast Research Lab (443-00)

MINOR OBJECT OF EXPENDITURE	(1) Actual Expenses FY Ending June 30, 2018	(2) Estimated Expenses FY Ending June 30, 2019	(3) Requested for FY Ending June 30, 2020
A. Tuition, Rewards & Awards (61050xxx-61080xxx)			
Awards	5,209	1,580	1,000
Total	5,209	1,580	1,000
B. Transportation & Utilities (61100xxx-61200xxx)			
6005250 Cable TV	4,637	4,700	4,700
605200, 605260, 265210 Postage/Shipping	8,964	9,000	9,000
605210-240 Telephone	61,538	62,900	63,000
605247 Internet	23,441	24,000	24,000
605310 Electricity	552,458	600,000	650,000
605320 Heat/Gas	57,464	55,000	55,000
605330 Water	31,233	32,000	32,000
605350 Garbage	14,928	15,000	15,000
Total	754,663	802,600	852,700
C. Public Information (61300xxx-6131xxxx)	• •	÷	
605410 Pubilicity and Public Information	4,706	4,706	5,000
Total	4,706	4,706	5,000
D. Rents (61400xxx-61490xxx)	• •	÷	
605510 Space Rental	2,155	5,000	5,000
605530 Rental of Office Equipment	15,002	15,000	15,000
605540 Computer equipment Rental	1,304	1,500	1,500
605560 Boat Rental	(106,885)	20,000	20,000
605590 Other Rental	10,953	11,000	11,000
Total	(77,471)	52,500	52,500
E. Repairs & Service (61500xxx)			
605610 Repair and Svc Streets/Parks	2,628	2,630	2,630
605620 Repair and Svc Buildings/Land	64,410	64,410	64,410
605640 Repair and Svc Vehicles	7,543	7,545	7,545
605660 Maint. Contracts	14,751	14,750	14,750
605670 Repair and Svc Medical Equip	714	715	715
605690 Repair and Svc Other Equip	121,731	123,112	123,112
605695 Physical Plant	74,869	75,000	75,000
Total	286,646	288,162	288,162
F. Fees, Professional & Other Services (6161xxxx-61699xxx)		•	
605710 Engineering	3,000	3,000	3,000

SCHEDULE B CONTRACTUAL SERVICES

Univ of Southern Mississippi - Gulf Coast Research Lab (443-00)

MINOR OBJECT OF EXPENDITURE	(1) Actual Expenses FY Ending June 30, 2018	(2) Estimated Expenses FY Ending June 30, 2019	(3) Requested for FY Ending June 30, 2020
605740 Medical	405	405	405
605750 Instructional Services	200	200	
605770 Lab and Testing	2,494	2,494	2,494
605780 Energy Management	2,500	5,000	5,000
605790 Other Professional Fees and Services	11,273	11,273	10,455
605795 Police Security Services	(2,791)	(2,791)	(2,791)
Total	17,081	19,581	18,563
G. Other Contractual Services (61700xxx-61790xxx, 61900xxx)		•	
Other Contractual Services	921,507	410,836	651,850
Dues Dues	5,149	5,149	5,149
Property Insurance Property Insurance	510,183	620,000	620,000
PS eRefDb Library PS eRefDb Library	104,000	104,000	104,000
Subscriptions Subscriptions	3,581	3,581	3,581
Total	1,544,420	1,143,566	1,384,580
H. Information Technology (61800xxx-61890xxx)		•	
Data	2,444	2,392	3,000
Total	2,444	2,392	3,000
I. Other (61910xxx-61990xxx)			
Other	1,120	1,428	1,000
Total	1,120	1,428	1,000
Grand Total			
(Enter on Line 1-B of Form MBR-1)	2,538,818	2,316,515	2,606,505
Funding Summary:			
General Funds	1,962,737	1,833,262	2,123,252
State Support Special Funds	34,820	33,463	33,463
Federal Funds			
Other Special Funds	541,261	449,790	449,790
Total Funds	2,538,818	2,316,515	2,606,505

SCHEDULE C COMMODITIES

Univ of Southern Mississippi - Gulf Coast Research Lab (443-00)

MINOR OBJECT OF EXPENDITURE	(1) Actual Expenses FY Ending June 30, 2018	(2) Estimated Expenses FY Ending June 30, 2019	(3) Requested for FY Ending June 30, 2020
A. Maintenance & Constr. Materials & Supplies (62000xxx, 62015:	xxx)		
606010 Land Improvement Supplies	1,746	5,000	10,000
606020 Building Construction Supplies	18,998	100,000	125,000
606030 Paints and Preservatives	6,894	11,386	15,000
606040 Hardware, Plumbing & Elect	136,709	175,000	180,016
606050 Custodial Supplies	18,616	25,000	25,000
606090 Other maint materials	1,015	5,000	5,000
Total	183,978	321,386	360,016
B. Printing & Office Supplies & Materials (62010xxx, 62085xxx, 62	2100xxx, 62125xxx, 62400xxx)	·	
6061 Other Office Supplies	16,162	10,981	13,850
606110 Printing, Binding and padding	8,150	8,150	8,150
606114 Specialty Printing	1,187	2,000	2,000
606120 Duplication	805	1,000	1,000
Total	26,304	22,131	25,000
C. Equipment Repair Parts, Supplies & Acces. (6205xxxx, 62072xx	x, 62110xxx, 62115xxx, 62120xx	x, 62130xxx)	
606210 Fuel and Oil	118,666	149,019	150,000
606230 Tires	295	766	1,000
606240 Repair and Replacement Parts	49,578	75,000	84,000
606250 Shop Supplies	5,561	10,000	10,000
606290 Other tools	4,722	5,000	5,000
Total	178,822	239,785	250,000
D. Professional & Sci. Supplies and Materials (62025xxx, 62030xxx	x, 62070xxx, 62095xxx, 62105xxx	, 6212xxxx)	
606310 Lab and Testing Supplies	35,947	50,000	50,000
606320 Photo and reprod supplies	152	500	500
606330 Drugs and Chemicals for analysis	3,154	3,500	3,500
606350 Other chemicals	3,388	5,000	5,000
606390 Other	4,393	6,000	6,000
Total	47,034	65,000	65,000
E. Other Supplies & Materials (62005xxx, 62015xxx, 62020xxx, 620		60xxx, 62065xxx, 62075x	xx-62080xxx,
62090xxx, 62115xxx, 62135xxx, 62140xxx, 62405xxx, 62415xxx, 625 606415 Data Processing Equip <\$5000	500xxx-62999xxx) 62,056	60,000	60,000
		7,000	,
606417 Scientific Equip <\$5000	6,381		7,000
606440 Food for persons	43,131	25,000	25,000
606450 Feed for Animals	43,019	40,000	40,000

Univ of Southern Mississippi - Gulf Coast Research Lab (443-00)

MINOR OBJECT OF EXPENDITURE	(1) Actual Expenses FY Ending June 30, 2018	(2) Estimated Expenses FY Ending June 30, 2019	(3) Requested for FY Ending June 30, 2020
606495 Furniture under \$1000	4,931	5,000	5,000
Total	460,449	345,770	294,056
Grand Total			
(Enter on Line 1-C of Form MBR-1)	896,587	994,072	994,072
Funding Summary:			
General Funds	693,143	786,696	786,696
State Support Special Funds	12,297	14,360	14,360
Federal Funds			
Other Special Funds	191,147	193,016	193,016
Total Funds	896,587	994,072	994,072

SCHEDULE D-1 CAPITAL OUTLAY OTHER THAN EQUIPMENT

Univ of Southern Mississippi - Gulf Coast Research Lab (443-00)

MINOR OBJECT OF EXPENDITURE	(1) Actual Expenses FY Ending June 30, 2018	(2) Estimated Expenses FY Ending June 30, 2019	(3) Requested for FY Ending June 30, 2020
C. Infrastructure & Other (63100xxx)	· · · · · · · · · · · · · · · · · · ·		
Infrastructure	9,627	10,000	10,000
Total	9,627	10,000	10,000
Grand Total			
(Enter on Line 1-D-1 of Form MBR-1)	9627	10000	10000
Funding Summary:			
General Funds	7,443	7,914	7,914
State Support Special Funds	132	144	144
Federal Funds			
Other Special Funds	2,052	1,942	1,942
Total Funds	9,627	10,000	10,000

SCHEDULE D-2 CAPITAL OUTLAY EQUIPMENT

Univ of Southern Mississippi - Gulf Coast Research Lab (443-00)

	Act. FY Ending June 30, 2018		Est. FY Ending June 30, 2019		Req. FY Ending June 30, 2020	
EQUIPMENT BY ITEM	No. of Units	Total Cost	No. of Units	Total Cost	No. of Units	Total Cost

F. Other Equipment (63200xxx)				
Other equipment	83,521	83,521	214,771	214,771
Total	83,521		214,771	214,771
Grand Total				
(Enter on Line 1-D-2 of Form MBR-1)	83,521		214,771	214,771
Funding Summary:				
General Funds	64,569		169,967	169,96
State Support Special Funds	1,145		3,102	3,102
Federal Funds				
Other Special Funds	17,807		41,702	41,702
Total Funds	83,521		214,771	214,77

SCHEDULE D-3 PASSENGER/WORK VEHICLES

Univ of Southern Mississippi - Gulf Coast Research Lab (443-00)

MINOR OBJECT OF EXPENDITUREInventory June 30, 2018No. of UnitsTotal CostNo. of UnitsTotal CostNo. of UnitsTotal Cost	MINOR OBJECT OF EXPENDITURE	Vehicle	Act. FY	Ending June 30, 2018	Est. FY	Ending June 30, 2019	Req. FY	Ending June 30, 2020
		June 30,		Total Cost		Total Cost		Total Cost

GRAND TOTAL		
(Enter on Line 1-D-3 of Form MBR-1)		
Funding Summary:		
General Funds		
State Support Special Funds		
Federal Funds		
Other Special Funds		
Total Funds		

SCHEDULE D-4 WIRELESS COMMUNICATION DEVICES

Univ of Southern Mississippi - Gulf Coast Research Lab (443-00)

	Device	Act. FY	Ending June 30, 2018	Est. FY	Ending June 30, 2019	Req. FY	Ending June 30, 2020
MINOR OBJECT OF EXPENDITURE	Inventory June 30, 2018	No. of Devices	Actual Cost	No. of Devices	Estimated Cost	No. of Devices	Requested Cost

Grand Total (Enter on Line 1-D-4 of Form MBR-1)		
Funding Summary:		
General Funds		
State Support Special Funds		
Federal Funds		
Other Special Funds		
Total Funds		

SCHEDULE E SUBSIDIES, LOANS & GRANTS

Univ of Southern Mississippi - Gulf Coast Research Lab (443-00)

MINOR OBJECT OF EXPENDITURE	(1) Actual Expenses FY Ending June 30, 2018	(2) Estimated Expenses FY Ending	(3) Requested for FY Ending June 30, 2020
	June 30, 2018	June 30, 2019	June 30, 2020

B. Grants to I.H.L. & Other Political Subdivisions (67650xxx-67670xxx)			
Grants	175,000	175,000	175,000
Total	175,000	175,000	175,000
E. Other (67000xxx-67019xxx, 67021xxx-67199xxx, 67998xxx, 68500xxx-6	58860xxx, 70045xxx-7008	0xxx, 80000xxx-80500xx	xx)
Other	84,091	121,821	121,821
Total	84,091	121,821	121,821
Grand Total			
(Enter on Line 1-E of Form MBR-1)	259,091	296,821	296,821
Funding Summary:			
General Funds		234,900	234,900
State Support Special Funds	21,777	4,288	4,288
Federal Funds			
Other Special Funds	237,314	57,633	57,633
Total Funds	259,091	296,821	296,821

NARRATIVE 2020 BUDGET REQUEST

Univ of Southern Mississippi - Gulf Coast Research Lab (443-00)

Name of Agency

The Gulf Coast Research Laboratory (GCRL) is administered through the University of Southern Mississippi's Vice President of Research and the College of Arts and Sciences. Focused on advancing the knowledge and technology needed to understand and responsibly use and sustain Mississippi's marine and coastal resources, the GCRL is a robust and growing research, education, and outreach enterprise. The State appropriation is critical for leveraging more than \$8 million support annually from federal agencies and other sources. GCRL units and programs are located at two sites in Ocean Springs:

* the original 50-acre site on Halstead Road

* the Cedar Point site adjacent to the Gulf Islands National Seashore

The Halstead Road site is adjacent to the Mississippi Sound and is surrounded by bayous and salt marshes that provide a natural laboratory for researchers and students. The site's buildings house research and teaching laboratories, classrooms, and offices where researchers, technical and support personnel, and graduate and undergraduate students work. Three of GCRL's four core research and academic units are located at Halstead Road: the Center for Fisheries Research and Development and the Department of Coastal Sciences, which includes the GCRL Summer Field Program. The GCRL Museum and Ichthyological Research Collection is also incorporated into the Department. Key support units at Halstead Road include the Gunter Library, Business Office, Vessel Operations, External Relations, and iTech support.

The 224-acre Cedar Point site is still under development with 16 buildings completed and currently in use. The site houses the main GCRL Physical Plant support complex and the fourth of GCRL's primary research and academic units and the Thad Cochran Marine Aquaculture Center. This Center utilizes bio secure facilities for the expansion of marine aquaculture using recirculating systems developed by GCRL. Construction of the new multi-building Marine Education Center reached substantial completion in December of 2018 and is now located at Cedar Point.

The Point Cadet Teaching Site in Biloxi is the docking and staging area for GCRL's 97-foot research vessel, the R/V Tommy Munro.

FY 2020 Needs Assessments (Requested Funds)

Decision Unit 1: Recover FY 2016 Appropriations (\$869,958)

1. Research and academic growth at GCRL has resulted in increased laboratory operations and associated maintenance and safety management needs. Restoring funding to FY16 appropriation balances will provide needed resources to safely manage and maintain laboratories through training and additional staffing.

2. A recent review of physical plant staffing found GCRL to be "significantly understaffed and underfunded" relative to other academic institutions of its size according to Association of Physical Plant Administrators (APPA) guidelines and unable to prevent continuing deterioration of its physical plant. The construction of multiple new buildings at the GCRL Cedar Point site will also require additional physical plant support. The restoration of funds to FY16 appropriation balances will help to close this gap on funding needs for additional physical plant personnel.

Decision Unit 2: Health Plan Cost Increase (\$6,061) Funds are requested to cover the increased cost of health insurance.

Decision Unit 3: PERS increase (\$70,463) Funds are requested to cover the increased cost of PERS.

Univ of Southern Mississippi - Gulf Coast Research Lab (443-00)

Name of Agency

Employee's Name	Destination	Purpose	Travel Cost	Funding Source
ANDRES, MICHAEL	PORT ST. JOE, FL	Observation	699	
				LF- GENERATING
ANDRES, MICHAEL	PORT ST. JOE, FL	Observation	13	GENERAL/SE
				LF- GENERATING
ANDRES, MICHAEL	PORT ST. JOE, FL	Observation	247	
				LF- GENERATING
APEITOS, ANGELOS	MOBILE AL	Conf/Semnr/Wkshp	180	GENERAL/SE LF-
				GENERATING
APEITOSANG-001	MOBILE AL	Business Meeting	180	GENERAL/SE LF-
				GENERATING
BOSARGE, TIFFANY	TAMPA,FL	Conf/Semnr/Wkshp	354	GENERAL/SE LF-
				GENERATING
BUTLER, CHRIS	AMERICAN FISHERS SOCIETY	Registration Fees	480	GENERAL/SE LF-
	SOCIETT			GENERATING
Enterprise Car Rental	Various	Business Meeting	1,532	GENERAL/SE LF-
				GENERATING
FERGUSON, JASON	LEXINGTON, KY	Business Meeting	1,376	GENERAL/SE LF-
				GENERATING
FERGUSON, JASON	LEXINGTON, KY	Business Meeting	763	GENERAL/SE LF-
				GENERATING
FERGUSON, JASON	LEXINGTON, KY	Business Meeting	595	GENERAL/SE LF-
				GENERATING
FIRTH,MARGARET	CARBONDALE, IL	Business Meeting	833	
				LF- GENERATING
FIRTH,MARGARET	CARBONDALE, IL	Business Meeting	4	
				LF- GENERATING
GC II xfer expenses	n/a	n/a	399	
				LF- GENERATING
GIBSON,DYAN	AMERICAN FISHERS	Registration Fees	480	
	SOCIETY			LF- GENERATING
GRANTHAM, PATRICK	AMERICAN FISHERS SOCIETY	Registration Fees	290	GENERAL/SE LF-
				GENERATING
HENDON, JOSEPH R	TUCKERTON, NJ	Conf/Semnr/Wkshp	50	GENERAL/SE LF-
				GENERATING

Univ of Southern Mississippi - Gulf Coast Research Lab (443-00)

Name of Agency

Employee's Name	Destination	Purpose	Travel Cost	Funding Source
HENDON, JOSEPH R	TUCKERTON, NJ	Conf/Semnr/Wkshp	26	
				LF- GENERATING
HENDON, JOSEPH R	TUCKERTON, NJ	Conf/Semnr/Wkshp	539	GENERAL/SE
				LF- GENERATING
HENDON, JOSEPH R	TUCKERTON, NJ	Business Meeting	298	GENERAL/SE LF-
				GENERATING
HENDON,JOSEPH R	TUCKERTON, NJ	Business Meeting	63	GENERAL/SE LF-
				GENERATING
HENDON, JOSEPH R	TUCKERTON, NJ	Business Meeting	391	GENERAL/SE LF-
				GENERATING
HENDON, JOSEPH R	ST.PETERSBURG, FL	Conf/Semnr/Wkshp	115	GENERAL/SE LF-
				GENERATING
HENDON, JOSEPH R	ST.PETERSBURG, FL	Conf/Semnr/Wkshp	351	GENERAL/SE LF-
				GENERATING
HENDON, JOSEPH R	ST.PETERSBURG, FL	Conf/Semnr/Wkshp	26	GENERAL/SE LF-
				GENERATING
HENDON, JOSEPH R	ST.PETERSBURG, FL	Conf/Semnr/Wkshp	583	GENERAL/SE LF-
				GENERATING
HENDON, JOSEPH R	MOBILE, AL	Business Meeting	120	GENERAL/SE LF-
				GENERATING
HENDON, JOSEPH R	MOBILE, AL	Business Meeting	95	GENERAL/SE LF-
				GENERATING
HENDON, JOSEPH R	MOBILE, AL	Business Meeting	28	GENERAL/SE LF-
				GENERATING
HENDON, JOSEPH R	WASHINGTON, DC	Conf/Semnr/Wkshp	764	
				LF- GENERATING
HENDON, JOSEPH R	WASHINGTON, DC	Conf/Semnr/Wkshp	26	GENERAL/SE LF-
				GENERATING
HENDON, JOSEPH R	WASHINGTON, DC	Conf/Semnr/Wkshp	730	GENERAL/SE LF-
				GENERATING
HENDON, JOSEPH R	WASHINGTON, DC	Conf/Semnr/Wkshp	75	GENERAL/SE LF-
				GENERATING
HENDON, JOSEPH R	WASHINGTON, DC	Conf/Semnr/Wkshp	96	GENERAL/SE LF-
				GENERATING

Univ of Southern Mississippi - Gulf Coast Research Lab (443-00)

Name of Agency

Employee's Name	Destination	Purpose	Travel Cost	Funding Source
HENDONJOSE-001	TUCKERTON, NJ	Business Meeting	850	
				LF- GENERATING
HENDONJOSE-001	WASHINGTON, DC	Business Meeting	147	
				LF- GENERATING
HIGGS, JEREMY	AMERICAN FISHERS SOCIETY	Registration Fees	275	GENERAL/SE LF-
				GENERATING
HIGGS,JEREMY	AMERICAN FISHERS SOCIETY	Registration Fees	290	LF-
			(120)	GENERATING
JACQUET,CASSIDY	AMERICAN FISHERS SOCIETY	Registration Fees	(130)	GENERAL/SE LF- GENERATING
JAMES,JESSI	MURFREESBORO, TN	Conf/Semnr/Wkshp	764	
ALEXANDRIA				LF- GENERATING
JAMES, JESSI	BATON ROUGE, LA	Conf/Semnr/Wkshp	203	
ALEXANDRIA				LF- GENERATING
KUYKENDALL, KELSEY	NEW ORLEANS, LA	Conf/Semnr/Wkshp	34	GENERAL/SE LF-
				GENERATING
KUYKENDALL, KELSEY	NEW ORLEANS, LA	Business Meeting	3	GENERAL/SE LF-
				GENERATING
KUYKENDALL,KELSEY	NEW ORLEANS, LA	Research and Teaching	34	GENERAL/SE LF-
				GENERATING
KUYKENDALL,KELSEY	NEW ORLEANS, LA	Research and Teaching	3	LF-
VUVVENDALL VELSEV	NEW ODI FANGLA	Descende and Tasshing	34	GENERATING GENERAL/SE
KUYKENDALL,KELSEY	NEW ORLEANS, LA	Research and Teaching	34	LF-
KUYKENDALL,KELSEY	NEW ORLEANS. LA	Research and Teaching	3	GENERATING GENERAL/SE
KUI KENDALL, KELSE I	NEW ORLEANS, LA	Research and reaching	5	LF-
				GENERATING
KUYKENDALL,KELSEY	NEW ORLEANS, LA	Research and Teaching	34	GENERAL/SE LF-
				GENERATING
KUYKENDALL,KELSEY	NEW ORLEANS, LA	Research and Teaching	3	GENERAL/SE LF-
				GENERATING
KUYKENDALL,KELSEY	NEW ORLEANS, LA	Research and Teaching	34	LF-
				GENERATING
KUYKENDALL,KELSEY	NEW ORLEANS, LA	Research and Teaching	34	LF-
				GENERATING

Univ of Southern Mississippi - Gulf Coast Research Lab (443-00)

Name of Agency

Employee's Name	Destination	Purpose	Travel Cost	Funding Source
KUYKENDALL,KELSEY	NEW ORLEANS, LA	Research and Teaching	3	GENERAL/SE LF-
				GENERATING
KUYKENDALL,KELSEY	NEW ORLEANS, LA	Research and Teaching	34	GENERAL/SE LF-
				GENERATING
KUYKENDALL,KELSEY	NEW ORLEANS, LA	Research and Teaching	3	GENERAL/SE LF-
				GENERATING
KUYKENDALL,KELSEY	NEW ORLEANS, LA	Research and Teaching	34	LF-
				GENERATING
KUYKENDALL,KELSEY	NEW ORLEANS, LA	Research and Teaching	3	GENERAL/SE LF- GENERATING
KUYKENDALL,KELSEY	NEW ORLEANS, LA	Research and Teaching	34	
KUIKENDALL,KELSEI	NEW ORLEANS, LA	Research and reaching	54	GENERAL/SE LF- GENERATING
KUYKENDALL,KELSEY	NEW ORLEANS, LA	Research and Teaching	3	
110 1 111 (2 1 122),122 02 1		resonant and reaching		LF- GENERATING
KUYKENDALL,KELSEY	NEW ORLEANS, LA	Research and Teaching	34	GENERAL/SE
	,			LF- GENERATING
KUYKENDALL, KELSEY	NEW ORLEANS, LA	Research and Teaching	3	GENERAL/SE
				LF- GENERATING
KUYKENDALL, KELSEY	NEW ORLEANS, LA	Research and Teaching	34	GENERAL/SE LF-
				GENERATING
KUYKENDALL, KELSEY	NEW ORLEANS, LA	Research and Teaching	3	LF-
				GENERATING
LAMEY,AARON	NASHVILLE, TN	Conf/Semnr/Wkshp	692	LF-
				GENERATING
LEE, LARISA	BATON ROUGE, LA	Recruitment	198	GENERAL/SE LF-
				GENERATING
Misc Adjustments	n/a	n/a	334	GENERAL/SE LF-
				GENERATING
MISSISSIPPI ECONOMIC COUNCIL	CAPITAL DAY 2018 INDIVIDUAL	Other	72	LF-
	REGISTRATION			GENERATING
MOELLER,PAMELA	NEW ORLEANS, LA	Business Meeting	104	LF-
				GENERATING
MOELLER,PAMELA	NEW ORLEANS, LA	Business Meeting	31	GENERAL/SE LF-
				GENERATING

Univ of Southern Mississippi - Gulf Coast Research Lab (443-00)

Name of Agency

Note: All expenditures recorded on this form must be totaled and said total must agree with the out-of-state travel amount indicated for FY 2018 on Form Mbr-1, line 1.A.2.b.

Employee's Name	Destination	Purpose	Travel Cost	Funding Source
SISON, DIANE R	TULSA, OK	Conf/Semnr/Wkshp	6	GENERAL/SE LF-
				GENERATING
SISON, DIANE R	TULSA, OK	Conf/Semnr/Wkshp	618	GENERAL/SE LF-
			102	GENERATING
SISON,DIANE R	TULSA, OK	Conf/Semnr/Wkshp	102	GENERAL/SE LF- GENERATING
SISON, DIANE R	TULSA, OK	Conf/Semnr/Wkshp	(720)	GENERAL/SE
Sison, Dirite K	TOLDA, OK	Com/Semin/ Wishp	(120)	LF-
				GENERATING
STEWARD,LAURA	AMERICAN FISHERS SOCIETY	Registration Fees	290	GENERAL/SE LF-
	SOCIETT			GENERATING
THOMA, BRENT	FLORIDA	Performance	316	GENERAL/SE
				LF- GENERATING
THOMA,BRENT	FLORIDA	Performance	82	GENERAL/SE
THOWN, DICEIVI	TEORIDA	Terrormance	02	LF-
				GENERATING
THOMA,BRENT	FLORIDA	Observation	1,311	GENERAL/SE LF-
				GENERATING
TILLEY, JASON	AMERICAN FISHERS	Registration Fees	170	GENERAL/SE
	SOCIETY			LF-
WELDON,BENJAMIN	CARBONDALE, IL	Recruitment	833	GENERATING GENERAL/SE
WELDON, DENJAMIN	CARDONDALL, IL	Recruitment	655	LF-
				GENERATING
WELDON,BENJAMIN	RODGERS, AK	Conf/Semnr/Wkshp	980	GENERAL/SE
				LF- GENERATING

Total Out of State Cost

\$ 21,023

FEES, PROFESSIONAL AND OTHER SERVICES

Univ of Southern Mississippi - Gulf Coast Research Lab (443-00)

Name of Agency

TYPE OF FEE AND NAME OF VENDOR	Retired w/ PERS	(1) Actual Expenses FY Ending June 30, 2018	(2) Estimated Expenses FY Ending June 30, 2019	(3) Requested Expenses FY Ending June 30, 2020	Fund Source
605710 Engineering					
Compton Engineering/Consulting Services for Repairs					
Comp. Rate: \$3000/year	no	3,000	3,000	3,000	Genera
Total 605710 Engineering	•	3,000	3,000	3,000	
605740 Medical					
Medical Analysis/Drug Testing					
Comp. Rate: \$45/test	no	405	405	405	Genera
Total 605740 Medical		405	405	405	
605750 Instructional Services					
Red Cross/CPR Training					
Comp. Rate: \$200/year	no	200	200		Genera
Total 605750 Instructional Services		200	200		
605770 Lab and Testing					
Medical Analysis/Drug Testing					
Comp. Rate: \$45/test	no	225	225	225	Genera
MS Dept of health/Registration/License					
Comp. Rate: \$1885/year	no	1,885	1,885	1,885	Genera
Regions Bank/Testing					
Comp. Rate: \$384/year	no	384	384	384	Genera
Total 605770 Lab and Testing		2,494	2,494	2,494	
605790 Other Professional Fees and Services					
Notary Public Underwriters of MS/Notary					
Comp. Rate: \$170/notary	no	340	340	340	Genera
Regions Bank/Credit Card Services					
Comp. Rate: \$762/year	no	762	762	762	Genera
Sample Processing/Sample processing Comp. Rate: \$252/batch	no	2,078	2,078	1,260	Genera
Thad Cochran Aquaculture Processing/Thad Cochran Aquaculture <i>Comp. Rate:</i> \$4875/year	no	4,875	4,875	4,875	Genera
TMA/Computer system	по	-,075	4,075	-,075	Genera
Comp. Rate: \$3218/year	no	3,218	3,218	3,218	Genera
Total 605790 Other Professional Fees and Services	110	11,273	11,273	10,455	Genera
605795 Police Security Services					
Police Security/Security					
Comp. Rate: -2791/Year	no	(2,791)	(2,791)	(2,791)	Genera
Total 605795 Police Security Services		(2,791)	(2,791)	(2,791)	

605780 Energy Management

Facility Solutions Consulting/Energy Management

FEES, PROFESSIONAL AND OTHER SERVICES

Univ of Southern Mississippi - Gulf Coast Research Lab (443-00)

TYPE OF FEE AND NAME OF VENDOR	Retired w/ PERS	(1) Actual Expenses FY Ending June 30, 2018	(2) Estimated Expenses FY Ending June 30, 2019	(3) Requested Expenses FY Ending June 30, 2020	Fund Source
Comp. Rate: \$500/month	no	2,500	5,000	5,000	General
Total 605780 Energy Management		2,500	5,000	5,000	
GRAND TOTAL		17,081	19,581	18,563	

VEHICLE PURCHASE DETAILS

Univ of Southern Mississippi - Gulf Coast Research Lab (443-00)

Name of Agency

Year Model

Person(s) Assigned To

Vehicle Purpose/Use

ReplacementFY2020Or New?Req. Cost

TOTAL VEHICLE REQUEST

VEHICLE INVENTORY AS OF JUNE 30, 2018

Univ of Southern Mississippi - Gulf Coast Research Lab (443-00)

Vehicle	Vahiala Description	Model	Model	Person(s) Assigned To	Purpose/Use	Teg Number	Mileage on	Average Miles	Replacemen	nt Proposed
Туре	Vehicle Description	Year	Widder	Person(s) Assigned To	r ur pose/ Use	Tag Number	6-30-2018	per Year	FY2019	FY2020

VEHICLE POOL MEMBER LIST 2020 BUDGET REQUEST

Univ of Southern Mississippi - Gulf Coast Research Lab (443-00)

Name of Agency

N/A

PRIORITY OF DECISION UNITS FISCAL YEAR 2020

Name of Agency

Pr	rogram	Decision Unit	Object	Amount
Priority # 1				
	rogram # 1: Ir	nstruction		
	C	Recover FY16 Appropriations		
			Salaries	144,992
			Contractual	72,497
			Totals	217,489
			General Funds	217,489
Pr	rogram # 2: R	esearch		
		Restore FY16 Appropriations		
			Salaries	144,992
			Contractual	72,497
			Totals	217,489
			General Funds	217,489
Pr	rogram # 4: Ir	astitutional Support		
		Restore FY16 Appropriations		
			Salaries	144,992
			Contractual	72,497
			Totals	217,489
			General Funds	217,489
Pr	rogram # 5: O	peration & Maintenance		
		Restore FY16 Apprpriations		
			Salaries	144,992
			Contractual	72,499
			Totals	217,491
			General Funds	217,491
Priority # 2				
Pr	rogram # 1: Ir			
		Health Plan Cost Increase		
			Salaries	1,455
			Totals	1,455
			General Funds	1,455
Pr	rogram # 2: R			
		Health Plan Cost Increase		

Salaries

Totals

General Funds

1,455

1,455

1,455

PRIORITY OF DECISION UNITS FISCAL YEAR 2020

Univ of Southern Mississippi - Gulf Coast Research Lab (443-00) Name of Agency

	Program	Decision Unit	Object	Amount
	Program # 3: P	Public Service		
		Health Plan		
			Salaries	241
			Totals	241
			General Funds	241
	Program # 4: I	nstitutional Support		
		Health Plan Cost Increase		
			Salaries	1,152
			Totals	1,152
			General Funds	1,152
	Program # 5: C	Dperation & Maintenance		
		Health Plan Cost Increase		
			Salaries	1,758
			Totals	1,758
			General Funds	1,758
ority # 3				
	Program # 1: I	nstruction		
		PERS Increase		
			Salaries	16,911
			Totals	16,911
			General Funds	16,911
	Program # 2: F	Research		
		PERS Increase		
			Salaries	16,911
			Totals	16,911
			General Funds	16,911
	Program # 3: P	Public Service		
		PERS Increase		
			Salaries	2,819
			Totals	2,819
			General Funds	2,819
	Program # 4: I	nstitutional Support		
		PERS increase		
			Salaries	13,388
			Totals	13,388
			General Funds	13,388

PRIORITY OF DECISION UNITS FISCAL YEAR 2020

Univ of Southern Mississippi - Gulf Coast Research Lab (443-00) Name of Agency

 Program	Decision Unit	Object	Amount
Program # 5: 0	Operation & Maintenance		
	PERS increase		
		Salaries	20,434
		Totals	20,434
		General Funds	20,434

CAPITAL LEASES

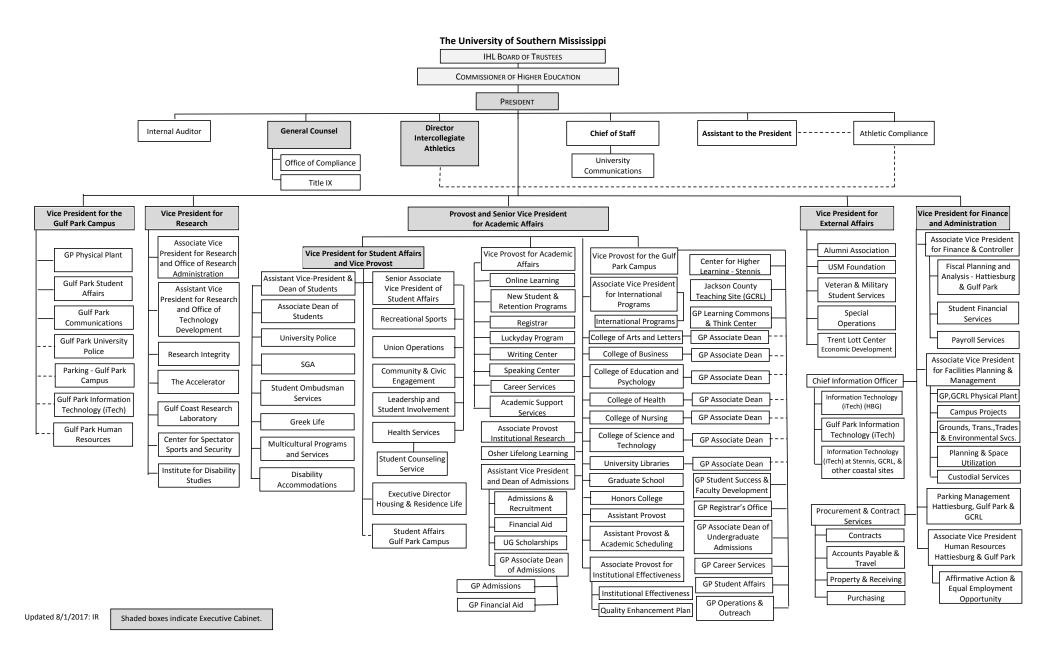
Univ of Southern Mississippi - Gulf Coast Research Lab (443-00)

						Amou	int of Each Pay	yment		Г	Total of Payme	nts To Be Mad	e	
	Original	Original No. of	No. of Months	Last		A	Actual FY 2018	8	Est	timated FY 20)19	Re	quested FY 20)20
VENDOR/ ITEM LEASED	Date of Lease	Months of Lease	Remaining on 6-30-18	Payment Date	Interest Rate	Principal	Interest	Total	Principal	Interest	Total	Principal	Interest	Total

Summary of 3% General Fund Program Reduction to FY 2019 Appropriated Funding by Major Object

Univ of Southern Mississippi - Gulf Coast Research Lab (443-00)

Major Object	FY2019 General Fund Reduction	EFFECT ON FY2019 STATE SUPPORT SPECIAL FUNDS	EFFECT ON FY2019 FEDERAL FUNDS	EFFECT ON FY2019 OTHER SPECIAL FUNDS	TOTAL 3% REDUCTIONS
SALARIES, WAGES, FRINGE	(234,669)				(234,669)
TRAVEL					
CONTRACTUAL					
COMMODITIES					
OTHER THAN EQUIPMENT					
EQUIPMENT					
VEHICLES					
WIRELESS COMM. DEVS.					
SUBSIDIES, LOANS, ETC					
TOTALS	(234,669)				(234,669)



BOARD OF TRUSTEES OF STATE INSTITUTIONS OF HIGHER LEARNING STATE OF MISSISSIPPI

Schedule A

Salaries and Wages

Agency: USM - Gulf Coast Research Laboratory - 443-00

	Actual Expenses		Estimated Expenses		Required for	
	FY Ending		FY Ending		FY Ending	
	June 30, 2018		June 30, 2019		June 29, 2020	
CURRENT POSITIONS:	FTE	Dollars	FTE	Dollars	FTE	Dollars
1100 - Exec, Admin & Managerial 1200 - Faculty	0.00	0	0.00	0	0.00	0
9 month	15.00	1,163,070	16.00	1,341,774	16.00	1,341,774
12 month	1.00	49,492	1.00	57,096	1.00	57,096
Other	0.00	24,746	0.00	<u>28,548</u>	0.00	28,548
Total Faculty	16.00	1,237,309	17.00	1,427,418	17.00	1,427,418
1300 - Professional Non-faculty	26.00	1,482,006	29.00	1,709,714	29.00	1,709,714
1400 - Clerical and Secretarial	8.00	248,965	9.00	287,218	9.00	287,218
1500 - Technical & Paraprofessional	13.00	455,195	17.00	525,135	17.00	525,135
1600 - Skilled Crafts	2.00	97,264	4.00	112,208	4.00	112,208
1700 - Services/Maintenance	8.00	267,706	16.00	308,839	16.00	308,839
1800 - Students	<u>6.00</u>	<u>199,910</u>	6.00	230,626	6.00	230,626
TOTAL	79.00	3,988,355	98.00	4,601,159	98.00	4,601,159

NEW POSITIONS REQUIRED FOR FY 2020:

1100 - Exec, Admin & Managerial

1200 - Faculty 9 month 12 month Other

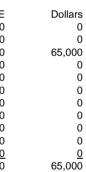
- 1300 Professional Non-faculty
- 1400 Clerical and Secretarial
- 1500 Technical & Paraprofessional
- 1600 Skilled Crafts
- 1700 Services/Maintenance
- 1800 Students
- TOTAL

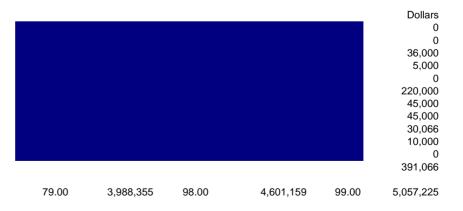
PROMOTIONS, REALIGNMENTS,

- RECLASSIFICATIONS FOR FY 2020: 1100 - Exec, Admin & Managerial 1200 - Faculty 9 month 12 month Other 1300 - Professional Non-faculty
- 1400 Clerical and Secretarial
- 1500 Technical & Paraprofessional
- 1600 Skilled Crafts
- 1700 Services/Maintenance 1800 - Students
- TOTAL

GRAND TOTAL Salaries and Wages







BOARD OF TRUSTEES OF STATE INSTITUTIONS OF HIGHER LEARNING STATE OF MISSISSIPPI

Schedule A-1 Fringe Benefits

Agency: USM - Gulf Coast Research Laboratory - 4

CURRENT POSITIONS:	Actual Expenses FY Ending 6/30/2018	Estimated Expenses FY Ending 6/30/2019	Continuation Required for FY Ending 6/30/2020
 3910 - Employees' Retirement Matching 3920 - FICA Matching 3930 - Workers' Compensation 3940 - Health Insurance Contribution 3950 - Group Life Insurance 3960 - Civil Service (Agriculture Units) 3970 - Unemployment Tax 3980 - Remission of Fees TOTAL Fringe Benefits for Continuing Employees ESTIMATED FRINGE BENEFITS REQUIRED 	$584,680 \\ 280,904 \\ 55,932 \\ 268,992 \\ 6,059 \\ 4,244 \\ 8,878 \\ \underline{30,449} \\ 1,240,138$	702,444 337,482 67,198 323,171 7,279 5,099 10,666 <u>36,582</u> 1,489,921	$702,444\\337,482\\67,198\\323,171\\7,279\\5,099\\10,666\\\underline{36,582}\\1,489,921$
FOR NEW POSITIONS FOR FY 2020: 3910 - Employees' Retirement Matching 3920 - FICA Matching 3930 - Workers' Compensation 3940 - Health Insurance Contribution 3950 - Group Life Insurance 3960 - Civil Service (Agriculture Units) 3970 - Unemployment Tax 3980 - Remission of Fees TOTAL Fringe Benefits for New Positions			9,923 4,768 949 4,565 103 72 151 <u>517</u> 21,048
FRINGE BENEFITS FOR PROMOTIONS, REALIGNMENTS, RECLASSIFICATIONS FOR FY 2020:			130,166 28,684 5,711 12,859 619 433 907 <u>0</u> 179,378
GRAND TOTAL Fringe Benefits	1,240,138	1,489,921	1,690,347
SUBTOTAL SALARIES, WAGES & FRINGE BENEFITS LESS VACANCY RATE TOTAL SALARIES, WAGES & FRINGE BENEFITS	5,228,493 <u>0</u> 5,228,493	6,091,080 <u>-121,821</u> 5,969,259	6,747,572 <u>-121,821</u> 6,625,751

Agency Revenue Source Report - FY18 Data

As Required by HB 831, 2015 Legislative Session And SB 2387, 2016 Legislative Session

Agency Name	University of Southern Mississippi, Gulf Coast Research	Laboratory				
Budget Year	2018					
State Support Sources	Amount Received					
General Funds	7,578,009					
State Support Special Funds	Amount Received					
Education Enhancement Funds	142,782					
Health Care Expendable Funds						
Tobacco Control Funds						
Capital Expense Funds						
Budget Contingency Funds	0					
Working Cash Stabilization Reserve Funds						
Special Funds	Amount Received					
Sample Special Fund #1						
Sample Special Fund #2						
Add Rows for Additional Special Funds	·					
List all Federal Funds as its most specific level, such as an office or division, not the federal department.						
Federal Funds		ion or results promised in order to receive funds				
Sample Federal Fund #1	Fund Summaries should be available October 1, 2018.					
Sample Federal Fund #2						
Description of any Maintenance of Effort agreements entered into with any						
federal agency or subdivision thereof						
Add Rows for Additional Special Funds						

Revenue from Tax, Fine or Fee Assessed Sample Tax, Fine, Fee #1 Copy Entire Section to Add New Item

Amount Assessed Amount Collected Authority to Collect Method of Determining Assessment Method of Collection Amt. & Purpose for which Expended

Amount

N/A Fund Summaries should be available October 1, 2018. Board Policy # 702.03 , Approval of Tuition, Fees, and other student charges N/A

Board Policy # 702.03 , Approval of Tuition, Fees, and other student charges

Purpose

Fund Summaries should be available October 1, 2018.

Amount Transferred to General Fund Authority for Transfer to General Fund Amount Transferred to Another Entity Authority for Transfer to Other Entity Name of Other Entity Fiscal Year-Ending Balance