#### BUDGET REQUEST FOR FISCAL YEAR ENDING JUNE 30, 2024

# 271-00

AGENCY ADDR	ESS			CHIEF EXECUTIVE OF	FICER
	Actual Expenses	Estimated Expenses	Requested For	Requested Over/(Un	nder) Estimated
I. A. PERSONAL SERVICES	June 30,2022	June 30,2023	June 30,2024	AMOUNT	PERCENT
1. Salaries, Wages & Fringe Benefits (Base)	511,135	764,446	806,301		TERCELIT
a. Additional Compensation					
b. Proposed Vacancy Rate (Dollar Amount)					
c. Per Diem					
Total Salaries, Wages & Fringe Benefits	511,135	764,446	806,301	41,855	5.48%
2. Travel		10.000	10.000		
a. Travel & Subsistence (In-State)	7,007	10,000	10,000		
b. Travel & Subsistence (Out-Of-State) c. Travel & Subsistence (Out-Of-Country)	9,515				
Total Travel	16,522	10,000	10,000		
B. CONTRACTUAL SERVICE S (Schedule B)	10,522	10,000	10,000		
a. Tuition, Rewards & Awards					
b. Communications, Transportation & Utilities	2,278	2,278	2,278		
c. Public Information	537	537	537		
d. Rents	138,525	27,882	27,882		
e. Repairs & Service	15,446	15,446	15,446		
f. Fees, Professional & Other Services g. Other Contractual Services	13,282 10,177	13,282 10,177	13,282 14,234	4,057	39.869
h. Data Processing	10,177	10,177	14,234	4,037	39.60%
i. Other	9,520	9,520	9,520		
Total Contractual Services	189,765	79,122	83,179	4,057	5.13%
C. COMMODITIES (Schedule C)					
a. Maintenance & Construction Materials & Supplies					
b. Printing & Office Supplies & Materials	121	121	121		
c. Equipment, Repair Parts, Supplies & Accessories	10,827	5,962	5,962		
d. Professional & Scientific Supplies & Materials	49,585	4,210	4,210		207.00
e. Other Supplies & Materials Total Commodities	76,112 136,645	1,300 11,593	5,300 15,593	4,000	307.69% 34.50%
D. CAPITAL OUTLAY	130,043	11,375	13,375	4,000	34.307
1. Total Other Than Equipment (Schedule D-1)					
2. Equipment (Schedule D-2)					
b. Road Machinery, Farm & Other Working Equipment c. Office Machines, Furniture, Fixtures & Equipment					
d. IS Equipment (Data Processing & Telecommunications) e. Equipment - Lease Purchase					
f. Other Equipment					
Total Equipment (Schedule D-2)					
3. Vehicles (Schedule D-3)					
4. Wireless Comm. Devices (Schedule D-4)					
E. SUBSIDIES, LOANS & GRANTS (Schedule E)	(186,504)				
TOTAL EXPENDITURES	667,563	865,161	915,073	49,912	5.77%
II. BUDGET TO BE FUNDED AS FOLLOWS:					
Cash Balance-Unencumbered					
General Fund Appropriation (Enter General Fund Lapse Below)	667,563	865,161	915,073	49,912	5.77%
State Support Special Funds Federal Funds Other Special Earth (Specific)					
Other Special Funds (Specify)					
Less: Estimated Cash Available Next Fiscal Period					
TOTAL FUNDS (equals Total Expenditures above)	667,563	865,161	915,073	49,912	5.77%
GENERAL FUND LAPSE					
III: PERSONNEL DATA					
Number of Positions Authorized in Appropriation Bill a.) Perm Full	6	6	6		
b.) Perm Part c.) T-L Full					
c.) I-L Full d.) T-L Part					
Average Annual Vacancy Rate (Percentage) a.) Perm Full					
b.) Perm Part					
c.) T-L Full					
d.) T-L Part					
Approved by: Dr. Joseph S. Paul		ubmitted by: Lynn	L. Smith	E /2 6 /2 00	2 10:34 AM

Specify Funding Sources As Shown Below	FY 2022 Actual Amount	% of Line Item	% of Total Budget	FY 2023 Estimated Amount	% of Line Item	% of Total Budget	FY 2024 Requested Amount	% of Line Item	% of Total Budget
1. General State Support Special (Specify)	511,135	100.00		764,446	100.00		806,301	100.00	
2. Budget Contingency Fund									
3. Education Enhancement Fund						1			1
4. Health Care Expendable Fund									1
5. Tobacco Control Fund									1
6. Capital Expense Fund						1			
7. Working Cash Stabilization Reserve Fund									1
8. BP Settlement Fund									1
9. Gulf Coast Restoration Fund									
10. Coronavirus Local Fiscal Recovery Fund									1
11. Coronavirus State Fiscal Recovery Fund						1			
12. Coronavirus State Fiscal Recovery Lost Revenue Fund									1
13. MS Assoc of Ind Colleges and Univ (MAICU) Fund									1
14. Federal Other Special (Specify)									
15.									
16.									
17.									
18.						1			
Total Salaries	511,135		76.57%	764,446		88.36%	806,301		88.119
1. General State Support Special (Specify)	16,522	100.00		10,000	100.00		10,000	100.00	
2. Budget Contingency Fund									1
3. Education Enhancement Fund						1			1
4. Health Care Expendable Fund						1			1
5. Tobacco Control Fund									
6. Capital Expense Fund						1			1
7. Working Cash Stabilization Reserve Fund						1			1
8. BP Settlement Fund									1
9. Gulf Coast Restoration Fund									
10. Coronavirus Local Fiscal Recovery Fund						1			1
11. Coronavirus State Fiscal Recovery Fund									
12. Coronavirus State Fiscal Recovery Lost Revenue Fund									
13. MS Assoc of Ind Colleges and Univ (MAICU) Fund									
14. Federal Other Special (Specify)									
15. Onlet Special (Specify)									
16.									
16. 17.									

Specify Funding Sources As Shown Below	FY 2022 Actual Amount	% of Line Item	% of Total Budget	FY 2023 Estimated Amount	% of Line Item	% of Total Budget	FY 2024 Requested Amount	% of Line Item	% of Total Budget
I. General     State Support Special (Specify)	189,765	100.00		79,122	100.00		83,179	100.00	
2. Budget Contingency Fund									
3. Education Enhancement Fund									
4. Health Care Expendable Fund									
5. Tobacco Control Fund									
6. Capital Expense Fund									
7. Working Cash Stabilization Reserve Fund									
8. BP Settlement Fund									
9. Gulf Coast Restoration Fund									
10. Coronavirus Local Fiscal Recovery Fund									]
11. Coronavirus State Fiscal Recovery Fund									1
12. Coronavirus State Fiscal Recovery Lost Revenue Fund									1
13. MS Assoc of Ind Colleges and Univ (MAICU) Fund									
14. Federal Other Special (Specify)									
15.									
16.									
17.									
18.									
Total Contractual	189,765		28.43%	79,122		9.15%	83,179		9.09%
1. General State Support Special (Specify)	136,645	100.00		11,593	100.00		15,593	100.00	
2. Budget Contingency Fund									1
3. Education Enhancement Fund			-						1
4. Health Care Expendable Fund									1
5. Tobacco Control Fund									1
6. Capital Expense Fund			-						
7. Working Cash Stabilization Reserve Fund			-			-			1
8. BP Settlement Fund			-			-			
9. Gulf Coast Restoration Fund			-			-			
10. Coronavirus Local Fiscal Recovery Fund			-			-			1
11. Coronavirus State Fiscal Recovery Fund						-			
12. Coronavirus State Fiscal Recovery Lost Revenue Fund									
13. MS Assoc of Ind Colleges and Univ (MAICU) Fund						-			
14 E-devel									
14. Federal     Other Special (Specify)       15.									
16.									
17.			-						
								1	
18.									

Specify Funding Sources As Shown Below	FY 2022 Actual Amount	% of Line Item	% of Total Budget	FY 2023 Estimated Amount	% of Line Item	% of Total Budget	FY 2024 Requested Amount	% of Line Item	% of Total Budget
1. General State Support Special (Specify)									
2. Budget Contingency Fund			-						-
3. Education Enhancement Fund			-			-			-
4. Health Care Expendable Fund			-			-			-
5. Tobacco Control Fund			-						1
6. Capital Expense Fund						-			-
7. Working Cash Stabilization Reserve Fund			-			-			1
8. BP Settlement Fund						-			1
9. Gulf Coast Restoration Fund			-			-			-
10. Coronavirus Local Fiscal Recovery Fund			-						-
11. Coronavirus State Fiscal Recovery Fund									-
12. Coronavirus State Fiscal Recovery Lost Revenue Fund			-			-			-
13. MS Assoc of Ind Colleges and Univ (MAICU) Fund			-			-			-
14. Federal Other Special (Specify)						1			1
15. Outer Speelar (Speelar)									1
16.									1
17.									1
18.			-						1
Total Capital Other Than Equipment									
1. General									
State Support Special (Specify) 2. Budget Contingency Fund			-			-			-
3. Education Enhancement Fund						-			-
4. Health Care Expendable Fund			-						-
5. Tobacco Control Fund			-						-
6. Capital Expense Fund						-			-
7. Working Cash Stabilization Reserve Fund									-
8. BP Settlement Fund			-						-
9. Gulf Coast Restoration Fund			-			-			-
10. Coronavirus Local Fiscal Recovery Fund			-			-		_	-
11. Coronavirus State Fiscal Recovery Fund									-
12. Coronavirus State Fiscal Recovery Lost Revenue Fund									-
13. MS Assoc of Ind Colleges and Univ (MAICU) Fund									-
14 E 1 1								-	-
14. Federal Other Special (Specify)									
16.									
17.									
18.									-
Total Capital Equipment									

Specify Funding Sources As Shown Below	FY 2022 Actual Amount	% of Line Item	% of Total Budget	FY 2023 Estimated Amount	% of Line Item	% of Total Budget	FY 2024 Requested Amount	% of Line Item	% of Total Budget
1. General State Support Special (Specify)									
State Support Special (Specify) 2. Budget Contingency Fund						-			-
3. Education Enhancement Fund						-			-
4. Health Care Expendable Fund						-			-
5. Tobacco Control Fund									-
6. Capital Expense Fund									-
7. Working Cash Stabilization Reserve Fund									-
8. BP Settlement Fund									-
9. Gulf Coast Restoration Fund									-
10. Coronavirus Local Fiscal Recovery Fund									-
11. Coronavirus State Fiscal Recovery Fund									
12. Coronavirus State Fiscal Recovery Lost Revenue Fund									
13. MS Assoc of Ind Colleges and Univ (MAICU) Fund			-			-			-
14. Federal Other Special (Specify)									-
15									
16.									
17.									-
18.									
Total Vehicles									
1. General									
State Support Special (Specify) 2. Budget Contingency Fund						-			-
3. Education Enhancement Fund			-			-			-
4. Health Care Expendable Fund			-			-			-
5. Tobacco Control Fund			-			-			-
6. Capital Expense Fund			-			-			-
7. Working Cash Stabilization Reserve Fund			-			-			-
8. BP Settlement Fund			-			-			-
9. Gulf Coast Restoration Fund			-			-			-
			-			-			-
10. Coronavirus Local Fiscal Recovery Fund			-			-			-
11. Coronavirus State Fiscal Recovery Fund			-					_	
12. Coronavirus State Fiscal Recovery Lost Revenue Fund			-			-			-
13. MS Assoc of Ind Colleges and Univ (MAICU) Fund 14. Federal Other Special (Specify)									-
14. Federal Other Special (Specify)		-							
16.		_							
17.		_						_	
					-	4			-
18.									

Specify Funding Sources As Shown Below	FY 2022 Actual Amount	% of Line Item	% of Total Budget	FY 2023 Estimated Amount	% of Line Item	% of Total Budget	FY 2024 Requested Amount	% of Line Item	% of Total Budget
1. General State Support Special (Specify)	(186,504)	100.00							
2. Budget Contingency Fund			_						
3. Education Enhancement Fund			_						
4. Health Care Expendable Fund			_						
5. Tobacco Control Fund									
6. Capital Expense Fund									
7. Working Cash Stabilization Reserve Fund									
8. BP Settlement Fund									
9. Gulf Coast Restoration Fund						] [			
10. Coronavirus Local Fiscal Recovery Fund									
11. Coronavirus State Fiscal Recovery Fund									
12. Coronavirus State Fiscal Recovery Lost Revenue Fund			-						
13. MS Assoc of Ind Colleges and Univ (MAICU) Fund			-						
14. Federal Other Special (Specify)						ĺĺĺ			
15. Outri operation (operation)						] [			
16.									
17.			-			1			
18.									
Total Subsidies	(186,504)		-27.94%						
1. General State Support Special (Specify)	667,563	100.00		865,161	100.00		915,073	100.00	
2. Budget Contingency Fund						1 1			
3. Education Enhancement Fund									
4. Health Care Expendable Fund						1			
5. Tobacco Control Fund						1 1			
6. Capital Expense Fund			-						
7. Working Cash Stabilization Reserve Fund			-			-			
8. BP Settlement Fund									
			-						
9. Gulf Coast Restoration Fund									
9. Gulf Coast Restoration Fund         10. Coronavirus Local Fiscal Recovery Fund									
9. Gulf Coast Restoration Fund         10. Coronavirus Local Fiscal Recovery Fund         11. Coronavirus State Fiscal Recovery Fund			-			· · · · ·			
9. Gulf Coast Restoration Fund         10. Coronavirus Local Fiscal Recovery Fund         11. Coronavirus State Fiscal Recovery Fund         12. Coronavirus State Fiscal Recovery Lost Revenue Fund			-						
9. Gulf Coast Restoration Fund         10. Coronavirus Local Fiscal Recovery Fund         11. Coronavirus State Fiscal Recovery Fund         12. Coronavirus State Fiscal Recovery Lost Revenue Fund         13. MS Assoc of Ind Colleges and Univ (MAICU) Fund									
9. Gulf Coast Restoration Fund         10. Coronavirus Local Fiscal Recovery Fund         11. Coronavirus State Fiscal Recovery Fund         12. Coronavirus State Fiscal Recovery Lost Revenue Fund									
9. Gulf Coast Restoration Fund       10. Coronavirus Local Fiscal Recovery Fund         11. Coronavirus State Fiscal Recovery Fund       12. Coronavirus State Fiscal Recovery Lost Revenue Fund         13. MS Assoc of Ind Colleges and Univ (MAICU) Fund       14. Federal         Other Special (Specify)									
9. Gulf Coast Restoration Fund       10. Coronavirus Local Fiscal Recovery Fund         11. Coronavirus State Fiscal Recovery Fund       12. Coronavirus State Fiscal Recovery Lost Revenue Fund         13. MS Assoc of Ind Colleges and Univ (MAICU) Fund       14. Federal         0ther Special (Specify)       15.									
9. Gulf Coast Restoration Fund       10.         10. Coronavirus Local Fiscal Recovery Fund       11.         11. Coronavirus State Fiscal Recovery Fund       12.         12. Coronavirus State Fiscal Recovery Lost Revenue Fund       13.         13. MS Assoc of Ind Colleges and Univ (MAICU) Fund       14.         14. Federal       Other Special (Specify)         15.       16.			-						

#### Univ of Southern Mississippi - Mississippi Polymer Institute (271-00)

Name of Agency

S. STATE SUPPORT SPECIAL FUNDS		(1) Actual Revenues	(2) Estimated Revenues	(3) Requested Revenues
Source (Fund Number)	Detailed Description of Source	FY 2022	FY 2023	FY 2024
Budget Contingency Fund	BCF - Budget Contingency Fund			
Education Enhancement Fund	EEF - Education Enhancement Fund			
Health Care Expendable Fund	HCEF - Health Care Expendable Fund			
Tobacco Control Fund	TCF - Tobacco Control Fund			
Capital Expense Fund	CEF - Capital Expense Fund			
Working Cash Stabilization Reserve Fund	WCSRF - Working Cash Stabilization Reserve Fund			
BP Settlement Fund	BPSF - BP Settlement Fund			
Gulf Coast Restoration Fund	GCRF - Gulf Coast Restoration Fund			
Coronavirus Local Fiscal Recovery Fund	CLFRF - Coronavirus Local Fiscal Recovery Fund			
Coronavirus State Fiscal Recovery Fund	CSFRF - Coronavirus State Fiscal Recovery Fund			
Coronavirus State Fiscal Recovery Lost Revenue Fund	CLFRLRF - Coronavirus State Fiscal Recovery Lost Revenue Fund			
MS Assoc of Ind Colleges and Univ (MAICU) Fund	MAICUF - MS Assoc of Independent Colleges and Universities Fund			
	State Support Special Fund TOTAL			
STATE SUPPORT SPECIAL FUND LAP	SE			

A. FEDERAL FUNDS *		Percentage Match Requirement	(1) Actual Revenues	(2) Estimated Revenues	(3) Requested Revenues
Source (Fund Number)	Detailed Description of Source	FY 2023 FY 2024	FY 2022	FY 2023	FY 2024
	Cash Balance-Unencumbered				
	Federal Fund TOTAL				

B. OTHER SPECIAL FUNDS (NON-FED'L) Source (Fund Number)	Detailed Description of Source	(1) Actual Revenues FY 2022	(2) Estimated Revenues FY 2023	(3) Requested Revenues FY 2024
	Cash Balance-Unencumbered			
	Other Special Fund TOTAL			

C. TREASURY FUND/BANK			(1)	(2)	(3)
ACCOUNTS *	Fund/Account		Reconciled Balance	Balance	Balance
Name of Fund/Account	Number	Name of Bank (If Applicable)	as of 6/30/22	as of 6/30/23	as of 6/30/24

\* Any non-federal funds that have restricted uses must be identified and narrative of restrictions attached.

#### NARRATIVE OF SPECIAL FUNDS DETAIL AND TREASURY FUND/BANK ACCOUNTS

Univ of Southern Mississippi - Mississippi Polymer Institute (271-00)

Name of Agency

#### STATE SUPPORT SPECIAL FUNDS

NA

#### FEDERAL FUNDS

NA

OTHER SPECIAL FUNDS

NA

# **TREASURY FUND / BANK**

NA

# Univ of Southern Mississippi - Mississippi Polymer Institute (271-00)

Name of Agency

Program

			FY 2022 Actual		
	(1)	(2)	(3)	(4)	(5)
	General	State Support Special	Federal	Other Special	Total
Salaries,Wages & Fringe	511,135				511,135
Travel	16,522				16,522
Contractual Services	189,765				189,765
Commodities	136,645				136,645
Other Than Equipment					
Equipment					
Vehicles					
Wireless Communication Devices					
Subsidies, Loans & Grants	(186,504)				(186,504)
Total	667,563				667,563
No. of Positions (FTE)	6.00				6.00

		FY 2023 Estimated					
	(6)	(7)	(8)	(9)	(10)		
	General	State Support Special	Federal	Other Special	Total		
Salaries,Wages & Fringe	764,446				764,446		
Travel	10,000				10,000		
Contractual Services	79,122				79,122		
Commodities	11,593				11,593		
Other Than Equipment							
Equipment							
Vehicles							
Wireless Communication Devices							
Subsidies, Loans & Grants							
Total	865,161				865,161		
No. of Positions (FTE)	6.00				6.00		

	FY 2024 Increase/Decrease for Continuation						
	(11)	(12)	(13)	(14)	(15)		
	General	State Support Special	Federal	Other Special	Total		
Salaries,Wages & Fringe	41,855				41,855		
Travel							
Contractual Services	4,057				4,057		
Commodities	4,000				4,000		
Other Than Equipment							
Equipment							
Vehicles							
Wireless Communication Devices							
Subsidies, Loans & Grants							
Total	49,912				49,912		
No. of Positions (FTE)							

Note: FY2024 Total Request = FY2023 Estimated + FY2024 Incr(Decr) for Continuation + FY2024 Expansion/Reduction of Existing Activities + FY2024 New Activities.

# Univ of Southern Mississippi - Mississippi Polymer Institute (271-00)

#### Name of Agency

# SUMMARY OF ALL PROGRAMS Program

	FY 2024 Expansion/Reduction of Existing Activities						
	(16)	(17)	(18)	(19)	(20)		
	General	State Support Special	Federal	Other Special	Total		
Salaries,Wages & Fringe							
Travel							
Contractual Services							
Commodities							
Other Than Equipment							
Equipment							
Vehicles							
Wireless Communication Devices							
Subsidies, Loans & Grants							
Total							
No. of Positions (FTE)							

	FY 2024 New Activities (*)						
	(21)	(22)	(23)	(24)	(25)		
	General	State Support Special	Federal	Other Special	Total		
Salaries,Wages & Fringe							
Travel							
Contractual Services							
Commodities							
Other Than Equipment							
Equipment							
Vehicles							
Wireless Communication Devices							
Subsidies, Loans & Grants							
Total							
No. of Positions (FTE)							

	FY 2024 Total Request					
	(26)	(27)	(28)	(29)	(30)	
	General	State Support Special	Federal	Other Special	Total	
Salaries,Wages & Fringe	806,301				806,301	
Travel	10,000				10,000	
Contractual Services	83,179				83,179	
Commodities	15,593				15,593	
Other Than Equipment						
Equipment						
Vehicles						
Wireless Communication Devices						
Subsidies, Loans & Grants						
Total	915,073				915,073	
No. of Positions (FTE)	6.00				6.00	

#### SUMMARY OF PROGRAMS FORM MBR-1-03sum

Univ of Southern Mississippi - Mississippi Polymer Institute (271-00)

Name of Agency

#### FUNDING REQUESTED FISCAL YEAR 2024

	PROGRAM	GENERAL	ST. SUPP. SPECIAL	FEDERAL	OTHER SPECIAL	TOTAL
1	. Research	915,073				915,073
	Summary of All Programs	915,073				915,073

#### CONTINUATION AND EXPANDED REQUEST

Program 1 of 1

### Univ of Southern Mississippi - Mississippi Polymer Institute (271-00)

#### Name of Agency

Research

Program

	FY 2022 Actual						
-	(1)	(2)	(3)	(4)	(5)		
	General	State Support Special	Federal	Other Special	Total		
Salaries,Wages & Fringe	511,135				511,135		
Travel	16,522				16,522		
Contractual Services	189,765				189,765		
Commodities	136,645				136,645		
Other Than Equipment							
Equipment							
Vehicles							
Wireless Communication Devices							
Subsidies, Loans & Grants	(186,504)				(186,504)		
Total	667,563				667,563		
No. of Positions (FTE)	6.00				6.00		

		FY 2023 Estimated					
	(6)	(7)	(8)	(9)	(10)		
	General	State Support Special	Federal	Other Special	Total		
Salaries,Wages & Fringe	764,446				764,446		
Travel	10,000				10,000		
Contractual Services	79,122				79,122		
Commodities	11,593				11,593		
Other Than Equipment							
Equipment							
Vehicles							
Wireless Communication Devices							
Subsidies, Loans & Grants							
Total	865,161				865,161		
No. of Positions (FTE)	6.00				6.00		

	FY 2024 Increase/Decrease for Continuation						
	(11)	(12)	(13)	(14)	(15)		
	General	State Support Special	Federal	Other Special	Total		
Salaries,Wages & Fringe	41,855				41,855		
Travel							
Contractual Services	4,057				4,057		
Commodities	4,000				4,000		
Other Than Equipment							
Equipment							
Vehicles							
Wireless Communication Devices							
Subsidies, Loans & Grants							
Total	49,912				49,912		
No. of Positions (FTE)							

Note: FY2024 Total Request = FY2023 Estimated + FY2024 Incr(Decr) for Continuation + FY2024 Expansion/Reduction of Existing Activities + FY2024 New Activities.

#### CONTINUATION AND EXPANDED REQUEST

Program 1 of 1

# Univ of Southern Mississippi - Mississippi Polymer Institute (271-00)

Name of Agency

Research

Program

	FY 2024 Expansion/Reduction of Existing Activities							
	(16)	(17)	(18)	(19)	(20)			
	General	State Support Special	Federal	Other Special	Total			
Salaries,Wages & Fringe								
Travel								
Contractual Services								
Commodities								
Other Than Equipment								
Equipment								
Vehicles								
Wireless Communication Devices								
Subsidies, Loans & Grants								
Total								
No. of Positions (FTE)								

	FY 2024 New Activities (*)					
	(21)	(21) (22)	(23)	(24)	(25)	
	General	State Support Special	Federal	Other Special	Total	
Salaries,Wages & Fringe						
Travel						
Contractual Services						
Commodities						
Other Than Equipment						
Equipment						
Vehicles						
Wireless Communication Devices						
Subsidies, Loans & Grants						
Total						
No. of Positions (FTE)						

	FY 2024 Total Request						
	(26)	(27)	(28)	(29)	(30)		
	General	State Support Special	Federal	Other Special	Total		
Salaries,Wages & Fringe	806,301				806,301		
Travel	10,000				10,000		
Contractual Services	83,179				83,179		
Commodities	15,593				15,593		
Other Than Equipment							
Equipment							
Vehicles							
Wireless Communication Devices							
Subsidies, Loans & Grants							
Total	915,073				915,073		
No. of Positions (FTE)	6.00				6.00		

Note: FY2024 Total Request = FY2023 Estimated + FY2024 Incr(Decr) for Continuation + FY2024 Expansion/Reduction of Existing Activities + FY2024 New Activities.

# Univ of Southern Mississippi - Mississippi Polymer Institute

								Program Name
	А	В	С	D	Е	F	G	<u>.                                    </u>
	FY 2023	Escalations By	Non-Recurring	SREB Salary	Operational	Total Funding	FY 2024 Total	
EXPENDITURES	Appropriated	DFA	Items	Level Progress	Inflation Costs	Change	Request 806,301	
SALARIES GENERAL	764,446 764,446			41,855 41,855		41,855 41,855	806,301	
ST. SUP. SPECIAL	/04,440			41,855		41,855	800,301	
FEDERAL								
OTHER								
TRAVEL	10,000						10,000	
GENERAL	10,000						10,000	
ST. SUP.SPECIAL	10,000						10,000	
FEDERAL								
OTHER								
CONTRACTUAL	79,122				4,057	4,057	83,179	
GENERAL								
	79,122				4,057	4,057	83,179	
ST. SUP. SPECIAL FEDERAL								
OTHER	11 500				1.000	1.000	15 500	
COMMODITIES	11,593				4,000	4,000	15,593	
GENERAL	11,593				4,000	4,000	15,593	
ST. SUP. SPECIAL								
FEDERAL								-
OTHER								
CAPTITAL-OTE								
GENERAL								
ST. SUP. SPECIAL								
FEDERAL								
OTHER								
EQUIPMENT								
GENERAL								
ST. SUP. SPECIAL								
FEDERAL								
OTHER								
VEHICLES								
GENERAL								
ST. SUP. SPECIAL								
FEDERAL								
OTHER								
WIRELESS DEV								
GENERAL								
ST. SUP. SPECIAL								
FEDERAL								
OTHER								
SUBSIDIES								
GENERAL								
ST. SUP. SPECIAL								
FEDERAL								
OTHER								
TOTAL	865,161			41,855	8,057	49,912	915,073	1
	,.01			,	-,		,,,,,,,	
FUNDING								
GENERAL FUNDS	865,161			41,855	8,057	49,912	915,073	
ST. SUP .SPCL FUNDS								
FEDERAL FUNDS								
OTHER SP. FUNDS								
FOTAL	865,161			41,855	8,057	49,912	915,073	
	,101			.1,000	0,007	.,,,12	, 10,075	1
POSITIONS								
GENERAL FTE	6.00						6.00	
ST. SUP. SPCL. FTE								
FEDERAL FTE			1	1			1	1
OTHER SP. FTE	<i>2</i> 00						2 00	
	6.00						6.00	

#### **PROGRAM NARRATIVE**

Program Data Collected in Accordance with the Mississippi Performance Budget and Strategic Planning Act of 1994 (To Accompany Form MBR-1-03)

Univ of Southern Mississippi - Mississippi Polymer Institute	1 - Research
--	--------------

Name of Agency

Program Name

I. Program Description:

This program includes all expenditures for activities specifically organized to produce research outcomes, whether funded internally or from outside sources, whether performed by individuals or research centers, and budgeted separately.

II. Program Objective:

To provide basic research in those disciplines in which the University offers a major so that our faculty can stay up to date and vibrant in their classrooms. In addition, every attempt is made to advance the frontiers of learning.

- III. Current program activities as supported by the funding in Columns 6-15 (FY 2023 & FY 2024Increase/Decrease for continuations) of MBR-1-03 and designated Budget Unit Decisions columns of MBR-1-03-A:
- (D) SREB Salary Level Progress: SREB Salary Level Progress
- (E) Operational Inflation Costs: Operational Inflation Costs

# **Elements of Quality Program Design**

For the Evaluation of Requests to Fund New Programs or New Activity in an Existing Program (To Accompany Form MBR-1-03A)

#### **PROGRAM PERFORMANCE MEASURES**

Program Data Collected in Accordance with the Mississippi Performance Budget and Strategic Planning Act of 1994

\* 0.00 in the "APPRO" column may indicate the measure is not in the agency appropriations bill.

Univ of Southern Mississippi - Mississippi Polymer Institute (271-00)	1 - Research
Name of Agency	PROGRAM NAME

PROGRAM OUTPUTS: (This is the measure of the process necessary to carry on the goals and objectives of this program. This is the volume produced, i.e., how many people served, how many documents generated.)

	FY 2022 APPRO	FY 2022 ACTUAL	FY 2023 ESTIMATED	FY 2024 PROJECTED
1 Number of Client Interactions & Workforce Trainees	400.00	499.00	400.00	400.00
2 Customer reported dollars of impact due to MPI projects	11,000,000.00	31,000,000.00	11,000,000.00	11,000,000.00
3 MPI Annual Contract Revenue (\$)	700,000.00	530,000.00	700,000.00	700,000.00
4 Other MPI-connected monetary gains (i.e. sum of donations, grants, etc) (\$)	500,000.00	1,400,000.00	500,000.00	500,000.00

PROGRAM EFFICIENCIES: (This is the measure of the cost, unit cost or productivity associated with a given outcome or output. This measure indicates linkage between services and funding, i.e., cost per investigation, cost per student or number of days to complete investigation.)

	FY 2022	FY 2022	FY 2023	FY 2024
	APPRO	ACTUAL	ESTIMATED	PROJECTED
1 Percent Return on Investment	500.00	2,369.00	500.00	500.00

PROGRAM OUTCOMES: (This is the measure of the quality or effectiveness of the services provided by this program. This measure provides an assessment of the actual impact or public benefit of your agency's actions. This is the results produced, i.e., increased customer satisfaction by x% within a 12-month period, reduce the number of traffic fatalities due to drunk drivers within a 12-month period.

	FY 2022	FY 2022	FY 2023	FY 2024
	APPRO	ACTUAL	ESTIMATED	PROJECTED
1 Percentage increase in positive client feedback	80.00	97.00	80.00	80.00

## Form MBR1-03PC PROGRAM 3% GENERAL FUND REDUCTION AND NARRATIVE EXPLANATION

Univ of Southern Mississippi - Mississippi Polymer Institute (271-00)

		Fiscal Year 2023 Funding			FY 2023 GF PERCENT	
		Total Funds Reduced Amount Reduced Fundi Amount		Reduced Funding	REDUCED	
Program Na	me: (1) Research					
	General	865,161	(25,955)	839,206	(3.00%)	
	State Support Special					
	Federal					
	Other Special					
	TOTAL	865,161	(25,955)	839,206		

Narrative Explanation:

In order to take a 3% reduction, we would have to eliminate spending in salaries which will negatively impact the services we provide.

Program Name: (99) Summary of All Programs						
	General	865,161	(25,955)	839,206	(3.00%)	
	State Support Special					
	Federal					
	Other Special					
	TOTAL	865,161	(25,955)	839,206		

#### Univ of Southern Mississippi - Mississippi Polymer Institute (271-00)

Name of Agency

A. Explain Rate and manner in which board members are reimbursed:

Board members are reimbursed through the Institution of Higher Learning System Administration budget with a per diem of \$40 plus expenses.

B. Estimated number of meetings FY 2023:

12 (Twelve)

C.	<b>Board Members</b>	City, Town, Residence	Appointed By	Date Appointed	Length of Term
1.	Dr. Alfred E. McNair, Jr.	Ocean Springs, MS	Bryant	05/08/2015	9 years
2.	Dr. J. Walt Starr	Columbus, MS	Bryant	05/08/2015	9 years
3.	Mr. Chip Morgan	Leland, MS	Bryant	05/08/2015	9 years
4.	Mr. Tom Duff	Hattiesburg, MS	Bryant	05/08/2015	9 years
5.	Dr. Steven Cunningham	Hattiesburg, MS	Bryant	05/08/2018	9 years
6.	Mr. Bruce Martin	Meridian, MS	Bryant	05/08/2018	9 years
7.	Mr. Powell "Gee" Ogletree, Jr.	Ridgeland, MS	Bryant	05/08/2018	9 years
8.	Mrs. Jeanne Luckey	Ocean Springs, MS	Bryant	05/08/2018	9 years
9.	Dr. Ormella Cummings	Tupelo, MS	Reeves	05/18/2021	9 years
10.	Mr. Gregg Rader	Columbus, MS	Reeves	05/18/2021	9 years
11.	Mr. Hal Parker	Bolton, MS	Reeves	05/18/2021	9 years
12.	Ms. Teresa Hubbard	Oxford, MS	Reeves	05/18/2021	9 years

Identify Statutory Authority (Code Section or Executive Order Number)\* Constitutional Amendment 213A of the Constitution of the State of Mississippi.

\*If Executive Order, please attach copy.

## SCHEDULE B CONTRACTUAL SERVICES

Univ of Southern Mississippi - Mississippi Polymer Institute (271-00)

MINOR OBJECT OF EXPENDITURE	(1) Actual Expenses FY Ending June 30, 2022	(2) Estimated Expenses FY Ending June 30, 2023	(3) Requested for FY Ending June 30, 2024
B. Transportation & Utilities (61100xxx-61200xxx)			
605200 IB Cont Svcs Comcat	192	192	192
605220 Telephone Local Service	972	972	972
605230 Telephone Long Distance	173	173	173
605260 Transportation Of Things	941	941	941
Total	2,278	2,278	2,278
C. Public Information (61300xxx-6131xxxx)			
605410 Advertising	537	537	537
Total	537	537	537
D. Rents (61400xxx-61490xxx)	•		
605400 Int Billing Cont Services	175	175	175
605401 IB Cont Svc Facility Rental	138,000	27,357	27,357
605590 Other Rental	350	350	350
Total	138,525	27,882	27,882
E. Repairs & Service (61500xxx)		•	
605640 Repair And Svc Vehicles	75	75	75
605660 Maintenance Contracts - Equip	19,133	19,133	19,133
605690 Repair And Svcg Other Equipmen	(4,344)	(4,344)	(4,344)
605695 Physical Plant Contractual Ser	582	582	582
Total	15,446	15,446	15,446
F. Fees, Professional & Other Services (6161xxxx-61699xxx)		•	
605700 Fees	13,282	13,282	13,282
Total	13,282	13,282	13,282
G. Other Contractual Services (61700xxx-61790xxx, 61900xxx)		-	
605160 Professional Development Fees	138	138	138
605820 Dues	1,164	1,164	1,164
605830 Laundry, Dry Clean And Towel S	524	524	524
605840 Subscriptions	4,177	4,177	4,177
605843 PS eRefDB Library use only	3,000	3,000	3,000
605860 Employee Recruitment Costs	255	255	255
605890 Other Contractural Services	917	917	4,974
605997 Bank Fraud	2	2	2
Total	10,177	10,177	14,234

#### SCHEDULE B CONTRACTUAL SERVICES

Univ of Southern Mississippi - Mississippi Polymer Institute (271-00)

MINOR OBJECT OF EXPENDITURE	(1) Actual Expenses FY Ending June 30, 2022	(2) Estimated Expenses FY Ending June 30, 2023	(3) Requested for FY Ending June 30, 2024
I. Other (61910xxx-61990xxx)			
605810 Insurance And Fidelity Bonds	927	927	927
605880 Computer Software Maintenance	8,593	8,593	8,593
Total	9,520	9,520	9,520
Grand Total			
(Enter on Line 1-B of Form MBR-1)	189,765	79,122	83,179
Funding Summary:			
General Funds	189,765	79,122	83,179
State Support Special Funds			
Federal Funds			
Other Special Funds			

#### SCHEDULE C COMMODITIES

#### Univ of Southern Mississippi - Mississippi Polymer Institute (271-00)

	(1)	(2)	(3)
	Actual Expenses	Estimated Expenses	Requested for
MINOR OBJECT OF EXPENDITURE	FY Ending	FY Ending	FY Ending
	June 30, 2022	June 30, 2023	June 30, 2024

606110 Printing, Binding and Padding	121	121	12
Total	121	121	12
C. Equipment Repair Parts, Supplies & Acces. (6205xxxx, 62072x)	xx, 62110xxx, 62115xxx, 62120xx	x, 62130xxx)	
606210 Fuels	962	962	96
606240 Repair And Replacement Parts	9,865	5,000	5,00
Total	10,827	5,962	5,96
D. Professional & Sci. Supplies and Materials (62025xxx, 62030xx	x, 62070xxx, 62095xxx, 62105xxx	x, 6212xxxx)	
606310 Laboatory And Testing Supplies	27,611	3,210	3,21
606390 Other Prof & Scientific Supplies	21,974	1,000	1,00
Total	49,585	4,210	4,21
606410 Small Tools         606415 Data Processing Equip <\$5000         606417 Scientific Equip <\$5000         606440 Food For Persons         606490 Other Supplies And Materials	1,315 1,329 68,656 1,529 521	50 50 1,000 50 50	5 5 1,00 5 5
606600 Int Billing Commodities	1,800	50	5
Total	76,112	1,300	5,30
Grand Total (Enter on Line 1-C of Form MBR-1)	136,645	11,593	15,59
Funding Summary:			
General Funds	136,645	11,593	15,59
State Support Special Funds			
Federal Funds			
Other Special Funds			

#### SCHEDULE D-1 CAPITAL OUTLAY OTHER THAN EQUIPMENT

## Univ of Southern Mississippi - Mississippi Polymer Institute (271-00)

MINOR OBJECT OF EXPENDITURE	(1) Actual Expenses FY Ending June 30, 2022	(2) Estimated Expenses FY Ending June 30, 2023	(3) Requested for FY Ending June 30, 2024
Grand Total			
(Enter on Line 1-D-1 of Form MBR-1)			
Funding Summary:			
General Funds			
State Support Special Funds			
Federal Funds			
Other Special Funds			
Total Funds			

## SCHEDULE D-2 CAPITAL OUTLAY EQUIPMENT

#### Univ of Southern Mississippi - Mississippi Polymer Institute (271-00)

	Act. FY	Ending June 30, 2022	Est. FY Ending June 30, 2023		Req. FY Ending June 30, 2024	
EQUIPMENT BY ITEM	No. of Units	Total Cost	No. of Units	Total Cost	No. of Units	Total Cost
Grand Total						
(Enter on Line 1-D-2 of Form MBR-1)						
Funding Summary:	<b></b>				<u> </u>	]
runding Summary:						
General Funds						
State Support Special Funds						
Federal Funds						
Other Special Funds						
Total Funds						

#### SCHEDULE D-3 PASSENGER/WORK VEHICLES

#### Univ of Southern Mississippi - Mississippi Polymer Institute (271-00)

	Vehicle	Act. FY	Ending June 30, 2022	Est. FY	Ending June 30, 2023	Req. FY	Ending June 30, 2024
MINOR OBJECT OF EXPENDITURE	Inventory June 30, 2022	No. of Units	Total Cost	No. of Units	Total Cost	No. of Units	Total Cost

GRAND TOTAL		
(Enter on Line 1-D-3 of Form MBR-1)		
Funding Summary:		
General Funds		
State Support Special Funds		
Federal Funds		
Other Special Funds		
Total Funds		

## SCHEDULE D-4 WIRELESS COMMUNICATION DEVICES

Univ of Southern Mississippi - Mississippi Polymer Institute (271-00)

	Device	Act. FY	Ending June 30, 2022	Est. FY	Ending June 30, 2023	Req. FY	Ending June 30, 2024
MINOR OBJECT OF EXPENDITURE	Inventory June 30, 2022	No. of Devices	Actual Cost	No. of Devices	Estimated Cost	No. of Devices	Requested Cost

Grand Total		
(Enter on Line 1-D-4 of Form MBR-1)		
Funding Summary:		
General Funds		
State Support Special Funds		
Federal Funds		
Other Special Funds		
Total Funds		

## SCHEDULE E SUBSIDIES, LOANS & GRANTS

Univ of Southern Mississippi - Mississippi Polymer Institute (271-00)

MINOR OBJECT OF EXPENDITURE	(1)	(2)	(3)
	Actual Expenses	Estimated Expenses	Requested for
MINOR OBJECT OF EAFENDITURE	FY Ending	FY Ending	FY Ending
	June 30, 2022	June 30, 2023	June 30, 2024

E. Other, Transfers (67000xxx-67199xxx, 67998xxx, 68500xxx-68	3860xxx, 70045xxx-70080xxx, 80000xxx-80	500xxx)
Internal Transfers Internal Transfers	(186,504)	
Total	(186,504)	
Grand Total		
(Enter on Line 1-E of Form MBR-1)	(186,504)	
Funding Summary:		
General Funds	(186,504)	
State Support Special Funds		
Federal Funds		
Other Special Funds		
Total Funds	(186,504)	

# NARRATIVE 2024 BUDGET REQUEST

Univ of Southern Mississippi - Mississippi Polymer Institute (271-00)

Name of Agency

PI is a non-profit industrial outreach arm of USM whose mission is to foster technically-oriented business growth that enhances the commercial prosperity of Mississippians. It is our goal to support high-quality job creation and growth by providing diverse technical services and educational outreach to companies, entrepreneurs, start-ups, state/local economic development agencies, schools and communities. We deliver customer value with precision analytical and investigative testing, product development, scale-up, manufacturing troubleshooting, specialized advanced-material workforce training, and educational outreach. This value is possible because of our highly-skilled people, laboratories and equipment at the Mississippi Polymer Institute and the School of Polymer Science and Engineering

We strive to put customer's needs first and provide a respectful and fair environment that assists the entire advanced-material ecosystem. We work to continually improve our capabilities and efficiency without compromising quality. "When our customers are successful, we are successful."

FY2022 Summary of General Fund Appropriations Received \$667,563
FY2023 Estimated Appropriations: \$865,161
FY2024 Decision Unit Request:

Additional \$41,855 requested for SREB Salary Level Progress
Additional \$8,057 requested for operational inflation costs
FY2024 Total Request = \$915,073

# OUT-OF-STATE TRAVEL FISCAL YEAR 2024

#### Univ of Southern Mississippi - Mississippi Polymer Institute (271-00)

#### Name of Agency

Note: All expenditures recorded on this form must be totaled and said total must agree with the out-of-state travel amount indicated for FY 2022 on Form Mbr-1, line 1.A.2.b.

Employee's Name	Destination	Purpose	Travel Cost	Funding Source
BURGER, JEFF	SAVANNAH, GA	Conf/Semnr/Wkshp	1,110	GF/Self
BURGER, JEFF	SAVANNAH, GA	Conf/Semnr/Wkshp	(1,110)	GF/Self
BURGER, JEFF	SAVANNAH, GA	Conf/Semnr/Wkshp	759	GF/Self
BURGER, JEFF	SAVANNAH, GA	Conf/Semnr/Wkshp	79	GF/Self
BURGER, JEFF	SAVANNAH, GA	Conf/Semnr/Wkshp	272	GF/Self
BURGER, JEFF	SAVANNAH, GA	Conf/Semnr/Wkshp	142	GF/Self
BURGER, JEFF	SAVANNAH, GA	Conf/Semnr/Wkshp	128	GF/Self
Hux,Ouida	SCANTILLY, VA	Business Meeting	454	GF/Self
Hux,Ouida	POINT CLEAR, ALABAMA	Conf/Semnr/Wkshp	450	GF/Self
Hux,Ouida	ATLANTA, GA	Conf/Semnr/Wkshp	285	GF/Self
Miscellaneous, Adjustments	n/a	n/a	136	GF/Self
SHIRLEY, CAITLYNE	POINT CLEAR AL	Conf/Semnr/Wkshp	139	GF/Self
SHIRLEY, CAITLYNE	POINT CLEAR AL	Conf/Semnr/Wkshp	15	GF/Self
SHIRLEY, CAITLYNE	POINT CLEAR AL	Conf/Semnr/Wkshp	658	GF/Self
THOMPSON, ROBERT B	FY22/PTE/CHANTILLY VA	Conf/Semnr/Wkshp	35	GF/Self
THOMPSON, ROBERT B	FY22/PTE/CHANTILLY VA	Conf/Semnr/Wkshp	299	GF/Self
THOMPSON, ROBERT B	SEATTLE WA	Conf/Semnr/Wkshp	923	GF/Self
THOMPSON, ROBERT B	SEATTLE WA	Business Meeting	104	GF/Self
THOMPSON, ROBERT B	SEATTLE WA	Business Meeting	281	GF/Self
THOMPSON, ROBERT B	SEATTLE WA	Conf/Semnr/Wkshp	451	GF/Self
TISACK, MONICA	PTE/PHOENIX AZ	Conf/Semnr/Wkshp	466	GF/Self
TISACK, MONICA	PTE/PHOENIX AZ	Conf/Semnr/Wkshp	800	GF/Self
TISACK, MONICA	POINT CLEAR AL	Conf/Semnr/Wkshp	28	GF/Self
TISACK, MONICA	POINT CLEAR AL	Conf/Semnr/Wkshp	59	GF/Self
TISACK, MONICA	SAN DIEGO CA	Business Meeting	1,618	GF/Self
TISACK, MONICA	SAN DIEGO CA	Business Meeting	14	GF/Self
TISACK, MONICA	SAN DIEGO CA	Business Meeting	786	GF/Self
TISACK, MONICA	SAN DIEGO CA	Business Meeting	99	GF/Self
TISACK,MONICA	SAN DIEGO CA	Business Meeting	35	GF/Self

Total Out of State Cost

\$ 9,515

# FEES, PROFESSIONAL AND OTHER SERVICES

# Univ of Southern Mississippi - Mississippi Polymer Institute (271-00)

TYPE OF FEE AND NAME OF VENDOR	Retired w/ PERS	(1) Actual Expenses FY Ending June 30, 2022	(2) Estimated Expenses FY Ending June 30, 2023	(3) Requested Expenses FY Ending June 30, 2024	Fund Source
605700 Fees					
American Prelinical Services/605770 Lab Fees					
Comp. Rate: 12718 per year	Ν	12,720	12,720	12,720	GF
Internal Transfers/Internal transfers					
Comp. Rate: \$3214 per year	Ν	3,214	3,214	3,214	GF
Regions Bankd/Instructional services					
Comp. Rate: 300 per year	Ν	300	300	300	GF
XXX New/605790 Tech Services					
Comp. Rate: -2952 per year	Ν	(2,952)	(2,952)	(2,952)	GG
Total 605700 Fees		13,282	13,282	13,282	
GRAND TOTAL		13,282	13,282	13,282	

#### VEHICLE PURCHASE DETAILS

Univ of Southern Mississippi - Mississippi Polymer Institute (271-00)

Name of Agency

Year Model

Person(s) Assigned To

Vehicle Purpose/Use

ReplacementFY2024Or New?Req. Cost

TOTAL VEHICLE REQUEST

#### VEHICLE INVENTORY AS OF JUNE 30, 2022

Univ of Southern Mississippi - Mississippi Polymer Institute (271-00)

Vehicle		Model	Model	Demons (a) A set and Ta	Purposo/Uso	Tag Number	Mileage on	Average Miles per Year	Replacement Proposed	
Туре	Vehicle Description	Year	Widder	Person(s) Assigned To	Purpose/Use	Tag Number	6-30-2022		FY2023	FY2024

# VEHICLE POOL MEMBER LIST 2024 BUDGET REQUEST

Univ of Southern Mississippi - Mississippi Polymer Institute (271-00)

Name of Agency

NA

#### PRIORITY OF DECISION UNITS FISCAL YEAR 2024

Univ of Southern	Mississippi -	Mississippi Polymer	Institute (271-00)

#### Name of Agency

	Program	Decision Unit	Object	Amount
Priority # 2	1			
·	Program # 1: F	Research		
		SREB Salary Level Progress		
			Salaries	41,855

# Priority # 2

Program # 1: Research

**Operational Inflation Costs** 

Contractual	4,057
Commodities	4,000
Totals	8,057
General Funds	8,057

**Totals** General Funds 41,855

41,855

#### CAPITAL LEASES

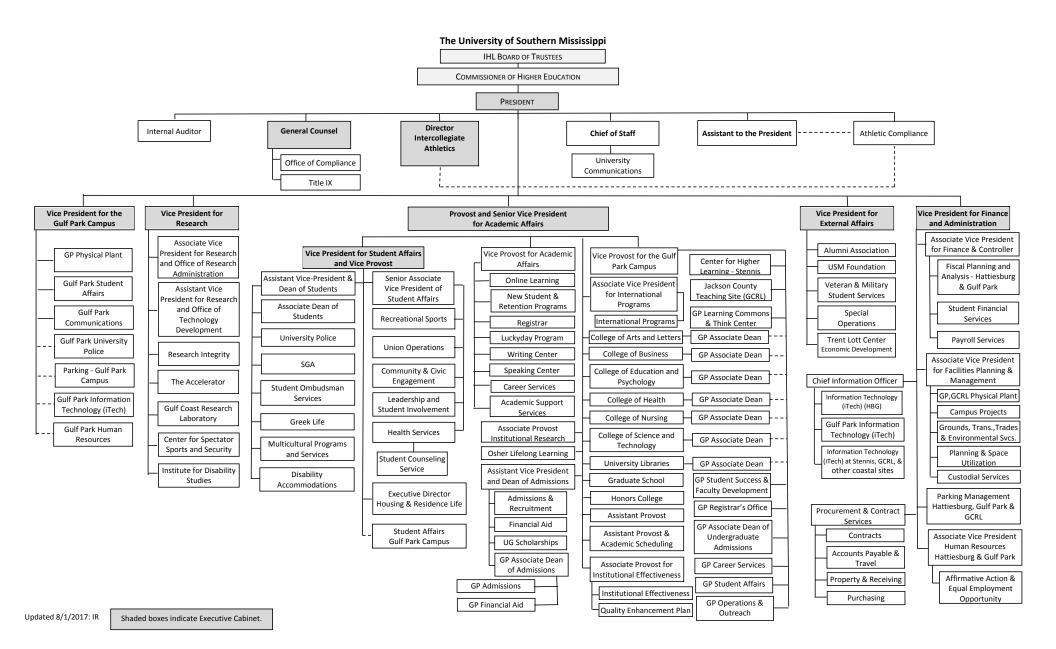
Univ of Southern Mississippi - Mississippi Polymer Institute (271-00)

					Amount of Each P		nt of Each Pay	yment		Т	otal of Payme	nts To Be Mad	e	
	Original	Original No. of	No. of Months	Last		A	ctual FY 202	2	Est	timated FY 20	23	Re	quested FY 20	24
VENDOR/ ITEM LEASED	Date of Lease	Months of Lease	Remaining on 6-30-22	Payment Date	Interest Rate	Principal	Interest	Total	Principal	Interest	Total	Principal	Interest	Total

# Summary of 3% General Fund Program Reduction to FY 2023 Appropriated Funding by Major Object

Univ of Southern Mississippi - Mississippi Polymer Institute (271-00)

Major Object	FY2023 General Fund Reduction	EFFECT ON FY2023 STATE SUPPORT SPECIAL FUNDS	EFFECT ON FY2023 FEDERAL FUNDS	EFFECT ON FY2023 OTHER SPECIAL FUNDS	TOTAL 3% REDUCTIONS
SALARIES, WAGES, FRINGE	(25,955)				(25,955)
TRAVEL					
CONTRACTUAL					
COMMODITIES					
OTHER THAN EQUIPMENT					
EQUIPMENT					
VEHICLES					
WIRELESS COMM. DEVS.					
SUBSIDIES, LOANS, ETC					
TOTALS	(25,955)				(25,955)



#### BOARD OF TRUSTEES OF STATE INSTITUTIONS OF HIGHER LEARNING STATE OF MISSISSIPPI

# Schedule A Salaries and Wages

Agency: Unversity of Southern Mississippi - Mississippi Polymer Institute (271-00)

	Actual Expenses		Estimated	Expenses	Required for	
	FY Ending		FY E	nding	FY Ending	
	30-Ju	ın-22	30-J	un-23	30-Jun-24	
CURRENT POSITIONS:	FTE	Dollars	FTE	Dollars	FTE	Dollars
1100 - Exec, Admin & Managerial 1200 - Faculty	1.00	165,000	1.00	165,000	1.00	165,000
9 month	0.00	0	0.00	0	0.00	0
12 month	0.00	0	0.00	0	0.00	0
Other	0.00	<u>0</u>	0.00	<u>0</u> 0	0.00	<u>0</u> 0
Total Faculty	0.00	0	0	0	0	0
1300 - Professional Non-faculty	5.00	223,844	5.00	424,877	5.00	424,877
1400 - Clerical and Secretarial	0.00	0	0.00	0	0.00	0
1500 - Technical & Paraprofessional	0.00	0	0.00	0	0.00	0
1600 - Skilled Crafts	0.00	0	0.00	0	0.00	0
1700 - Services/Maintenance	0.00	0	0.00	0	0.00	0
1800 - Students	0.00	<u>0</u>	0.00	<u>0</u>	0.00	<u>0</u>
TOTAL	6.00	388,844.00	6.00	589,877.00	6.00	589,877.00

#### NEW POSITIONS REQUIRED FOR FY 2024:

1100 - Exec, Admin & Managerial
1200 - Faculty
9 month
12 month
Other
1300 - Professional Non-faculty
1400 - Clerical and Secretarial
1500 - Technical & Paraprofessional
1600 - Skilled Crafts

- 1700 Services/Maintenance
- 1800 Students
- TOTAL

## PROMOTIONS, REALIGNMENTS,




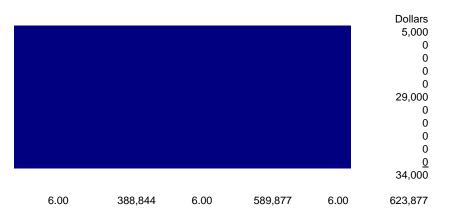


- 1700 Services/Maintenance
- 1800 Students
- TOTAL

**GRAND TOTAL Salaries and Wages** 







#### BOARD OF TRUSTEES OF STATE INSTITUTIONS OF HIGHER LEARNING STATE OF MISSISSIPPI

#### Schedule A-1 Fringe Benefits Agency: Unversity of Southern Mississippi - Mississippi Polymer Institute (271-00)

CURRENT POSITIONS:	Actual Expenses FY Ending 30-Jun-22	Estimated Expenses FY Ending 30-Jun-23	Continuation Required for FY Ending 30-Jun-24
<ul> <li>3910 - Employees' Retirement Matching</li> <li>3920 - FICA Matching</li> <li>3930 - Workers' Compensation</li> <li>3940 - Health Insurance Contribution</li> <li>3950 - Group Life Insurance</li> <li>3960 - Civil Service (Agriculture Units)</li> <li>3970 - Unemployment Tax</li> <li>3980 - Remission of Fees</li> <li>3998-Fringe Transfers</li> <li>TOTAL Fringe Benefits for Continuing Employees</li> </ul>	67,659 26,564 2,722 21,128 265 0 376 3,577 0 122,291	94,704 38,405 5,237 29,677 1,746 0 1,746 3,054 0 174,569	94,704 38,405 5,237 29,677 1,746 0 1,746 3,054 <u>0</u> 174,569
ESTIMATED FRINGE BENEFITS REQUIRED FOR NEW POSITIONS FOR FY 2024: 3910 - Employees' Retirement Matching 3920 - FICA Matching 3930 - Workers' Compensation 3940 - Health Insurance Contribution 3950 - Group Life Insurance 3960 - Civil Service (Agriculture Units) 3970 - Unemployment Tax 3980 - Remission of Fees TOTAL Fringe Benefits for New Positions			5,606 1,649 500 0 0 0 100 <u>0</u> 7,855
FRINGE BENEFITS FOR PROMOTIONS, REALIGNMENTS, RECLASSIFICATIONS FOR FY 2024:			
<ul> <li>3910 - Employees' Retirement Matching</li> <li>3920 - FICA Matching</li> <li>3930 - Workers' Compensation</li> <li>3940 - Health Insurance Contribution</li> <li>3950 - Group Life Insurance</li> <li>3960 - Civil Service (Agriculture Units)</li> <li>3970 - Unemployment Tax</li> <li>3980 - Remission of Fees</li> <li>TOTAL Fringe Benefits for Promotions, etc.</li> </ul>			0 0 0 0 0 0 0 0 0 0 0 0
GRAND TOTAL Fringe Benefits	122,291	174,569	182,424
SUBTOTAL SALARIES, WAGES & FRINGE BENEFITS LESS VACANCY RATE TOTAL SALARIES, WAGES & FRINGE BENEFITS	511,135 <u>NA</u> 511,135	764,446 0 764,446	806,301 0 806,301

#### Agency Revenue Source Report - FY20 Data

As Required by HB 831, 2015 Legislative Session And SB 2387, 2016 Legislative Session

Agency Name	University of Southern Mississippi, Mississippi Polymo	er Institute
Budget Year	2022	1
State Support Sources	Amount Received	
General Funds	667,563	
State Support Special Funds	Amount Received	
Education Enhancement Funds Health Care Expendable Funds Tobacco Control Funds Capital Expense Funds	0	
Budget Contingency Funds Working Cash Stabilization Reserve Funds	0	
Special Funds	Amount Received	•
Sample Special Fund #1 Sample Special Fund #2 Add Rows for Additional Special Funds		- - -
List all Federal Funds as its most specific level, such a	as an office or division, not the federal department.	
Federal Funds	Amount Received	Action or results promised in order to receive funds
Sample Federal Fund #1	Fund Summaries should be available October 1, 20	022
Sample Federal Fund #2		
Description of any Maintenance of Effort agreement	ts entered into with any	
federal agency or subdivision thereof		
Add Rows for Additional Special Funds		
Revenue from Tax, Fine or Fee Assessed		
Sample Tax, Fine, Fee #1	Amount Assessed	N/A
Copy Entire Section to Add New Item	Amount Collected	Fund Summaries should be available October 1, 2022
	Authority to Collect	Board Policy # 702.03 , Approval of Tuition, Fees, and other student charges
	Method of Determining Assessment	N/A
	Method of Collection	Board Policy # 702.03 , Approval of Tuition, Fees, and other student charges
	Amt. & Purpose for which Expended	
	Amount	Purpose
	Fund Summaries should be available October 1, 20	022

Amount Transferred to General Fund Authority for Transfer to General Fund Amount Transferred to Another Entity Authority for Transfer to Other Entity Name of Other Entity

Fiscal Year-Ending Balance