BUDGET REQUEST FOR FISCAL YEAR ENDING JUNE 30, 2025 REVISED: 9/19/2023 10:28:20 AM

	ast Beach Blvd - Long	Beach MS 39560		Dr. Joseph S. Paul, I	
GENCY ADDR			5 10 1	CHIEF EXECUTIVE	
	Actual Expenses June 30,2023	Estimated Expenses June 30,2024	Requested For June 30,2025	Requested Over/(Jnder) Estimated
A. PERSONAL SERVICES	5410 50,2025	5010 5012021		AMOUNT	PERCENT
1. Salaries, Wages & Fringe Benefits (Base)	14,421,697	18,934,318	18,934,318	Land Wright	
a. Additional Compensation	COLOR CANADADA	A ALL PROPERTY OF			
· · ·					
b. Proposed Vacancy Rate (Dollar Amount)			10		
c. Per Diem	14 401 (07	10.024.210	10 03 4 3 10		
Total Salaries, Wages & Fringe Benefits	14,421,697	18,934,318	18,934,318		
2. Travel a. Travel & Subsistence (In-State)	57,924	173,611	173,611		
		175,011	175,011		
b. Travel & Subsistence (Out-Of-State)	63,434				
c. Travel & Subsistence (Out-Of-Country)	101 250	173 (11	173 (11		
Total Travel	121,358	173,611	173,611		
B. CONTRACTUAL SERVICE S (Schedule B)	1,858,639	1,978,172	1,978,172		
a, Tuition, Rewards & Awards b. Communications, Transportation & Utilities	1,000,475	1,976,172	1,978,172		
c. Public Information	153,015	158,428	158,428		
d. Rents	628,676	637,362	637,362		
e. Repairs & Service	358,222	379,063	379,063		
f. Fees, Professional & Other Services	138,082	138,082	138,082		
g. Other Contractual Services	1,434,573	1,465,181	1,465,181		
h. Data Processing	27,221	29,150	29,150		
i. Other	6,436	7,333	7,333		
Total Contractual Services	5,605,339	5,829,511	5,829,511		
C. COMMODITIES (Schedule C)					
a. Maintenance & Construction Materials & Supplies	91,552	76,460	76,460		
b. Printing & Office Supplies & Materials	77,375	68,442	68,442		
c. Equipment, Repair Parts, Supplies & Accessories	171,999	160,306	160,306		
d. Professional & Scientific Supplies & Materials	9,545	9.545	9,545		
e. Other Supplies & Materials	388,224	379,114	379,114		
Total Commodities	738,695	693,867	693,867		
D. CAPITAL OUTLAY					
1. Total Other Than Equipment (Schedule D-1)	43,995	55,200	55,200		
2. Equipment (Schedule D-2)					
b. Road Machinery, Farm & Other Working Equipment	62,728	20,000	20,000		
c. Office Machines, Furniture, Fixtures & Equipment					
d. IS Equipment (Data Processing & Telecommunications)					
e. Equipment - Lease Purchase					
f. Other Equipment					
Total Equipment (Schedule D-2)	62,728	20,000	20,000		
3. Vehicles (Schedule D-3)					
4. Wireless Comm. Devices (Schedule D-4)					
E. SUBSIDIES, LOANS & GRANTS (Schedule E)	2,024,687	12,347,550	12,347,550		
OTAL EXPENDITURES	23,018,499	38,054,057	38,054,057		
	23,010,499	30,034,057	56,054,057		
L. BUDGET TO BE FUNDED AS FOLLOWS:					
Cash Balance-Unencumbered	C 1 CO 000	0.000 (10)	0.057 (40		
General Fund Appropriation (Enter General Fund Lapse Below)	6,168,980	9,956,642	9,956,642		
State Support Special Funds	1,245,000	1,270,000	1,270,000		
Federal Funds Other Special Funds (Specify)					
Tuition	14,564,260	15,637,415	15,637,415		
Other	1,040,259	50,000	50,000		
2022 IHL Capital Improvement Fund		11,140,000	11,140,000		
Less: Estimated Cash Available Next Fiscal Period					
TOTAL FUNDS (equals Total Expenditures above)	23,018,499	38,054,057	38,054,057		
GENERAL FUND LAPSE		We and a market		A CARLER TO PAR	
II: PERSONNEL DATA Number of Positions Authorized in Appropriation Bill a.) Perm Full	246	255	255		
b.) Perm Part					
c.) T-L Full					
d.) T-L Part					
Average Annual Vacancy Rate (Percentage) a.) Perm Full					
b.) Perm Part					
c.) T-L Full					
d.) THPart					

State of Mississippi

REQUEST BY FUNDING SOURCE

Actual Amount	% of Line Item	% of Total Budget	FY 2024 Estimated Amount	% of Line Item	% of Total Budget	FY 2025 Requested Amount	% of Line Item	% of Total Budge
3,865,029	26.80%	-	7,004,601	36.99%	_	7,004,601	36.99%	_
780.025	5.41%	-	893.458	4 72%	-	893.458	4 72%	-
100,025	5.1170	-	0,150	4.7270	-	0,0,100	4.7270	-
		-			-			-
		-						-
		-			-			-
		-			-			-
		-			-			1
		-			-			1
		-			-			1
					-			1
					-			1
		-						1
9,124,893	63.27%		11,001,083	58.10%		11,001,083	58.10%	
651,750	4.52%	1	35,176	0.19%		35,176	0.19%	
		1						
		1 [
14,421,697		62.65%	18,934,318		49.76%	18,934,318		49.7
32,524	26.80%		64,226	36.99%		64,226	36.99%	
		-			-			-
6,564	5.41%	-	8,192	4.72%	-	8,192	4.72%	-
		-						-
		-						-
					_			-
		-						-
								_
					_			_
								-
								-
								_
		-			_			
	63.27%		100,870	58.10%		100,870	58.10%	
76,786								-
76,786 5,484	4.52%		323	0.19%		323	0.19%	-
				0.19%		323		-
	3,865,029 780,025 9,124,893 651,750 14,421,697	3,865,029 26.80% 780,025 5.41% 780,025 5.41% 9,124,893 63.27% 651,750 4.52% 14,421,697 32,524 26.80%	3,865,029 26.80% 780,025 5.41% 780,025 5.41% 9,124,893 63.27% 651,750 4.52% 14,421,697 62.65% 32,524 26.80%	3,865,029 26.80% 7,004,601 780,025 5.41% 893,458 1 1 1 32,524 26.80% 64,226	3,865,029 26.80% 7,004,601 36.99% 780,025 5.41% 893,458 4.72% 780,025 5.41% 893,458 4.72% 1 1 1 1 1 <t< td=""><td>3,865,029 26.80% 7,004,601 36.99% 780,025 5.41% 893,458 4.72% 780,025 5.41% 893,458 4.72% 9,124,893 63.27% 11,001,083 58.10% 9,124,893 63.27% 11,001,083 58.10% 14,421,697 62.65% 18,934,318 49.76% 32,524 26.80% 64.226 36.99%</td><td>3,865,029 26.80% 7,004,601 36.99% 7,004,601 780,025 5.41% 893,458 4.72% 893,458 780,025 5.41% 893,458 4.72% 893,458 1 1 1 1 1 1 1 1 1 1 1 1 1 1 <td< td=""><td>3,865,029 $26,80%$ $7,004,601$ $36.99%$ $7,004,601$ $36.99%$ $780,025$ $5.41%$ $893,458$ $4.72%$ $893,458$ $4.72%$ $780,025$ $5.41%$ $893,458$ $4.72%$ $893,458$ $4.72%$ $1000000000000000000000000000000000000$</td></td<></td></t<>	3,865,029 26.80% 7,004,601 36.99% 780,025 5.41% 893,458 4.72% 780,025 5.41% 893,458 4.72% 9,124,893 63.27% 11,001,083 58.10% 9,124,893 63.27% 11,001,083 58.10% 14,421,697 62.65% 18,934,318 49.76% 32,524 26.80% 64.226 36.99%	3,865,029 26.80% 7,004,601 36.99% 7,004,601 780,025 5.41% 893,458 4.72% 893,458 780,025 5.41% 893,458 4.72% 893,458 1 1 1 1 1 1 1 1 1 1 1 1 1 1 <td< td=""><td>3,865,029 $26,80%$ $7,004,601$ $36.99%$ $7,004,601$ $36.99%$ $780,025$ $5.41%$ $893,458$ $4.72%$ $893,458$ $4.72%$ $780,025$ $5.41%$ $893,458$ $4.72%$ $893,458$ $4.72%$ $1000000000000000000000000000000000000$</td></td<>	3,865,029 $26,80%$ $7,004,601$ $36.99%$ $7,004,601$ $36.99%$ $780,025$ $5.41%$ $893,458$ $4.72%$ $893,458$ $4.72%$ $780,025$ $5.41%$ $893,458$ $4.72%$ $893,458$ $4.72%$ $1000000000000000000000000000000000000$

REQUEST BY FUNDING SOURCE

Specify Funding Sources As Shown Below	FY 2023 Actual Amount	% of Line Item	% of Total Budget	FY 2024 Estimated Amount	% of Line Item	% of Total Budget	FY 2025 Requested Amount	% of Line Item	% of Total Budget
1. General State Support Special (Specify)	1,502,236	26.80%		2,156,581	36.99%		2,156,581	36.99%	
2. Budget Contingency Fund									
3. Education Enhancement Fund	303,176	5.41%		275,079	4.72%		275,079	4.72%	
4. Health Care Expendable Fund									
5. Tobacco Control Fund									
6. Capital Expense Fund									
7. Working Cash Stabilization Reserve Fund									1
8. BP Settlement Fund									
9. Gulf Coast Restoration Fund									1
10. Coronavirus Local Fiscal Recovery Fund									1
11. Coronavirus State Fiscal Recovery Fund						-			
12. Coronavirus State Fiscal Recovery Lost Revenue Fund									
13. MS Assoc of Ind Colleges and Univ (MAICU) Fund						-			1
14. Federal Other Special (Specify)									1
15. Tuition	3,546,609	63.27%		3,387,021	58.10%		3,387,021	58.10%	1
16. Other	253,318	4.52%		10,830	0.19%		10,830	0.19%	
17. 2022 IHL Capital Improvement Fund									
18.									1
Total Contractual	5,605,339		24.35%	5,829,511		15.32%	5,829,511		15.32%
1. General	197,971	26.80%		256,691	36.99%		256,691	36.99%	
State Support Special (Specify)			-			_			
2. Budget Contingency Fund			-						-
3. Education Enhancement Fund	39,954	5.41%	-	32,742	4.72%		32,742	4.72%	-
4. Health Care Expendable Fund			-			_			-
5. Tobacco Control Fund						_			
6. Capital Expense Fund									_
7. Working Cash Stabilization Reserve Fund						_			
8. BP Settlement Fund									
9. Gulf Coast Restoration Fund									
10. Coronavirus Local Fiscal Recovery Fund									
11. Coronavirus State Fiscal Recovery Fund									
12. Coronavirus State Fiscal Recovery Lost Revenue Fund									
13. MS Assoc of Ind Colleges and Univ (MAICU) Fund									
14. Federal Other Special (Specify)									
15. Tuition	467,387	63.27%		403,145	58.10%		403,145	58.10%	
16. Other	33,383	4.52%		1,289	0.19%		1,289	0.19%	
17. 2022 IHL Capital Improvement Fund									
18.									

REQUEST BY FUNDING SOURCE

Specify Funding Sources As Shown Below	FY 2023 Actual Amount	% of Line Item	% of Total Budget	FY 2024 Estimated Amount	% of Line Item	% of Total Budget	FY 2025 Requested Amount	% of Line Item	% of Total Budget
1. General State Support Special (Specify)	11,791	26.80%		20,421	36.99%		20,421	36.99%	
2. Budget Contingency Fund									
3. Education Enhancement Fund	2,380	5.41%		2,605	4.72%		2,605	4.72%	
4. Health Care Expendable Fund									
5. Tobacco Control Fund									
6. Capital Expense Fund									
7. Working Cash Stabilization Reserve Fund			-						
8. BP Settlement Fund			-						-
9. Gulf Coast Restoration Fund									
10. Coronavirus Local Fiscal Recovery Fund									-
11. Coronavirus State Fiscal Recovery Fund			-						-
12. Coronavirus State Fiscal Recovery Lost Revenue Fund									
13. MS Assoc of Ind Colleges and Univ (MAICU) Fund			-						-
14. Federal Other Special (Specify)			ŀ						1
15. Tuition	27,836	63.27%		32,071	58.10%		32,071	58.10%	-
16. Other	1,988	4.52%		103	0.19%		103	0.19%	-
17. 2022 IHL Capital Improvement Fund			-						
18.			-						
Total Capital Other Than Equipment	43,995		0.19%	55,200		0.15%	55,200		0.15%
1. General	16,811	26.80%		7,399	37.00%		7,399	37.00%	
State Support Special (Specify)			-			-			-
2. Budget Contingency Fund	2 202	5 410/	-	014	4 70%	-	0.11	4 70%	-
3. Education Enhancement Fund	3,393	5.41%	-	944	4.72%	-	944	4.72%	-
4. Health Care Expendable Fund			-			-			-
5. Tobacco Control Fund			-			-			-
6. Capital Expense Fund			-			-			-
7. Working Cash Stabilization Reserve Fund			-			-			-
8. BP Settlement Fund			-						-
9. Gulf Coast Restoration Fund			-						-
10. Coronavirus Local Fiscal Recovery Fund			-			-			-
11. Coronavirus State Fiscal Recovery Fund			-						
12. Coronavirus State Fiscal Recovery Lost Revenue Fund			_						
13. MS Assoc of Ind Colleges and Univ (MAICU) Fund									
14. Federal Other Special (Specify)			-			_			-
15. Tuition	39,689	63.27%	-	11,620	58.10%		11,620	58.10%	-
16. Other	2,835	4.52%	_	37	0.19%	_	37	0.19%	-
17. 2022 IHL Capital Improvement Fund			-						
18.									

REQUEST BY FUNDING SOURCE

Specify Funding Sources As Shown Below	FY 2023 Actual Amount	% of Line Item	% of Total Budget	FY 2024 Estimated Amount	% of Line Item	% of Total Budget	FY 2025 Requested Amount	% of Line Item	% of Total Budget
1. General State Support Special (Specify)									
2. Budget Contingency Fund									1
3. Education Enhancement Fund						1			1
4. Health Care Expendable Fund									
5. Tobacco Control Fund									1
6. Capital Expense Fund									1
7. Working Cash Stabilization Reserve Fund									
8. BP Settlement Fund									1
9. Gulf Coast Restoration Fund									1
10. Coronavirus Local Fiscal Recovery Fund									1
11. Coronavirus State Fiscal Recovery Fund									1
12. Coronavirus State Fiscal Recovery Lost Revenue Fund									1
13. MS Assoc of Ind Colleges and Univ (MAICU) Fund			1						1
14. Federal Other Special (Specify)						1 [
15. Tuition									
16. Other									
17. 2022 IHL Capital Improvement Fund									
18.									
Total Vehicles									
1. General									
State Support Special (Specify)		_				-		_	4
2. Budget Contingency Fund						-			4
3. Education Enhancement Fund						-			-
4. Health Care Expendable Fund						-			-
5. Tobacco Control Fund		_	-			-		_	-
6. Capital Expense Fund		_			_	4 -			4
7. Working Cash Stabilization Reserve Fund						-			-
8. BP Settlement Fund		_	-						-
9. Gulf Coast Restoration Fund		_				-			4
10. Coronavirus Local Fiscal Recovery Fund		_	-			-		_	-
11. Coronavirus State Fiscal Recovery Fund		_	-		_	-		_	_
12. Coronavirus State Fiscal Recovery Lost Revenue Fund		_	-						
13. MS Assoc of Ind Colleges and Univ (MAICU) Fund						ļ			
14. Federal Other Special (Specify)		_	-		-	-			-
15. Tuition			-			-			
16. Other		_	-		+	-			_
17. 2022 IHL Capital Improvement Fund		_	-			-			-
18.									
Total Wireless Communication Devs.									

REQUEST BY FUNDING SOURCE

Specify Funding Sources As Shown Below	FY 2023 Actual Amount	% of Line Item	% of Total Budget	FY 2024 Estimated Amount	% of Line Item	% of Total Budget	FY 2025 Requested Amount	% of Line Item	% of Total Budget
1. General State Support Special (Specify)	542,618	26.80%		446,723	3.62%		446,723	3.62%	
2. Budget Contingency Fund									
3. Education Enhancement Fund	109,508	5.41%		56,980	0.46%		56,980	0.46%	
4. Health Care Expendable Fund									
5. Tobacco Control Fund									
6. Capital Expense Fund									
7. Working Cash Stabilization Reserve Fund									-
8. BP Settlement Fund									-
9. Gulf Coast Restoration Fund									
10. Coronavirus Local Fiscal Recovery Fund									
11. Coronavirus State Fiscal Recovery Fund									-
12. Coronavirus State Fiscal Recovery Lost Revenue Fund									
13. MS Assoc of Ind Colleges and Univ (MAICU) Fund			-						-
14. Federal Other Special (Specify)									1
15. Tuition	1,281,060	63.27%		701,604	5.68%		701,604	5.68%	-
16. Other	91,501	4.52%		2,243	0.02%		2,243	0.02%	-
17. 2022 IHL Capital Improvement Fund				11,140,000	90.22%		11,140,000	90.22%	-
18.									
Total Subsidies	2,024,687		8.80%	12,347,550		32.45%	12,347,550		32.45%
1. General	6,168,980	26.80%		9,956,642	26.16%		9,956,642	26.16%	
State Support Special (Specify)			_			-			-
2. Budget Contingency Fund	1 2 4 5 0 0 0	5 4100	-	1 250 000	2.24%	-	1.050.000	2.24%	-
3. Education Enhancement Fund	1,245,000	5.41%	_	1,270,000	3.34%	-	1,270,000	3.34%	-
4. Health Care Expendable Fund			-			-			-
5. Tobacco Control Fund			-			-			-
6. Capital Expense Fund						-			-
7. Working Cash Stabilization Reserve Fund			_			_			-
8. BP Settlement Fund			_			_			-
9. Gulf Coast Restoration Fund			-						-
10. Coronavirus Local Fiscal Recovery Fund									
11. Coronavirus State Fiscal Recovery Fund									
12. Coronavirus State Fiscal Recovery Lost Revenue Fund									-
13. MS Assoc of Ind Colleges and Univ (MAICU) Fund									
14. Federal Other Special (Specify)			-						-
15. Tuition	14,564,260	63.27%		15,637,414	41.09%		15,637,414	41.09%	-
16. Other	1,040,259	4.52%		50,001	0.13%		50,001	0.13%	-
17. 2022 IHL Capital Improvement Fund				11,140,000	29.27%		11,140,000	29.27%	
18.									

Univ of Southern Mississippi - Gulf Park (253-01)

Name of Agency

S. STATE SUPPORT SPECIAL FUNDS		(1) Actual Revenues	(2) Estimated Revenues	(3) Requested Revenues
Source (Fund Number)	Detailed Description of Source	FY 2023	FY 2024	FY 2025
Budget Contingency Fund	BCF - Budget Contingency Fund			
Education Enhancement Fund	EEF - Education Enhancement Fund	1,245,000	1,270,000	1,270,000
Health Care Expendable Fund	HCEF - Health Care Expendable Fund			
Tobacco Control Fund	TCF - Tobacco Control Fund			
Capital Expense Fund	CEF - Capital Expense Fund			
Working Cash Stabilization Reserve Fund	WCSRF - Working Cash Stabilization Reserve Fund			
BP Settlement Fund	BPSF - BP Settlement Fund			
Gulf Coast Restoration Fund	GCRF - Gulf Coast Restoration Fund			
Coronavirus Local Fiscal Recovery Fund	CLFRF - Coronavirus Local Fiscal Recovery Fund			
Coronavirus State Fiscal Recovery Fund	CSFRF - Coronavirus State Fiscal Recovery Fund			
Coronavirus State Fiscal Recovery Lost Revenue Fund	CLFRLRF - Coronavirus State Fiscal Recovery Lost Revenue Fund			
MS Assoc of Ind Colleges and Univ (MAICU) Fund	MAICUF - MS Assoc of Independent Colleges and Universities Fund			
	State Support Special Fund TOTAL	1,245,000	1,270,000	1,270,000
STATE SUPPORT SPECIAL FUND LAP	SE			

A. FEDERAL FUNDS *		Percentage Match Requirement FY 2024 FY 2025	(1) Actual Revenues FY 2023	(2) Estimated Revenues	(3) Requested Revenues FY 2025
Source (Fund Number)	Detailed Description of Source	FI 2024 FI 2025	FY 2023	FY 2024	FY 2025
	Cash Balance-Unencumbered				
	Federal Fund TOTAL				

B. OTHER SPECIAL FUNDS (NON-FED'L) Source (Fund Number)	Detailed Description of Source	(1) Actual Revenues FY 2023	(2) Estimated Revenues FY 2024	(3) Requested Revenues FY 2025
	Cash Balance-Unencumbered			
Tuition ()		14,564,260	15,637,415	15,637,415
Other ()		1,040,259	50,000	50,000
2022 IHL Capital Improvement Fund			11,140,000	11,140,000
	Other Special Fund TOTAL	15,604,519	26,827,415	26,827,415
		7		
	SECTIONS S + A + B TOTAL	16,849,519	28,097,415	28,097,415

C. TREASURY FUND/BANK ACCOUNTS *			(1) Reconciled	(2)	(3)
	Fund/Account		Balance	Balance	Balance
Name of Fund/Account	Number	Name of Bank (If Applicable)	as of 6/30/23	as of 6/30/24	as of 6/30/25

* Any non-federal funds that have restricted uses must be identified and narrative of restrictions attached.

NARRATIVE OF SPECIAL FUNDS DETAIL AND TREASURY FUND/BANK ACCOUNTS

Univ of Southern Mississippi - Gulf Park (253-01)

Name of Agency

STATE SUPPORT SPECIAL FUNDS

State Support Special Funds include the following:

1. Educational Enhancement Funds (EEF) - These funds are appropriated to K-12 and higher education based on \$.01 of every \$1.00 sales tax revenue.

2. Capital Expense Funds - These funds are allocated to help universities maintain state facilities cost-effectively. \$155,199 of Capital Expense funds were reappropriated to FY 2023. See budget 268-00 (USM Hattiesburg) for the remainder of the \$762,245 CEF reappropriation allocated to USM.

FEDERAL FUNDS

N/A

OTHER SPECIAL FUNDS

Special funds are from non-Federal sources. They include self-generated funds from tuition and fees charged to resident and non-resident students who attend the University.

Other sources of revenue include facilities and administrative payments associated with external contracts for sales and services related to educational activities and funds from private grants and contracts.

TREASURY FUND / BANK

See Hattiesburg MBR

Univ of Southern Mississippi - Gulf Park (253-01)

Name of Agency

SUMMARY OF ALL PROGRAMS

Program

			FY 2023 Actual		
	(1)	(2)	(3)	(4)	(5)
	General	State Support Special	Federal	Other Special	Total
Salaries,Wages & Fringe	3,865,029	780,025		9,776,643	14,421,697
Travel	32,524	6,564		82,270	121,358
Contractual Services	1,502,236	303,176		3,799,927	5,605,339
Commodities	197,971	39,954		500,770	738,695
Other Than Equipment	11,791	2,380		29,824	43,995
Equipment	16,811	3,393		42,524	62,728
Vehicles					
Wireless Communication Devices					
Subsidies, Loans & Grants	542,618	109,508		1,372,561	2,024,687
Total	6,168,980	1,245,000		15,604,519	23,018,499
No. of Positions (FTE)	67.00	14.00		165.00	246.00

	FY 2024 Estimated					
	(6)	(6) (7) (8) (9)				
	General	State Support Special	Federal	Other Special	Total	
Salaries,Wages & Fringe	7,004,601	893,458		11,036,259	18,934,318	
Travel	64,226	8,192		101,193	173,611	
Contractual Services	2,156,581	275,079		3,397,851	5,829,511	
Commodities	256,691	32,742		404,434	693,867	
Other Than Equipment	20,421	2,605		32,174	55,200	
Equipment	7,399	944		11,657	20,000	
Vehicles						
Wireless Communication Devices						
Subsidies, Loans & Grants	446,723	56,980		11,843,847	12,347,550	
Total	9,956,642	1,270,000		26,827,415	38,054,057	
No. of Positions (FTE)	94.00	13.00		148.00	255.00	

	FY 2025 Increase/Decrease for Continuation						
-	(11)	(12)	(13)	(14)	(15)		
	General	State Support Special	Federal	Other Special	Total		
Salaries,Wages & Fringe							
Travel							
Contractual Services							
Commodities							
Other Than Equipment							
Equipment							
Vehicles							
Wireless Communication Devices							
Subsidies, Loans & Grants							
Total							
No. of Positions (FTE)							

Univ of Southern Mississippi - Gulf Park (253-01)

SUMMARY OF ALL PROGRAMS

Name of Agency					Program				
	FY 2025 Expansion/Reduction of Existing Activities								
	(16) (17) (18) (19)								
	General	State Support Special	Federal	Other Special	Total				
Salaries,Wages & Fringe									
Travel									
Contractual Services									
Commodities									
Other Than Equipment									
Equipment									
Vehicles									
Wireless Communication Devices									
Subsidies, Loans & Grants									
Total									
No. of Positions (FTE)									

	FY 2025 New Activities (*)					
	(21)	(22)	(23)	(24)	(25)	
	General	State Support Special	Federal	Other Special	Total	
Salaries,Wages & Fringe						
Travel						
Contractual Services						
Commodities						
Other Than Equipment						
Equipment						
Vehicles						
Wireless Communication Devices						
Subsidies, Loans & Grants						
Total						
No. of Positions (FTE)						

	FY 2025 Total Request					
	(26)	(27)	(28)	(29)	(30)	
	General	State Support Special	Federal	Other Special	Total	
Salaries,Wages & Fringe	7,004,601	893,458		11,036,259	18,934,318	
Travel	64,226	8,192		101,193	173,611	
Contractual Services	2,156,581	275,079		3,397,851	5,829,511	
Commodities	256,691	32,742		404,434	693,867	
Other Than Equipment	20,421	2,605		32,174	55,200	
Equipment	7,399	944		11,657	20,000	
Vehicles						
Wireless Communication Devices						
Subsidies, Loans & Grants	446,723	56,980		11,843,847	12,347,550	
Total	9,956,642	1,270,000		26,827,415	38,054,057	
No. of Positions (FTE)	94.00	13.00		148.00	255.00	

SUMMARY OF PROGRAMS FORM MBR-1-03sum

Univ of Southern Mississippi - Gulf Park (253-01)

Name of Agency

FUNDING REQUESTED FISCAL YEAR 2025

	PROGRAM	GENERAL	ST. SUPP. SPECIAL	FEDERAL	OTHER SPECIAL	TOTAL
1.	Instruction	5,162,635	658,511		8,134,107	13,955,253
2.	Research	21,087	2,690		33,223	57,000
3.	Public Service	136,928	17,466		215,739	370,133
4.	Academic Support	469,574	59,895		739,850	1,269,319
5.	Student Services	694,963	88,645		1,094,965	1,878,573
6.	Institutional Support	1,159,055	147,840		1,826,177	3,133,072
7.	Operation & Maintenance	1,693,857	216,056		13,808,794	15,718,707
8.	Scholarship & Fellowships	618,543	78,897		974,560	1,672,000
9.	Mandatory Transfers					
10.	Non-Mandatory Transfers					
	Summary of All Programs	9,956,642	1,270,000		26,827,415	38,054,057

Program 1 of 10

Univ of Southern Mississippi - Gulf Park (253-01)

Name of Agency

Program

	FY 2023 Actual						
	(1)	(2)	(3)	(4)	(5)		
	General	State Support Special	Federal	Other Special	Total		
Salaries,Wages & Fringe	2,531,951	510,989		6,404,606	9,447,546		
Travel	18,124	3,658		45,846	67,628		
Contractual Services	223,179	45,041		564,535	832,755		
Commodities	43,941	8,868		111,149	163,958		
Other Than Equipment							
Equipment							
Vehicles							
Wireless Communication Devices							
Subsidies, Loans & Grants							
Total	2,817,195	568,556		7,126,136	10,511,887		
No. of Positions (FTE)	42.00	8.00		101.00	151.00		

	FY 2024 Estimated						
-	(6)	(7)	(8)	(9)	(10)		
	General	State Support Special	Federal	Other Special	Total		
Salaries,Wages & Fringe	4,650,629	593,202		7,327,404	12,571,235		
Travel	29,704	3,789		46,800	80,293		
Contractual Services	291,203	37,144		458,811	787,158		
Commodities	97,510	12,438		153,635	263,583		
Other Than Equipment							
Equipment							
Vehicles							
Wireless Communication Devices							
Subsidies, Loans & Grants	93,589	11,938		147,457	252,984		
Total	5,162,635	658,511		8,134,107	13,955,253		
No. of Positions (FTE)	54.00	6.00		86.00	146.00		

	FY 2025 Increase/Decrease for Continuation					
	(11)	(12)	(13)	(14)	(15)	
	General	State Support Special	Federal	Other Special	Total	
Salaries,Wages & Fringe						
Travel						
Contractual Services						
Commodities						
Other Than Equipment						
Equipment						
Vehicles						
Wireless Communication Devices						
Subsidies, Loans & Grants						
Total						
No. of Positions (FTE)						

Program 1 of 10

Univ of Southern Mississippi - Gulf Park (253-01)

Name of Agency

Instruction Program

	FY 2025 Expansion/Reduction of Existing Activities							
	(16)	(17)	(18)	(19)	(20)			
	General	State Support Special	Federal	Other Special	Total			
Salaries,Wages & Fringe								
Travel								
Contractual Services								
Commodities								
Other Than Equipment								
Equipment								
Vehicles								
Wireless Communication Devices								
Subsidies, Loans & Grants								
Total								
No. of Positions (FTE)								

ſ	FY 2025 New Activities (*)						
	(21)	(22)	(23)	(24)	(25)		
	General	State Support Special	Federal	Other Special	Total		
Salaries,Wages & Fringe							
Travel							
Contractual Services							
Commodities							
Other Than Equipment							
Equipment							
Vehicles							
Wireless Communication Devices							
Subsidies, Loans & Grants							
Total							
No. of Positions (FTE)							

	FY 2025 Total Request						
	(26)	(27)	(28)	(29)	(30)		
	General	State Support Special	Federal	Other Special	Total		
Salaries,Wages & Fringe	4,650,629	593,202		7,327,404	12,571,235		
Travel	29,704	3,789		46,800	80,293		
Contractual Services	291,203	37,144		458,811	787,158		
Commodities	97,510	12,438		153,635	263,583		
Other Than Equipment							
Equipment							
Vehicles							
Wireless Communication Devices							
Subsidies, Loans & Grants	93,589	11,938		147,457	252,984		
Total	5,162,635	658,511		8,134,107	13,955,253		
No. of Positions (FTE)	54.00	6.00		86.00	146.00		

Program 2 of 10

Univ of Southern Mississippi - Gulf Park (253-01)

Name of Agency

Research Program

	FY 2023 Actual						
-	(1)	(2)	(3)	(4)	(5)		
	General	State Support Special	Federal	Other Special	Total		
Salaries,Wages & Fringe	31,014	6,259		78,450	115,723		
Travel							
Contractual Services	28,476	5,747		72,029	106,252		
Commodities							
Other Than Equipment							
Equipment							
Vehicles							
Wireless Communication Devices							
Subsidies, Loans & Grants							
Total	59,490	12,006		150,479	221,975		
No. of Positions (FTE)		1.00		1.00	2.00		

	FY 2024 Estimated					
	(6)	(6) (7) (8) (9)				
	General	State Support Special	Federal	Other Special	Total	
Salaries,Wages & Fringe	21,087	2,690		33,223	57,000	
Travel						
Contractual Services						
Commodities						
Other Than Equipment						
Equipment						
Vehicles						
Wireless Communication Devices						
Subsidies, Loans & Grants						
Total	21,087	2,690		33,223	57,000	
No. of Positions (FTE)	1.00	1.00		2.00	4.00	

	FY 2025 Increase/Decrease for Continuation						
	(11)	(11) (12)	(13)	(14)	(15)		
	General	State Support Special	Federal	Other Special	Total		
Salaries,Wages & Fringe							
Travel							
Contractual Services							
Commodities							
Other Than Equipment							
Equipment							
Vehicles							
Wireless Communication Devices							
Subsidies, Loans & Grants							
Total							
No. of Positions (FTE)							

Program 2 of 10

Univ of Southern Mississippi - Gulf Park (253-01)

Name of Agency

Research Program

	FY 2025 Expansion/Reduction of Existing Activities							
	(16)	(17)	(18)	(19)	(20)			
	General	State Support Special	Federal	Other Special	Total			
Salaries,Wages & Fringe								
Travel								
Contractual Services								
Commodities								
Other Than Equipment								
Equipment								
Vehicles								
Wireless Communication Devices								
Subsidies, Loans & Grants								
Total								
No. of Positions (FTE)								

	FY 2025 New Activities (*)					
	(21)	(22)	(23)	(24)	(25)	
	General	State Support Special	Federal	Other Special	Total	
Salaries, Wages & Fringe						
Travel						
Contractual Services						
Commodities						
Other Than Equipment						
Equipment						
Vehicles						
Wireless Communication Devices						
Subsidies, Loans & Grants						
Total						
No. of Positions (FTE)						

	FY 2025 Total Request						
	(26)	(27)	(28)	(29)	(30)		
	General	State Support Special	Federal	Other Special	Total		
Salaries,Wages & Fringe	21,087	2,690		33,223	57,000		
Travel							
Contractual Services							
Commodities							
Other Than Equipment							
Equipment							
Vehicles							
Wireless Communication Devices							
Subsidies, Loans & Grants							
Total	21,087	2,690		33,223	57,000		
No. of Positions (FTE)	1.00	1.00		2.00	4.00		

Program 3 of 10

Univ of Southern Mississippi - Gulf Park (253-01)

Name of Agency

Public Service

Program

	FY 2023 Actual						
	(1)	(2)	(3)	(4)	(5)		
	General	State Support Special	Federal	Other Special	Total		
Salaries,Wages & Fringe	54,785	11,056		138,579	204,420		
Travel							
Contractual Services	17,222	3,476		43,563	64,261		
Commodities	33,448	6,750		84,609	124,807		
Other Than Equipment							
Equipment	12,837	2,591		32,470	47,898		
Vehicles							
Wireless Communication Devices							
Subsidies, Loans & Grants							
Total	118,292	23,873		299,221	441,386		
No. of Positions (FTE)	1.00	1.00		3.00	5.00		

	FY 2024 Estimated					
	(6)	(6) (7) (8) (9)				
	General	State Support Special	Federal	Other Special	Total	
Salaries,Wages & Fringe	115,471	14,729		181,933	312,133	
Travel	619	79		975	1,673	
Contractual Services	6,705	855		10,565	18,125	
Commodities	14,133	1,803		22,266	38,202	
Other Than Equipment						
Equipment						
Vehicles						
Wireless Communication Devices						
Subsidies, Loans & Grants						
Total	136,928	17,466		215,739	370,133	
No. of Positions (FTE)	2.00	1.00		3.00	6.00	

	FY 2025 Increase/Decrease for Continuation						
-	(11)	1) (12)	(13)	(14)	(15)		
	General	State Support Special	Federal	Other Special	Total		
Salaries,Wages & Fringe							
Travel							
Contractual Services							
Commodities							
Other Than Equipment							
Equipment							
Vehicles							
Wireless Communication Devices							
Subsidies, Loans & Grants							
Total							
No. of Positions (FTE)							

Program 3 of 10

Univ of Southern Mississippi - Gulf Park (253-01)

Name of Agency

Public Service Program

		FY 2025 Expansi	ion/Reduction of Exi	sting Activities	
	(16)	(17)	(18)	(19)	(20)
	General	State Support Special	Federal	Other Special	Total
Salaries,Wages & Fringe					
Travel					
Contractual Services					
Commodities					
Other Than Equipment					
Equipment					
Vehicles					
Wireless Communication Devices					
Subsidies, Loans & Grants					
Total					
No. of Positions (FTE)					

	FY 2025 New Activities (*)						
	(21)	(22)	(23)	(24)	(25)		
	General	State Support Special	Federal	Other Special	Total		
Salaries,Wages & Fringe							
Travel							
Contractual Services							
Commodities							
Other Than Equipment							
Equipment							
Vehicles							
Wireless Communication Devices							
Subsidies, Loans & Grants							
Total							
No. of Positions (FTE)							

	FY 2025 Total Request						
-	(26)	(27)	(28)	(29)	(30)		
	General	State Support Special	Federal	Other Special	Total		
Salaries,Wages & Fringe	115,471	14,729		181,933	312,133		
Travel	619	79		975	1,673		
Contractual Services	6,705	855		10,565	18,125		
Commodities	14,133	1,803		22,266	38,202		
Other Than Equipment							
Equipment							
Vehicles							
Wireless Communication Devices							
Subsidies, Loans & Grants							
Total	136,928	17,466		215,739	370,133		
No. of Positions (FTE)	2.00	1.00		3.00	6.00		

Program 4 of 10

Univ of Southern Mississippi - Gulf Park (253-01)

Name of Agency

Academic Support

Program

	FY 2023 Actual					
	(1)	(2)	(3)	(4)	(5)	
	General	State Support Special	Federal	Other Special	Total	
Salaries,Wages & Fringe	178,163	35,956		450,667	664,786	
Travel	744	150		1,881	2,775	
Contractual Services	30,820	6,220		77,960	115,000	
Commodities	3,804	768		9,623	14,195	
Other Than Equipment	11,791	2,380		29,824	43,995	
Equipment						
Vehicles						
Wireless Communication Devices						
Subsidies, Loans & Grants						
Total	225,322	45,474		569,955	840,751	
No. of Positions (FTE)	5.00	1.00		12.00	18.00	

	FY 2024 Estimated					
-	(6)	(7)	(8)	(9)	(10)	
	General	State Support Special	Federal	Other Special	Total	
Salaries,Wages & Fringe	376,866	48,070		593,781	1,018,717	
Travel	4,003	511		6,307	10,821	
Contractual Services	44,374	5,660		69,914	119,948	
Commodities	9,615	1,226		15,150	25,991	
Other Than Equipment	20,421	2,605		32,174	55,200	
Equipment						
Vehicles						
Wireless Communication Devices						
Subsidies, Loans & Grants	14,295	1,823		22,524	38,642	
Total	469,574	59,895		739,850	1,269,319	
No. of Positions (FTE)	7.00	1.00		11.00	19.00	

	FY 2025 Increase/Decrease for Continuation						
-	(11)	(11) (12)	(13)	(14)	(15)		
	General	State Support Special	Federal	Other Special	Total		
Salaries,Wages & Fringe							
Travel							
Contractual Services							
Commodities							
Other Than Equipment							
Equipment							
Vehicles							
Wireless Communication Devices							
Subsidies, Loans & Grants							
Total							
No. of Positions (FTE)							

Program 4 of 10

Univ of Southern Mississippi - Gulf Park (253-01)

Name of Agency

Academic Support Program

	FY 2025 Expansion/Reduction of Existing Activities						
	(16)	16) (17)	(18)	(19)	(20)		
	General	State Support Special	Federal	Other Special	Total		
Salaries,Wages & Fringe							
Travel							
Contractual Services							
Commodities							
Other Than Equipment							
Equipment							
Vehicles							
Wireless Communication Devices							
Subsidies, Loans & Grants							
Total							
No. of Positions (FTE)							

	FY 2025 New Activities (*)						
	(21)	(21) (22)	(23)	(24)	(25)		
	General	State Support Special	Federal	Other Special	Total		
Salaries,Wages & Fringe							
Travel							
Contractual Services							
Commodities							
Other Than Equipment							
Equipment							
Vehicles							
Wireless Communication Devices							
Subsidies, Loans & Grants							
Total							
No. of Positions (FTE)							

	FY 2025 Total Request					
	(26)	(27)	(28)	(29)	(30)	
	General	State Support Special	Federal	Other Special	Total	
Salaries,Wages & Fringe	376,866	48,070		593,781	1,018,717	
Travel	4,003	511		6,307	10,821	
Contractual Services	44,374	5,660		69,914	119,948	
Commodities	9,615	1,226		15,150	25,991	
Other Than Equipment	20,421	2,605		32,174	55,200	
Equipment						
Vehicles						
Wireless Communication Devices						
Subsidies, Loans & Grants	14,295	1,823		22,524	38,642	
Total	469,574	59,895		739,850	1,269,319	
No. of Positions (FTE)	7.00	1.00		11.00	19.00	

Program 5 of 10

Univ of Southern Mississippi - Gulf Park (253-01)

Name of Agency

Student Services

Program

	FY 2023 Actual					
-	(1)	(2)	(3)	(4)	(5)	
	General	State Support Special	Federal	Other Special	Total	
Salaries,Wages & Fringe	314,398	63,451		795,274	1,173,123	
Travel	6,988	1,410		17,678	26,076	
Contractual Services	26,072	5,262		65,948	97,282	
Commodities	20,738	4,185		52,459	77,382	
Other Than Equipment						
Equipment						
Vehicles						
Wireless Communication Devices						
Subsidies, Loans & Grants						
Total	368,196	74,308		931,359	1,373,863	
No. of Positions (FTE)	7.00	1.00		16.00	24.00	

	FY 2024 Estimated				
	(6)	(7)	(8)	(9)	(10)
	General	State Support Special	Federal	Other Special	Total
Salaries,Wages & Fringe	599,286	76,441		944,219	1,619,946
Travel	15,232	1,943		23,999	41,174
Contractual Services	52,934	6,752		83,401	143,087
Commodities	27,511	3,509		43,346	74,366
Other Than Equipment					
Equipment					
Vehicles					
Wireless Communication Devices					
Subsidies, Loans & Grants					
Total	694,963	88,645		1,094,965	1,878,573
No. of Positions (FTE)	11.00	1.00		17.00	29.00

	FY 2025 Increase/Decrease for Continuation						
	(11)	(12)	(13)	(14)	(15)		
	General	State Support Special	Federal	Other Special	Total		
Salaries,Wages & Fringe							
Travel							
Contractual Services							
Commodities							
Other Than Equipment							
Equipment							
Vehicles							
Wireless Communication Devices							
Subsidies, Loans & Grants							
Total							
No. of Positions (FTE)							

Program 5 of 10

Univ of Southern Mississippi - Gulf Park (253-01)

Name of Agency

Student Services

Program

	FY 2025 Expansion/Reduction of Existing Activities						
	(16)	(17)	(18)	(19)	(20)		
	General	State Support Special	Federal	Other Special	Total		
Salaries,Wages & Fringe							
Travel							
Contractual Services							
Commodities							
Other Than Equipment							
Equipment							
Vehicles							
Wireless Communication Devices							
Subsidies, Loans & Grants							
Total							
No. of Positions (FTE)							

	FY 2025 New Activities (*)					
	(21)) (22)	(23)	(24)	(25)	
	General	State Support Special	Federal	Other Special	Total	
Salaries, Wages & Fringe						
Travel						
Contractual Services						
Commodities						
Other Than Equipment						
Equipment						
Vehicles						
Wireless Communication Devices						
Subsidies, Loans & Grants						
Total						
No. of Positions (FTE)						

	FY 2025 Total Request						
-	(26)	(27)	(28)	(29)	(30)		
	General	State Support Special	Federal	Other Special	Total		
Salaries,Wages & Fringe	599,286	76,441		944,219	1,619,946		
Travel	15,232	1,943		23,999	41,174		
Contractual Services	52,934	6,752		83,401	143,087		
Commodities	27,511	3,509		43,346	74,366		
Other Than Equipment							
Equipment							
Vehicles							
Wireless Communication Devices							
Subsidies, Loans & Grants							
Total	694,963	88,645		1,094,965	1,878,573		
No. of Positions (FTE)	11.00	1.00		17.00	29.00		

Program 6 of 10

Univ of Southern Mississippi - Gulf Park (253-01)

Name of Agency

Institutional Support Program

	FY 2023 Actual					
-	(1)	(2)	(3)	(4)	(5)	
	General	State Support Special	Federal	Other Special	Total	
Salaries,Wages & Fringe	368,242	74,317		931,470	1,374,029	
Travel	5,890	1,189		14,898	21,977	
Contractual Services	146,329	29,532		370,144	546,005	
Commodities	45,621	9,208		115,395	170,224	
Other Than Equipment						
Equipment						
Vehicles						
Wireless Communication Devices						
Subsidies, Loans & Grants	542,618	109,508		1,372,561	2,024,687	
Total	1,108,700	223,754		2,804,468	4,136,922	
No. of Positions (FTE)	4.00	1.00		10.00	15.00	

		FY 2024 Estimated					
	(6)	(7)	(8)	(9)	(10)		
	General	State Support Special	Federal	Other Special	Total		
Salaries,Wages & Fringe	607,905	77,539		957,798	1,643,242		
Travel	11,708	1,493		18,449	31,650		
Contractual Services	185,768	23,696		292,691	502,155		
Commodities	36,278	4,628		57,157	98,063		
Other Than Equipment							
Equipment							
Vehicles							
Wireless Communication Devices							
Subsidies, Loans & Grants	317,396	40,484		500,082	857,962		
Total	1,159,055	147,840		1,826,177	3,133,072		
No. of Positions (FTE)	7.00	1.00		10.00	18.00		

	FY 2025 Increase/Decrease for Continuation						
-	(11)	11) (12)	(13)	(14)	(15)		
	General	State Support Special	Federal	Other Special	Total		
Salaries,Wages & Fringe							
Travel							
Contractual Services							
Commodities							
Other Than Equipment							
Equipment							
Vehicles							
Wireless Communication Devices							
Subsidies, Loans & Grants							
Total							
No. of Positions (FTE)							

Program 6 of 10

Univ of Southern Mississippi - Gulf Park (253-01)

Name of Agency

Institutional Support

Program

		FY 2025 Expans	sion/Reduction of Exi	sting Activities	
	(16)	(17)	(18)	(19)	(20)
	General	State Support Special	Federal	Other Special	Total
Salaries,Wages & Fringe					
Travel					
Contractual Services					
Commodities					
Other Than Equipment					
Equipment					
Vehicles					
Wireless Communication Devices					
Subsidies, Loans & Grants					
Total					
No. of Positions (FTE)					

	FY 2025 New Activities (*)					
	(21)	(22)	(23)	(24)	(25)	
	General	State Support Special	Federal	Other Special	Total	
Salaries, Wages & Fringe						
Travel						
Contractual Services						
Commodities						
Other Than Equipment						
Equipment						
Vehicles						
Wireless Communication Devices						
Subsidies, Loans & Grants						
Total						
No. of Positions (FTE)						

	FY 2025 Total Request						
	(26)	(27)	(28)	(29)	(30)		
	General	State Support Special	Federal	Other Special	Total		
Salaries,Wages & Fringe	607,905	77,539		957,798	1,643,242		
Travel	11,708	1,493		18,449	31,650		
Contractual Services	185,768	23,696		292,691	502,155		
Commodities	36,278	4,628		57,157	98,063		
Other Than Equipment							
Equipment							
Vehicles							
Wireless Communication Devices							
Subsidies, Loans & Grants	317,396	40,484		500,082	857,962		
Total	1,159,055	147,840		1,826,177	3,133,072		
No. of Positions (FTE)	7.00	1.00		10.00	18.00		

Program 7 of 10

Univ of Southern Mississippi - Gulf Park (253-01)

Name of Agency

Operation & Maintenance

Program

	FY 2023 Actual					
-	(1)	(2)	(3)	(4)	(5)	
	General	State Support Special	Federal	Other Special	Total	
Salaries,Wages & Fringe	386,476	77,997		977,597	1,442,070	
Travel	778	157		1,967	2,902	
Contractual Services	587,858	118,639		1,486,994	2,193,491	
Commodities	50,419	10,175		127,535	188,129	
Other Than Equipment						
Equipment	3,974	802		10,054	14,830	
Vehicles						
Wireless Communication Devices						
Subsidies, Loans & Grants						
Total	1,029,505	207,770		2,604,147	3,841,422	
No. of Positions (FTE)	8.00	1.00		22.00	31.00	

	FY 2024 Estimated					
-	(6)	(7)	(8)	(9)	(10)	
	General	State Support Special	Federal	Other Special	Total	
Salaries,Wages & Fringe	633,357	80,787		997,901	1,712,045	
Travel	2,960	377		4,663	8,000	
Contractual Services	957,054	122,075		1,507,909	2,587,038	
Commodities	71,644	9,138		112,880	193,662	
Other Than Equipment						
Equipment	7,399	944		11,657	20,000	
Vehicles						
Wireless Communication Devices						
Subsidies, Loans & Grants	21,443	2,735		11,173,784	11,197,962	
Total	1,693,857	216,056		13,808,794	15,718,707	
No. of Positions (FTE)	12.00	2.00		19.00	33.00	

	FY 2025 Increase/Decrease for Continuation						
	(11)	(12)	(13)	(14)	(15)		
	General	State Support Special	Federal	Other Special	Total		
Salaries,Wages & Fringe							
Travel							
Contractual Services							
Commodities							
Other Than Equipment							
Equipment							
Vehicles							
Wireless Communication Devices							
Subsidies, Loans & Grants							
Total							
No. of Positions (FTE)							

Program 7 of 10

Univ of Southern Mississippi - Gulf Park (253-01)

Name of Agency

Operation & Maintenance

Program

		FY 2025 Expans	sion/Reduction of Exi	sting Activities	
	(16)	(17)	(18)	(19)	(20)
	General	State Support Special	Federal	Other Special	Total
Salaries,Wages & Fringe					
Travel					
Contractual Services					
Commodities					
Other Than Equipment					
Equipment					
Vehicles					
Wireless Communication Devices					
Subsidies, Loans & Grants					
Total					
No. of Positions (FTE)					

	FY 2025 New Activities (*)					
	(21)	(22)	(23)	(24)	(25)	
	General	State Support Special	Federal	Other Special	Total	
Salaries, Wages & Fringe						
Travel						
Contractual Services						
Commodities						
Other Than Equipment						
Equipment						
Vehicles						
Wireless Communication Devices						
Subsidies, Loans & Grants						
Total						
No. of Positions (FTE)						

	FY 2025 Total Request						
-	(26)	(27)	(28)	(29)	(30)		
	General	State Support Special	Federal	Other Special	Total		
Salaries,Wages & Fringe	633,357	80,787		997,901	1,712,045		
Travel	2,960	377		4,663	8,000		
Contractual Services	957,054	122,075		1,507,909	2,587,038		
Commodities	71,644	9,138		112,880	193,662		
Other Than Equipment							
Equipment	7,399	944		11,657	20,000		
Vehicles							
Wireless Communication Devices							
Subsidies, Loans & Grants	21,443	2,735		11,173,784	11,197,962		
Total	1,693,857	216,056		13,808,794	15,718,707		
No. of Positions (FTE)	12.00	2.00		19.00	33.00		

REVISED: 9/19/2023 10:22:32 AM

Program 8 of 10

Univ of Southern Mississippi - Gulf Park (253-01)

Name of Agency

Scholarship & Fellowships

Program

		neral State Support Special Federal Other Special Total			
	(1)	(2)	(3)	(4)	(5)
	General	State Support Special	Federal	Other Special	Total
Salaries,Wages & Fringe					
Travel					
Contractual Services	442,280	89,259		1,118,754	1,650,293
Commodities					
Other Than Equipment					
Equipment					
Vehicles					
Wireless Communication Devices					
Subsidies, Loans & Grants					
Total	442,280	89,259		1,118,754	1,650,293
No. of Positions (FTE)					

	FY 2024 Estimated						
-	(6)	(7)	(8)	(9)	(10)		
	General	State Support Special	Federal	Other Special	Total		
Salaries,Wages & Fringe							
Travel							
Contractual Services	618,543	78,897		974,560	1,672,000		
Commodities							
Other Than Equipment							
Equipment							
Vehicles							
Wireless Communication Devices							
Subsidies, Loans & Grants							
Total	618,543	78,897		974,560	1,672,000		
No. of Positions (FTE)							

	FY 2025 Increase/Decrease for Continuation						
	(11)) (12)	(13)	(14)	(15)		
	General	State Support Special	Federal	Other Special	Total		
Salaries,Wages & Fringe							
Travel							
Contractual Services							
Commodities							
Other Than Equipment							
Equipment							
Vehicles							
Wireless Communication Devices							
Subsidies, Loans & Grants							
Total							
No. of Positions (FTE)							

REVISED: 9/19/2023 10:22:32 AM

Program 8 of 10

Univ of Southern Mississippi - Gulf Park (253-01)

Name of Agency

Scholarship & Fellowships

Program

		FY 2025 Expans	sion/Reduction of Ex	isting Activities	
	(16)	(17)	(18)	(19)	(20)
	General	State Support Special	Federal	Other Special	Total
Salaries,Wages & Fringe					
Travel					
Contractual Services					
Commodities					
Other Than Equipment					
Equipment					
Vehicles					
Wireless Communication Devices					
Subsidies, Loans & Grants					
Total					
No. of Positions (FTE)					

	FY 2025 New Activities (*)					
	(21)	(22)	(23)	(24)	(25)	
	General	State Support Special	Federal	Other Special	Total	
Salaries, Wages & Fringe						
Travel						
Contractual Services						
Commodities						
Other Than Equipment						
Equipment						
Vehicles						
Wireless Communication Devices						
Subsidies, Loans & Grants						
Total						
No. of Positions (FTE)						

	FY 2025 Total Request						
-	(26)	(27)	(28)	(29)	(30)		
	General	State Support Special	Federal	Other Special	Total		
Salaries,Wages & Fringe							
Travel							
Contractual Services	618,543	78,897		974,560	1,672,000		
Commodities							
Other Than Equipment							
Equipment							
Vehicles							
Wireless Communication Devices							
Subsidies, Loans & Grants							
Total	618,543	78,897		974,560	1,672,000		
No. of Positions (FTE)							

Program 9 of 10

Univ of Southern Mississippi - Gulf Park (253-01)

Name of Agency

Mandatory Transfers

Program

		FY 2023 Actual					
	(1)	(2)	(3)	(4)	(5)		
	General	State Support Special	Federal	Other Special	Total		
Salaries,Wages & Fringe							
Travel							
Contractual Services							
Commodities							
Other Than Equipment							
Equipment							
Vehicles							
Wireless Communication Devices							
Subsidies, Loans & Grants							
Total							
No. of Positions (FTE)							

	FY 2024 Estimated					
	(6)	(7)	(8)	(9)	(10)	
	General	State Support Special	Federal	Other Special	Total	
Salaries,Wages & Fringe						
Travel						
Contractual Services						
Commodities						
Other Than Equipment						
Equipment						
Vehicles						
Wireless Communication Devices						
Subsidies, Loans & Grants						
Total						
No. of Positions (FTE)						

	FY 2025 Increase/Decrease for Continuation						
	(11)	(12)	(13)	(14)	(15)		
	General	State Support Special	Federal	Other Special	Total		
Salaries,Wages & Fringe							
Travel							
Contractual Services							
Commodities							
Other Than Equipment							
Equipment							
Vehicles							
Wireless Communication Devices							
Subsidies, Loans & Grants							
Total							
No. of Positions (FTE)							

Program 9 of 10

Univ of Southern Mississippi - Gulf Park (253-01)

Name of Agency

Mandatory Transfers

Program

		FY 2025 Expans	ion/Reduction of Exi	sting Activities	
	(16)	(17)	(18)	(19)	(20)
	General	State Support Special	Federal	Other Special	Total
Salaries,Wages & Fringe					
Travel					
Contractual Services					
Commodities					
Other Than Equipment					
Equipment					
Vehicles					
Wireless Communication Devices					
Subsidies, Loans & Grants					
Total					
No. of Positions (FTE)					

	FY 2025 New Activities (*)					
	(21)	(22)	(23)	(24)	(25)	
	General	State Support Special	Federal	Other Special	Total	
Salaries, Wages & Fringe						
Travel						
Contractual Services						
Commodities						
Other Than Equipment						
Equipment						
Vehicles						
Wireless Communication Devices						
Subsidies, Loans & Grants						
Total						
No. of Positions (FTE)						

	FY 2025 Total Request						
	(26)	(27)	(28)	(29)	(30)		
	General	State Support Special	Federal	Other Special	Total		
Salaries, Wages & Fringe							
Travel							
Contractual Services							
Commodities							
Other Than Equipment							
Equipment							
Vehicles							
Wireless Communication Devices							
Subsidies, Loans & Grants							
Total							
No. of Positions (FTE)							

REVISED: 9/19/2023 10:22:32 AM

Program 10 of 10

Univ of Southern Mississippi - Gulf Park (253-01)

Name of Agency

Non-Mandatory Transfers

Program

	FY 2023 Actual								
	(1)	(2)	(3)	(4)	(5)				
	General	State Support Special	Federal	Other Special	Total				
Salaries,Wages & Fringe									
Travel									
Contractual Services									
Commodities									
Other Than Equipment									
Equipment									
Vehicles									
Wireless Communication Devices									
Subsidies, Loans & Grants									
Total									
No. of Positions (FTE)									

	FY 2024 Estimated							
-	(6)	(7)	(8)	(9)	(10)			
	General	State Support Special	Federal	Other Special	Total			
Salaries,Wages & Fringe								
Travel								
Contractual Services								
Commodities								
Other Than Equipment								
Equipment								
Vehicles								
Wireless Communication Devices								
Subsidies, Loans & Grants								
Total								
No. of Positions (FTE)								

	FY 2025 Increase/Decrease for Continuation								
	(11)	(12)	(13)	(14)	(15)				
	General	State Support Special	Federal	Other Special	Total				
Salaries,Wages & Fringe									
Travel									
Contractual Services									
Commodities									
Other Than Equipment									
Equipment									
Vehicles									
Wireless Communication Devices									
Subsidies, Loans & Grants									
Total									
No. of Positions (FTE)									

REVISED: 9/19/2023 10:22:32 AM

Program 10 of 10

Univ of Southern Mississippi - Gulf Park (253-01)

Name of Agency

Non-Mandatory Transfers

Program

	FY 2025 Expansion/Reduction of Existing Activities									
	(16)	(17)	(18)	(19)	(20)					
	General	State Support Special	Federal	Other Special	Total					
Salaries,Wages & Fringe										
Travel										
Contractual Services										
Commodities										
Other Than Equipment										
Equipment										
Vehicles										
Wireless Communication Devices										
Subsidies, Loans & Grants										
Total										
No. of Positions (FTE)										

	FY 2025 New Activities (*)								
	(21)	(22)	(23)	(24)	(25)				
	General	State Support Special	Federal	Other Special	Total				
Salaries,Wages & Fringe									
Travel									
Contractual Services									
Commodities									
Other Than Equipment									
Equipment									
Vehicles									
Wireless Communication Devices									
Subsidies, Loans & Grants									
Total									
No. of Positions (FTE)									

	FY 2025 Total Request									
	(26)	(27)	(28)	(29)	(30)					
	General	State Support Special	Federal	Other Special	Total					
Salaries, Wages & Fringe										
Travel										
Contractual Services										
Commodities										
Other Than Equipment										
Equipment										
Vehicles										
Wireless Communication Devices										
Subsidies, Loans & Grants										
Total										
No. of Positions (FTE)										

Name of Agency

1 - Instruction Program Name

Name of Agency							Program Name
	А	В	С	D	Е		
	FY 2024	Escalations By	Non-Recurring	Total Funding	FY 2025 Total		
EXPENDITURES	Appropriated	DFA	Items	Change	Request		
SALARIES	12,571,235			-	12,571,235		
GENERAL	4,650,629				4,650,629		
ST. SUP. SPECIAL	593,202				593,202		
FEDERAL	,				,		
OTHER	7,327,404				7,327,404		
TRAVEL	80,293				80,293		
GENERAL	29,704				29,704		
ST. SUP.SPECIAL	3,789				3,789		
FEDERAL	5,765				5,105		
OTHER	46,800				46,800		
CONTRACTUAL	787,158				787,158		
GENERAL	291,203				291,203	<u> </u>	
ST. SUP. SPECIAL	37,144				37,144	<u> </u>	
FEDERAL	57,144				57,144	<u> </u>	
OTHER	450.011				450.011	<u> </u>	
	458,811				458,811		
COMMODITIES	263,583				263,583		
GENERAL	97,510				97,510		
ST. SUP. SPECIAL	12,438				12,438		
FEDERAL							
OTHER	153,635				153,635		
CAPTITAL-OTE							
GENERAL							
ST. SUP. SPECIAL							
FEDERAL							
OTHER							
EQUIPMENT							
GENERAL							
ST. SUP. SPECIAL							
FEDERAL						[
OTHER							
VEHICLES							
GENERAL							
ST. SUP. SPECIAL							
FEDERAL							
OTHER							
WIRELESS DEV							
GENERAL							
ST. SUP. SPECIAL							
FEDERAL						<u> </u>	
OTHER						<u> </u>	
SUBSIDIES	252,984				252,984	<u> </u>	
GENERAL	93,589				93,589	<u> </u>	
ST. SUP. SPECIAL	11,938				11,938		
FEDERAL	11,938				11,938	<u> </u>	
OTHER	1 47 457				1 47 457		
	147,457				147,457		
TOTAL	13,955,253				13,955,253	<u> </u>	I
FUNDING							
GENERAL FUNDS	5,162,635		1		5,162,635		
ST. SUP .SPCL FUNDS	658,511				658,511		
FEDERAL FUNDS	050,511				555,511	<u> </u>	<u> </u>
	0 104 107				0 104 107		
OTHER SP. FUNDS	8,134,107				8,134,107		
TOTAL	13,955,253				13,955,253		
POSITIONS							
	54.00				54.00		
GENERAL FTE							
ST. SUP. SPCL. FTE	6.00				6.00		
FEDERAL FTE		1		1	1	1	
ILDLIGHTIL							
OTHER SP. FTE	86.00				86.00		

PRIORITY LEVEL :

Name of Agency

2 - Research Program Name

A	В	С	D	E	· · · · ·	
FY 2024			Total Funding	FY 2025 Total		
	DFA	Items	Change			
2,690				2,690		
22.002				22.002		
33,223				33,223		
57,000				57,000		
21.00-		1	1	01.007	1	
2,690				2,690		
33,223				33,223		
57,000				57,000		
1.00				1.00	1	· · · · · · · · · · · · · · · · · · ·
1.00				1.00		
2.00				2.00		
4.00				4.00		
4.00				4.00		I
	FY 2024 Appropriated 57,000 21,087 2,690 33,223 0 0 0 0 0 0 0 0 0 0 0 0 0 0 0 0 0 0	FY 2024 Appropriated Escalations By DFA 57,000	FY 2024 Appropriated Escalations By DFA Non-Recurring Items 57,000 - 2,690 - 33,223 - 33,223 - 1 - 33,223 - 1 -	FY 2024 Appropriated 57,000 Escalations By DFA Non-Recurring Items Total Funding Change 21,087 - - - 33,223 - - - 33,223 - - - 33,223 - - - 1 - - - - 1 - - - - 1 - - - - 1 - - - - 1 - - - - - 1 - <td>FY 2024 Appropriated 0FA Scalations By DFA Non-Recurring Items Total Funding Change FY 2025 Total Request. 37,000 21,087 21,087 21,087 2,690 33,223 33,223 33,223 1 1 1 33,223 1 1 1 1 1 1 1 1 1 1 1 1 1 1 1 1 1 1 1 1 1 1 1 1 1 1 1 1 1 1 1 1 1 1 1 1 1 1 1 1 1 1 1 1 1 1 1 1 1 1 1 1 1 1 1 1 1 1 1 1 1 1 1 1 1 1</td> <td>FY 3024 DPropriate S7,000 Ison-Recurring Items Total Funding Changes FY 2025 Total Requests Images FY 2025 Total Requests <th< td=""></th<></td>	FY 2024 Appropriated 0FA Scalations By DFA Non-Recurring Items Total Funding Change FY 2025 Total Request. 37,000 21,087 21,087 21,087 2,690 33,223 33,223 33,223 1 1 1 33,223 1 1 1 1 1 1 1 1 1 1 1 1 1 1 1 1 1 1 1 1 1 1 1 1 1 1 1 1 1 1 1 1 1 1 1 1 1 1 1 1 1 1 1 1 1 1 1 1 1 1 1 1 1 1 1 1 1 1 1 1 1 1 1 1 1 1	FY 3024 DPropriate S7,000 Ison-Recurring Items Total Funding Changes FY 2025 Total Requests Images FY 2025 Total Requests FY 2025 Total Requests <th< td=""></th<>

Name of Agency

3 - Public Service Program Name

	A	B Escalations By	C Non Boourring	D Total Funding	E EV 2025 Total	I	ĺ
	FY 2024 Appropriated	Escalations By DFA	Non-Recurring Items	Total Funding Change	FY 2025 Total Request		
EXPENDITURES GALARIES	312,133	DFA	Itellis	Change	312,133		
GENERAL	115,471				115,471		
ST. SUP. SPECIAL	113,471				113,471		
FEDERAL	14,729				14,729		
	191.022				191.022		
OTHER	181,933				181,933		
FRAVEL	1,673				1,673		
GENERAL	619				619		
ST. SUP.SPECIAL	79				79		
FEDERAL							
OTHER	975		1		975		
CONTRACTUAL	18,125				18,125		
GENERAL	6,705				6,705		
ST. SUP. SPECIAL	855				855		
FEDERAL							
OTHER	10,565				10,565		
COMMODITIES	38,202				38,202		
GENERAL	14,133				14,133		
ST. SUP. SPECIAL	1,803				1,803		
FEDERAL							
OTHER	22,266				22,266		
CAPTITAL-OTE							
GENERAL							
ST. SUP. SPECIAL							
FEDERAL							
OTHER							
EQUIPMENT							
GENERAL							
ST. SUP. SPECIAL							
FEDERAL							
OTHER							
VEHICLES							
GENERAL							
ST. SUP. SPECIAL							
FEDERAL							
OTHER							
WIRELESS DEV							
GENERAL							
ST. SUP. SPECIAL							
FEDERAL							
OTHER							
SUBSIDIES							
GENERAL							
ST. SUP. SPECIAL							
FEDERAL							
OTHER							
TOTAL	370,133				370,133		
	0,0,000				,		
FUNDING							
GENERAL FUNDS	136,928				136,928		
ST. SUP .SPCL FUNDS	17,466				17,466		
FEDERAL FUNDS							
OTHER SP. FUNDS	215,739				215,739		
FOTAL	370,133		Ì		370,133		
	,		•		,	<u> </u>	
POSITIONS							
GENERAL FTE	2.00				2.00		
ST. SUP. SPCL. FTE	1.00				1.00		
FEDERAL FTE							
	3.00				3.00		
OTHER SP. FTE	6.00				6.00		
FOTAL	0.00				0.00		
PRIORITY LEVEL :							
					1	г I	I

4 - Academic Support

Name of Agency							Program Name
	А	В	С	D	Е		
	FY 2024	Escalations By	Non-Recurring	Total Funding	FY 2025 Total		
EXPENDITURES	Appropriated	DFA	Items	Change	Request		
SALARIES	1,018,717				1,018,717		
GENERAL	376,866				376,866		
ST. SUP. SPECIAL	48,070				48,070		
FEDERAL							
OTHER	593,781				593,781		
TRAVEL	10,821				10,821		
GENERAL	4,003				4,003		
ST. SUP.SPECIAL	511				511		
FEDERAL							
OTHER	6,307				6,307		
CONTRACTUAL	119,948				119,948		
GENERAL	44,374				44,374		
ST. SUP. SPECIAL	5,660				5,660		
FEDERAL							
OTHER	69,914				69,914		
COMMODITIES	25,991				25,991		
GENERAL	9,615				9,615		
ST. SUP. SPECIAL	1,226				1,226		
FEDERAL							
OTHER	15,150				15,150		
CAPTITAL-OTE	55,200		1		55,200		
GENERAL	20,421				20,421		
ST. SUP. SPECIAL	2,605				2,605		
FEDERAL							
OTHER	32,174				32,174		
EQUIPMENT							
GENERAL							
ST. SUP. SPECIAL							
FEDERAL							
OTHER							
VEHICLES							
GENERAL							
ST. SUP. SPECIAL							
FEDERAL							
OTHER							
WIRELESS DEV							
GENERAL							
ST. SUP. SPECIAL							
FEDERAL							
OTHER							
SUBSIDIES	38,642				38,642	+	
GENERAL	14,295				14,295		
ST. SUP. SPECIAL	1,823				14,293		
FEDERAL	1,023				1,023	<u>├</u> ───	
OTHER	22,524				22,524	<u>├</u> ───	
TOTAL	1,269,319		+		1,269,319		
IVIAL	1,207,519	I	ļ		1,209,319	<u> </u>	
FUNDING							
GENERAL FUNDS	469,574				469,574		
ST. SUP .SPCL FUNDS	59,895				59,895	1	
FEDERAL FUNDS							
OTHER SP. FUNDS	739,850				739,850		
TOTAL	1,269,319				1,269,319		<u> </u>
POSITIONS	_,_0,,01)	L	I	1		11	I
	7.00				7.00		
GENERAL FTE	1.00				1.00		
ST. SUP. SPCL. FTE	1.00				1.00		
FEDERAL FTE							
OTHER SP. FTE	11.00				11.00		
TOTAL	19.00				19.00		
PRIORITY LEVEL :		_					

Name of Agency

5 - Student Services Program Name

Name of Agency	А	В	С	D	Е	Program Name
	FY 2024	Escalations By	Non-Recurring	Total Funding	FY 2025 Total	
EXPENDITURES	Appropriated	DFA	Items	Change	Request	
SALARIES	1,619,946			<u> </u>	1,619,946	
GENERAL	599,286				599,286	
ST. SUP. SPECIAL	76,441				76,441	
FEDERAL	,					
OTHER	944,219				944,219	
TRAVEL	41,174				41,174	
GENERAL	15,232				15,232	
ST. SUP.SPECIAL	1,943				1,943	
FEDERAL	1,743				1,745	
OTHER	23,999				23,999	
CONTRACTUAL	143,087				143,087	
GENERAL	52,934				52,934	
ST. SUP. SPECIAL	6,752				6,752	
FEDERAL						
OTHER	83,401				83,401	
COMMODITIES	74,366				74,366	
GENERAL	27,511				27,511	
ST. SUP. SPECIAL	3,509				3,509	
FEDERAL						
OTHER	43,346				43,346	
CAPTITAL-OTE						
GENERAL						
ST. SUP. SPECIAL						
FEDERAL						
OTHER						
EQUIPMENT						
GENERAL						
ST. SUP. SPECIAL						
FEDERAL						
OTHER						
VEHICLES						
GENERAL						
ST. SUP. SPECIAL						
FEDERAL						
OTHER						
WIRELESS DEV						
GENERAL						
ST. SUP. SPECIAL						
FEDERAL						
OTHER						
SUBSIDIES						
GENERAL						
ST. SUP. SPECIAL						
FEDERAL						
OTHER						
TOTAL	1,878,573				1,878,573	
IUIAL	1,070,575				1,070,575	
FUNDING						
GENERAL FUNDS	694,963				694,963	
ST. SUP .SPCL FUNDS	88,645				88,645	
FEDERAL FUNDS						
OTHER SP. FUNDS	1.004.065				1.004.065	
	1,094,965				1,094,965	
TOTAL	1,878,573		I	1	1,878,573	
POSITIONS						
GENERAL FTE	11.00				11.00	
ST. SUP. SPCL. FTE	1.00				1.00	
					2.00	
FEDERAL FTE						
	17.00				17.00	
OTHER SP. FTE TOTAL	17.00 29.00				17.00 29.00	

PRIORITY LEVEL :

6 - Institutional Support

Univ of Southern Missis	sippi - Ouli I air	L				6 - Institutional Suppo
Name of Agency						Program Name
	А	В	С	D	Е	
	FY 2024	Escalations By	Non-Recurring	Total Funding	FY 2025 Total	
EXPENDITURES	Appropriated	DFA	Items	Change	Request	
SALARIES	1,643,242				1,643,242	
GENERAL	607,905				607,905	
ST. SUP. SPECIAL	77,539				77,539	
FEDERAL						
OTHER	957,798				957,798	
TRAVEL	31,650				31,650	
GENERAL	11,708				11,708	
ST. SUP.SPECIAL	1,493				1,493	
FEDERAL						
OTHER	18,449				18,449	
CONTRACTUAL	502,155				502,155	
GENERAL	185,768				185,768	
ST. SUP. SPECIAL	23,696				23,696	
FEDERAL						
OTHER	292,691				292,691	
COMMODITIES	98,063				98,063	
GENERAL	36,278				36,278	
ST. SUP. SPECIAL	4,628				4,628	
FEDERAL						
OTHER	57,157				57,157	
CAPTITAL-OTE						
GENERAL						
ST. SUP. SPECIAL						
FEDERAL						
OTHER						
EQUIPMENT						
GENERAL						
ST. SUP. SPECIAL						
FEDERAL						
OTHER						
VEHICLES						
GENERAL						
ST. SUP. SPECIAL						
FEDERAL						
OTHER						
WIRELESS DEV						
GENERAL						
ST. SUP. SPECIAL						
FEDERAL						
OTHER						
SUBSIDIES	857,962				857,962	
GENERAL	317,396				317,396	
ST. SUP. SPECIAL	40,484				40,484	
FEDERAL					1	
OTHER	500,082				500,082	
TOTAL	3,133,072				3,133,072	
	•				*	
FUNDING			1	(
GENERAL FUNDS	1,159,055				1,159,055	
ST. SUP .SPCL FUNDS	147,840				147,840	
FEDERAL FUNDS						
OTHER SP. FUNDS	1,826,177				1,826,177	
TOTAL	3,133,072				3,133,072	
DOGITIONS						
POSITIONS	a ^^				a ^^	
GENERAL FTE	7.00				7.00	
ST. SUP. SPCL. FTE	1.00				1.00	
FEDERAL FTE						
OTHER SP. FTE	10.00				10.00	
TOTAL	18.00				18.00	
			•			
PRIORITY LEVEL :						

7 - Operation & Maintenance

Univ of Southern Wissis	sippi - Ouii I air	A Contraction of the second se				/ - (Operation & Maintenance
Name of Agency							Program Name
	А	В	С	D	Е		
	FY 2024	Escalations By	Non-Recurring	Total Funding	FY 2025 Total		
EXPENDITURES	Appropriated	DFA	Items	Change	Request		
SALARIES	1,712,045			0	1,712,045		
GENERAL	633,357				633,357		
ST. SUP. SPECIAL	80,787				80,787		
FEDERAL					,		
OTHER	997,901				997,901		
TRAVEL	8,000				8,000		
GENERAL	2,960				2,960		
ST. SUP.SPECIAL	377				377		
FEDERAL	011				511		
OTHER	4,663				4,663		
CONTRACTUAL	2,587,038				2,587,038		
GENERAL	957,054				957,054		
ST. SUP. SPECIAL	122,075				122,075		
FEDERAL	122,075				122,075		
OTHER	1,507,909				1,507,909		
COMMODITIES	1,307,909				1,307,909		
GENERAL	71,644				71,644		
ST. SUP. SPECIAL FEDERAL	9,138				9,138		
OTHER	110.000				110.000		
	112,880				112,880		
CAPTITAL-OTE							
GENERAL							
ST. SUP. SPECIAL							
FEDERAL							
OTHER	20.000				20.000		
EQUIPMENT	20,000				20,000		
GENERAL	7,399				7,399		
ST. SUP. SPECIAL	944				944		
FEDERAL							
OTHER	11,657				11,657		
VEHICLES							
GENERAL							
ST. SUP. SPECIAL							
FEDERAL							
OTHER							
WIRELESS DEV							
GENERAL							
ST. SUP. SPECIAL							
FEDERAL							
OTHER							
SUBSIDIES	11,197,962				11,197,962		
GENERAL	21,443				21,443		
ST. SUP. SPECIAL	2,735				2,735		
FEDERAL							
OTHER	11,173,784				11,173,784		
TOTAL	15,718,707				15,718,707		
FUNDING			1				
GENERAL FUNDS	1,693,857				1,693,857		
ST. SUP .SPCL FUNDS	216,056				216,056		
FEDERAL FUNDS							
OTHER SP. FUNDS	13,808,794				13,808,794		
TOTAL	15,718,707				15,718,707		
DOGITIONS						•	
POSITIONS		I	1			I	
GENERAL FTE	12.00				12.00		
ST. SUP. SPCL. FTE	2.00				2.00		
FEDERAL FTE							
OTHER SP. FTE	19.00				19.00		
TOTAL	33.00				33.00		
			1				
PRIORITY LEVEL :							

8 - Scholarship & Fellowships

EXPENDITURES SALARIES GENERAL ST. SUP. SPECIAL FEDERAL OTHER TRAVEL GENERAL ST. SUP.SPECIAL FEDERAL FEDERAL	A FY 2024 Appropriated	B Escalations By DFA	C Non-Recurring Items	D Total Funding Change	E FY 2025 Total Request	
SALARIES GENERAL ST. SUP. SPECIAL FEDERAL OTHER TRAVEL GENERAL ST. SUP.SPECIAL FEDERAL						
SALARIES GENERAL ST. SUP. SPECIAL FEDERAL OTHER TRAVEL GENERAL ST. SUP.SPECIAL FEDERAL	Appropriated	DFA		Change	Request	
GENERAL ST. SUP. SPECIAL FEDERAL OTHER TRAVEL GENERAL ST. SUP.SPECIAL FEDERAL						
ST. SUP. SPECIAL FEDERAL OTHER TRAVEL GENERAL ST. SUP.SPECIAL FEDERAL						
FEDERAL OTHER TRAVEL GENERAL ST. SUP.SPECIAL FEDERAL						
OTHER TRAVEL GENERAL ST. SUP.SPECIAL FEDERAL						
TRAVEL GENERAL ST. SUP.SPECIAL FEDERAL						
GENERAL ST. SUP.SPECIAL FEDERAL						
ST. SUP.SPECIAL FEDERAL						
FEDERAL						
OTHER CONTRACTUAL	1 (72 000				1 (72 000	
CONTRACTUAL	1,672,000				1,672,000	
GENERAL	618,543				618,543	
ST. SUP. SPECIAL FEDERAL	78,897				78,897	
OTHER	074.500				074 5 (0	
COMMODITIES	974,560				974,560	
GENERAL						
ST. SUP. SPECIAL FEDERAL						
OTHER						
CAPTITAL-OTE GENERAL						
ST. SUP. SPECIAL						
FEDERAL						
OTHER						
EQUIPMENT						
GENERAL						
ST. SUP. SPECIAL						
FEDERAL						
OTHER						
VEHICLES GENERAL						
ST. SUP. SPECIAL						
FEDERAL						
OTHER						
WIRELESS DEV						
GENERAL						
ST. SUP. SPECIAL						
FEDERAL						
OTHER						
SUBSIDIES						
GENERAL						
ST. SUP. SPECIAL FEDERAL						
OTHER	1 672 000				1 672 000	
TOTAL	1,672,000			l	1,672,000	
FUNDING						
GENERAL FUNDS	618,543				618,543	
ST. SUP .SPCL FUNDS	78,897				78,897	
FEDERAL FUNDS	· · · ·					
OTHER SP. FUNDS	974,560				974,560	
TOTAL	1,672,000				1,672,000	
	1,072,000	1	I		1,072,000	I
POSITIONS						
GENERAL FTE						
ST. SUP. SPCL. FTE						
FEDERAL FTE						
OTHER SP. FTE TOTAL						
IUIAL						
PRIORITY LEVEL :						

9 - Mandatory Transfers

	sippi - Ouii i ui	ĸ					idatory Transfer
Name of Agency						Pro	ogram Name
	А	В	С	D	Е		
	FY 2024	Escalations By	Non-Recurring	Total Funding	FY 2025 Total		
EXPENDITURES	Appropriated	DFA	Items	Change	Request		
SALARIES							
GENERAL							
ST. SUP. SPECIAL							
FEDERAL							
OTHER							
TRAVEL							
GENERAL							
ST. SUP.SPECIAL							
FEDERAL							
OTHER							
CONTRACTUAL							
GENERAL							
ST. SUP. SPECIAL							
FEDERAL							
OTHER							
COMMODITIES							
GENERAL							<u> </u>
ST. SUP. SPECIAL							
FEDERAL							
OTHER							
CAPTITAL-OTE							
GENERAL							
ST. SUP. SPECIAL							
FEDERAL							
OTHER							
EQUIPMENT							
GENERAL							
ST. SUP. SPECIAL							
FEDERAL							
OTHER							
VEHICLES							
GENERAL							
ST. SUP. SPECIAL							
FEDERAL							
OTHER							
WIRELESS DEV							
GENERAL							
ST. SUP. SPECIAL							
FEDERAL							
OTHER							
SUBSIDIES							
GENERAL							
ST. SUP. SPECIAL							
FEDERAL							
OTHER							
TOTAL							
FUNDING							
GENERAL FUNDS			1				1
ST. SUP .SPCL FUNDS							
FEDERAL FUNDS							
OTHER SP. FUNDS							
TOTAL							
POSITIONS							
		Ι	1				<u> </u>
GENERAL FTE						 	
ST. SUP. SPCL. FTE							
FEDERAL FTE							
OTHER SP. FTE							
TOTAL							
PRIORITY LEVEL :						 	

10 - Non-Mandatory Transfers

Univ of Southern Missis	sippi - Ouii I ai	ĸ						idatory Transfe
Name of Agency							Pro	ogram Name
	А	В	С	D	Е			
	FY 2024	Escalations By	Non-Recurring	Total Funding	FY 2025 Total			
EXPENDITURES	Appropriated	DFA	Items	Change	Request			
SALARIES	** *						A	
GENERAL								
ST. SUP. SPECIAL							-	
FEDERAL								
OTHER								
TRAVEL								
GENERAL								
ST. SUP.SPECIAL								
FEDERAL								
OTHER								
CONTRACTUAL								
GENERAL								
ST. SUP. SPECIAL								
FEDERAL								
OTHER								
COMMODITIES								
GENERAL								
ST. SUP. SPECIAL								
FEDERAL								
OTHER							<u> </u>	
CAPTITAL-OTE							<u> </u>	
GENERAL								
ST. SUP. SPECIAL								
FEDERAL								
OTHER								
EQUIPMENT								
GENERAL								
ST. SUP. SPECIAL								
FEDERAL								
OTHER								
VEHICLES								
GENERAL								
ST. SUP. SPECIAL								
FEDERAL								
OTHER								
WIRELESS DEV								
GENERAL								
ST. SUP. SPECIAL								
FEDERAL								
OTHER								
SUBSIDIES								
GENERAL								
ST. SUP. SPECIAL							-	
FEDERAL								
OTHER								
TOTAL								
								<u>,</u>
FUNDING								
GENERAL FUNDS								
ST. SUP .SPCL FUNDS								
FEDERAL FUNDS							1	
OTHER SP. FUNDS								
TOTAL		1			1			
	1	Į			I	1	1	ł
POSITIONS								
GENERAL FTE								
ST. SUP. SPCL. FTE								
							-	
FEDERAL FTE							<u> </u>	
OTHER SP. FTE								
TOTAL							<u> </u>	L
PRIORITY LEVEL :								
							·	

Program Data Collected in Accordance with the Mississippi Performance Budget and Strategic Planning Act of 1994 (To Accompany Form MBR-1-03)

Univ of Southern Mississippi - Gulf Park

Name of Agency

1 - Instruction

Program Name

I. Program Description:

This program is comprised of all expenditures related to the institution's teaching activities, including credit and non-credit courses for academic, occupational, and professional instruction. Department research and public service activities which are not budgeted separately, as well as departmental chairpersons, are also included.

II. Program Objective:

The overall objective of the instruction program is to provide credit and non-credit academic and academic-support courses and activities geared toward ensuring that the best possible quality programs of study are provided consistent with the requirements of appropriate accrediting agencies and/or learned societies.

Program Data Collected in Accordance with the Mississippi Performance Budget and Strategic Planning Act of 1994 (To Accompany Form MBR-1-03)

Univ of Southern Mississippi - Gulf Park

Name of Agency

2 - Research

Program Name

I. Program Description:

This program includes all expenditures for activities specifically organized to produce research outcomes, whether funded internally or from outside sources, whether performed by individuals or research centers and budgeted separately.

II. Program Objective:

To provide basic research in those disciplines in which the University offers a major so that our faculty can stay up-to-date and vibrant in their classrooms. In addition, every attempt is made to advance the frontiers of learning.

Program Data Collected in Accordance with the Mississippi Performance Budget and Strategic Planning Act of 1994 (To Accompany Form MBR-1-03)

Univ of Southern Mississippi - Gulf Park

3 - Public Service

Name of Agency

Program Name

I. Program Description:

This program includes funds expended for activities that are established primarily to provide non-institutional services beneficial to individuals and groups external to the institution. These activities include community service programs, cooperative extension services, conferences, institutes, general advisory services, reference bureaus, radio and tv, consulting, and similar non-instructional services to particular sectors of the community.

II. Program Objective:

The Public Services Program provides non-instructional services beneficial to individuals and groups that are external to the University. Among these activities are publications, consulting, general advisory services, and reference bureaus.

Program Data Collected in Accordance with the Mississippi Performance Budget and Strategic Planning Act of 1994 (To Accompany Form MBR-1-03)

Univ of Southern Mississippi - Gulf Park

4 - Academic Support

Name of Agency

Program Name

I. Program Description:

This program includes funds expended primarily to provide support services for the institution's primary missions of instruction, research, and public service. It includes (1) libraries, museums, and galleries; (2) services that directly assist the academic functions of the institution, such as demonstration schools; (3) media; (4) computing support; (5) academic administration and personnel development providing administration support and management direction.

II. Program Objective:

The basic objective of the Academic Support Program is to provide support for the Institution's primary mission --instruction, research, and public service. It includes (1) retention, preservation, and display of education materials, (2) provision of services that directly assist the academic functions of the institution, and (3) media such as audiovisual services and technology such as computing support.

Program Data Collected in Accordance with the Mississippi Performance Budget and Strategic Planning Act of 1994 (To Accompany Form MBR-1-03)

Univ of Southern Mississippi - Gulf Park

5 - Student Services

Name of Agency

Program Name

I. Program Description:

This program includes funds expended for offices of Admissions and Registrar and those activities whose primary purpose is to contribute to the student's development outside the formal instruction program. It includes expenditures for student activities, cultural events, the student newspaper, intramural athletics, student organizations, supplemental remedial instruction, counseling and career guidance, student aid administration, and student health service.

II. Program Objective:

Student Services covers the offices of Admissions and Registrar and those activities whose primary function is to contribute to the student's emotional and physical well-being and to his/her intellectual, cultural, and social development outside the context of the formal instruction program. It includes counseling and career guidance.

Program Data Collected in Accordance with the Mississippi Performance Budget and Strategic Planning Act of 1994 (To Accompany Form MBR-1-03)

Univ of Southern Mississippi - Gulf Park

6 - Institutional Support

Name of Agency

Program Name

I. Program Description:

This program includes expenditures for (1) central executive-level activities concerned with management and long-range planning of the entire institution, such as governing board, planning and programming, and legal services; (2) fiscal operations, including the investment office; (3) administrative data processing; (4) space management (5) employee personnel and records.

II. Program Objective:

Institutional support includes (1) central executive activities concerned with management and long-range planning of the entire institution; (2) fiscal operations; (3) administrative data processing; (4) space management (5) employee personnel and records ; (6) general administrative expenses; (7) logistical activities that provide procurement, store rooms, safety and security to the institution.

Program Data Collected in Accordance with the Mississippi Performance Budget and Strategic Planning Act of 1994 (To Accompany Form MBR-1-03)

Univ of Southern Mississippi - Gulf Park

7 - Operation & Maintenance

Name of Agency

Program Name

I. Program Description:

This program includes all expenditures of current operating funds for the operation and maintenance of physical plant. It includes all expenditures for operations established to provide services and maintenance related to grounds and facilities, including utilities, fire protection, property insurance, and similar items.

II. Program Objective:

The operation and maintenance activities include providing janitorial and maintenance services, utility services, and fire protection for the entire campus. These services are essential for building, equipment, and other facilities to be in useful condition for the faculty, staff, and students.

Program Data Collected in Accordance with the Mississippi Performance Budget and Strategic Planning Act of 1994 (To Accompany Form MBR-1-03)

Univ of Southern Mississippi - Gulf Park

8 - Scholarship & Fellowships

Name of Agency

Program Name

I. Program Description:

This program includes expenditures for scholarships and fellowships in the form of outright grants to students selected by the institution and financed with current funds, restricted or unrestricted, including trainee stipends, prizes, and rewards.

II. Program Objective:

This program involves providing grants to students (either from selection by the institution or from an entitlement program). It also includes trainer stipends, prizes and awards, except trainer stipends awarded to individuals who are not enrolled in formal coursework.

Program Data Collected in Accordance with the Mississippi Performance Budget and Strategic Planning Act of 1994 (To Accompany Form MBR-1-03)

Univ of Southern Mississippi - Gulf Park

9 - Mandatory Transfers

Name of Agency

Program Name

I. Program Description:

This program includes transfers from the Current Funds group to other fund groups arising out of (1) binding legal agreements related to the financing of the educational plant, such as amounts for debt retirements, interest, and required provisions for renewals and replacements of plant, not financed from other sources, and (2) grant agreements with agencies of the Federal government, donors, and other organizations to match gifts and grants to loan and other funds.

II. Program Objective:

Mandatory Transfers are those which are required by external binding contracts.

Program Data Collected in Accordance with the Mississippi Performance Budget and Strategic Planning Act of 1994 (To Accompany Form MBR-1-03)

Univ of Southern Mississippi - Gulf Park

10 - Non-Mandatory Transfers

Name of Agency

Program Name

I. Program Description:

This program includes those transfers from the Current Funds group to other fund groups made at the discretion of the governing board to serve a variety of objectives, such as additions to loan funds, additions to quasi-endowment funds, general or specific plant additions, voluntary renewals and replacements of plants and repayments on debt principal.

II. Program Objective:

Non-Mandatory Transfers are those which are required to support activities for which legally binding agreements do not exist.

Elements of Quality Program Design

For the Evaluation of Requests to Fund New Programs or New Activity in an Existing Program (To Accompany Form MBR-1-03A)

PROGRAM PERFORMANCE MEASURES

Program Data Collected in Accordance with the Mississippi Performance Budget and Strategic Planning Act of 1994

* 0.00 in the "APPRO" column may indicate the measure is not in the agency appropriations bill.

Univ of Southern Mississippi - Gulf Park (253-01)	1 - Instruction
Name of Agency	PROGRAM NAME

PROGRAM OUTPUTS: (This is the measure of the process necessary to carry on the goals and objectives of this program. This is the volume produced, i.e., how many people served, how many documents generated.)

	FY 2023 APPRO	FY 2023 ACTUAL	FY 2024 ESTIMATED	FY 2025 PROJECTED
1 Average ACT score of entering freshmen.	34.40	23.00	23.00	23.00
2 Number of degrees awarded to adult learners who enter college for the first time at age 23 or older	48.00	48.00	48.00	48.00
3 Percentage of degrees awarded in 4 years to adult learners who enter college for the first time age 23 or older	26.90	26.90	26.90	26.90
4 Percentage of degrees awarded in 6 years to adult learners who enter college for the first time age 23 or older	32.70	32.70	32.70	32.70
5 Percentage of degrees awarded in 8 years to adult learners who enter college for the first time age 23 or older.	32.70	32.70	32.70	32.70
6 Number of graduate degrees awarded.	1,000.00	1,000.00	1,000.00	1,000.00
7 Number of entering students who are enrolled in intermediate (remedial) courses during their first year.	646.00	646.00	646.00	646.00
8 Percentage of entering students who are enrolled in intermediate (remedial) courses during their first year.	40.70	40.70	40.70	40.70
9 Number of entering students who are enrolled in intermediate (remedial) courses during their first year, broken out by math only.	315.00	315.00	315.00	315.00
10 Percentage of entering students who are enrolled in intermediate (remedial) courses during their first year, broken out by math only	19.80	19.80	19.80	19.80
11 Number of entering students who are enrolled in intermediate (remedial) courses during their first year, broken out by English/reading only.	164.00	164.00	164.00	164.00
12 Percentage of entering students who are enrolled in intermediate (remedial) courses during their first year, broken out by English/reading only	10.30	10.30	10.30	10.30
13 Number of entering students who are enrolled in intermediate (remedial) courses during their first year, in both math and English/reading simultaneously	167.00	167.00	167.00	167.00
14 Percentage of entering students who are enrolled in intermediate (remedial) courses during their first year, in both math and English/reading simultaneously	10.50	10.50	10.50	10.50
15 Number of graduate degrees awarded in science, technology, engineering, and math	113.00	113.00	113.00	113.00

PROGRAM EFFICIENCIES: (This is the measure of the cost, unit cost or productivity associated with a given outcome or output. This measure indicates linkage between services and funding, i.e., cost per investigation, cost per student or number of days to complete investigation.)

	FY 2023 APPRO	FY 2023 ACTUAL	FY 2024 ESTIMATED	FY 2025 PROJECTED
1 Percentage of fall intermediate (remedial) math students completing the (remedial math) course within two years.	87.30	87.30	87.30	87.30
2 Percentage of fall intermediate (remedial) English/reading students completing the (remedial English/reading) course within 2 years.	83.70	83.70	83.70	83.70
3 First-year retention rate (from fall to fall) for entering full-time freshmen.	70.00	70.00	70.00	70.00
4 Percentage of full-time students completing 24 credit hours within one academic year	77.90	77.90	77.90	77.90

PROGRAM PERFORMANCE MEASURES

Program Data Collected in Accordance with the Mississippi Performance Budget and Strategic Planning Act of 1994

* 0.00 in the "APPRO" column may indicate the measure is not in the agency appropriations bill.

Univ of Southern Mississippi - Gulf Park (253-01)	-			- Instruction
Name of Agency			PRO	OGRAM NAME
5 Percentage of part-time students completing 12 credit hours within one academic year.	57.30	57.30	57.30	57.30
 6 Number of undergraduate degrees awarded per 100 undergraduate full-time equivalent (FTE) enrollment. 	25.60	25.60	25.60	25.60
7 Student graduation rates (first-time freshmen cohort students graduating within 4 years)	28.30	28.30	28.30	28.30
8 Student graduation rates (first-time freshmen cohort students graduating within 6 years)	49.00	49.00	49.00	49.00
9 Student graduation rates (first-time freshmen cohort students graduating within 8 years)	50.80	50.80	50.80	50.80
10 Percentage of Mississippi median family income required to cover tuition and fees at Mississippi public four-year higher educational institutions (ACS Median Household Income \$39,464)	38.20	38.20	38.20	38.20
11 Dollars spent on remedial coursework	359,775.00	359,775.00	359,775.00	359,775.00
12 Percentage of teaching faculty with terminal degrees (doctorate and first professional degrees).	83.30	83.30	83.30	83.30
13 Percentage of enrolled graduate students who complete graduate degree	77.10	77.10	77.10	77.10
14 Total state expenditures per total FTE student.	16,677.00	16,677.00	16,677.00	16,677.00
15 Number of graduate degrees awarded per 100 graduate FTE enrollment	44.00	44.00	44.00	44.00
16 Number of students completing 30 hours	13,915.00	13,915.00	13,915.00	13,915.00
17 Number of students completing 60 hours	10,132.00	10,132.00	10,132.00	10,132.00

PROGRAM OUTCOMES: (This is the measure of the quality or effectiveness of the services provided by this program. This measure provides an assessment of the actual impact or public benefit of your agency's actions. This is the results produced, i.e., increased customer satisfaction by x% within a 12-month period, reduce the number of traffic fatalities due to drunk drivers within a 12-month period.

	FY 2023 APPRO	FY 2023 ACTUAL	FY 2024 ESTIMATED	FY 2025 PROJECTED
1 Percentage of state's population age 25 years and over with a bachelor's degree or higher	23.20	23.20	23.20	23.20
2 Number of graduates in high-need disciplines (Science, technology, engineering, & math)	476.00	476.00	476.00	476.00
3 Number of graduates in high-need disciplines (Education	253.00	253.00	253.00	253.00
4 Number of graduates in high-need disciplines (Health)	162.00	162.00	162.00	162.00
5 Number of graduates in high-need disciplines (Science, technology, engineering, math, education, and nursing combined).	891.00	891.00	891.00	891.00
6 Number of graduates in teaching from Mississippi public higher educational institutions	262.00	262.00	262.00	262.00
7 Licensure exam pass rates for graduates with four year degrees (undergraduate Praxis)	72.30	72.30	72.30	72.30
8 Licensure exam pass rates for graduates with four year degrees (NCLEX-RN)	99.30	99.30	99.30	99.30
9 Licensure exam pass rates for graduates with four year degrees (other undergraduate licensure)	0.00	0.00	0.00	0.00
10 Licensure exam pass rates for graduates with four year degrees (All undergraduate licensure pass rates)	78.30	78.30	78.30	78.30
11 Licensure exam pass rate for graduate school graduates (graduate Praxis)	91.90	91.90	91.90	91.90
12 Licensure exam pass rate for graduate school graduates (other licensure)	83.30	83.30	83.30	83.30

REVISED: 9/19/2023 10:22:34 AM

PROGRAM PERFORMANCE MEASURES

Program Data Collected in Accordance with the Mississippi Performance Budget and Strategic Planning Act of 1994

* 0.00 in the "APPRO" column may indicate the measure is not in the agency appropriations bill.

Univ of Southern Mississippi - Gulf Park (253-01)			1	- Instruction
Name of Agency	_		PRO	GRAM NAME
13 Licensure exam pass rate for graduate school graduates (All graduate licensure pass rates)	86.80	86.80	86.80	86.80
14 Number of undergraduate degrees awarded	12,221.00	12,221.00	12,221.00	12,221.00
15 Number of degrees (Graduate & Undergraduate) awarded in the STEM Field	3,463.00	3,463.00	3,463.00	3,463.00
16 Number of degrees (Graduate & Undergraduate) awarded in the Health Field	830.00	830.00	830.00	830.00
17 Number of degrees (Graduate & Undergraduate) awarded in the Education Field	1,044.00	1,044.00	1,044.00	1,044.00

REVISED: 9/19/2023 10:22:34 AM

PROGRAM PERFORMANCE MEASURES

Program Data Collected in Accordance with the Mississippi Performance Budget and Strategic Planning Act of 1994

* 0.00 in the "APPRO" column may indicate the measure is not in the agency appropriations bill.

Univ of Southern Mississippi - Gulf Park (253-01)	2 - Research
Name of Agency	PROGRAM NAME

and of Agency

PROGRAM OUTPUTS: (This is the measure of the process necessary to carry on the goals and objectives of this program. This is the volume produced, i.e., how many people served, how many documents generated.)

	FY 2023 APPRO	FY 2023 ACTUAL	FY 2024 ESTIMATED	FY 2025 PROJECTED
1 Dollar value of total external research grants and contracts awarded to Mississippi public universities	91,459,490.00	91,459,490.00	91,459,490.00	91,459,490.00
2 Percentage of external research grants and contracts awarded to Mississippi public universities from federal sources	82.10	82.10	82.10	82.10

PROGRAM OUTCOMES: (This is the measure of the quality or effectiveness of the services provided by this program. This measure provides an assessment of the actual impact or public benefit of your agency's actions. This is the results produced, i.e., increased customer satisfaction by x% within a 12-month period, reduce the number of traffic fatalities due to drunk drivers within a 12-month period.

	FY 2023	FY 2023	FY 2024	FY 2025
	APPRO	ACTUAL	ESTIMATED	PROJECTED
1 Number of patents obtained by Mississippi public universities in emerging technologies	0.00	0.00	0.00	0.00

Form MBR1-03PC

PROGRAM 3% GENERAL FUND REDUCTION AND NARRATIVE EXPLANATION

Univ of Southern Mississippi - Gulf Park (253-01)

		Fi	scal Year 2024 Funding	5	FY 2024 GF PERCEN
		Total Funds	Reduced Amount	Reduced Funding Amount	FY 2024 GF PERCEN REDUCED
Program Nai	me: (1) Instruction				
C	General	5,162,635	(119,480)	5,043,155	(2.319
	State Support Special	658,511	. , ,	658,511	× *
	Federal			· · · · ·	
	Other Special	8,134,107		8,134,107	
	TOTAL	13,955,253	(119,480)	13,835,773	
Narrative Expla	nation:				
	uld cover 3% reduction.				
Program Nai	me: (2) Research				
C	General	21,087		21,087	
	State Support Special	2,690		2,690	
	Federal				
	Other Special	33,223		33,223	
	TOTAL	57,000		57,000	
FTOgram Nai	ine: (3) Fublic Service				
Program Nai	me: (3) Public Service				
	General	136,928		136,928	
	State Support Special	136,928 17,466		136,928 17,466	
	State Support Special Federal	17,466		17,466	
	State Support Special Federal Other Special	17,466 215,739		17,466 215,739	
	State Support Special Federal Other Special TOTAL	17,466		17,466	
Narrative Expla	State Support Special Federal Other Special TOTAL	17,466 215,739		17,466 215,739	
	State Support Special Federal Other Special TOTAL nation:	17,466 215,739		17,466 215,739	
	State Support Special Federal Other Special TOTAL nation: me: (4) Academic Support	17,466 215,739 370,133	(35.844)	17,466 215,739 370,133	(7.63
	State Support Special Federal Other Special TOTAL nation: me: (4) Academic Support General	17,466 215,739 370,133 469,574	(35,844)	17,466 215,739 370,133 433,730	(7.63
	State Support Special Federal Other Special TOTAL nation: me: (4) Academic Support General State Support Special	17,466 215,739 370,133	(35,844)	17,466 215,739 370,133	(7.63
	State Support Special Federal Other Special TOTAL nation: me: (4) Academic Support General State Support Special Federal	17,466 215,739 370,133 469,574 59,895	(35,844)	17,466 215,739 370,133 433,730 59,895	(7.63
	State Support Special Federal Other Special TOTAL nation: me: (4) Academic Support General State Support Special Federal Other Special	17,466 215,739 370,133 469,574 59,895 739,850		17,466 215,739 370,133 433,730 59,895 739,850	(7.63
Program Nar	State Support Special Federal Other Special TOTAL nation: me: (4) Academic Support General State Support Special Federal Other Special TOTAL	17,466 215,739 370,133 469,574 59,895	(35,844)	17,466 215,739 370,133 433,730 59,895	(7.63
Program Nar	State Support Special Federal Other Special TOTAL nation: me: (4) Academic Support General State Support Special Federal Other Special TOTAL	17,466 215,739 370,133 469,574 59,895 739,850		17,466 215,739 370,133 433,730 59,895 739,850	(7.63
Program Nai	State Support Special Federal Other Special TOTAL nation: me: (4) Academic Support General State Support Special Federal Other Special TOTAL nation:	17,466 215,739 370,133 469,574 59,895 739,850		17,466 215,739 370,133 433,730 59,895 739,850	(7.63
Program Nai	State Support Special Federal Other Special TOTAL nation: me: (4) Academic Support General State Support Special Federal Other Special Federal Other Special TOTAL mation:	17,466 215,739 370,133 469,574 59,895 739,850 1,269,319	(35,844)	17,466 215,739 370,133 433,730 59,895 739,850 1,233,475	(7.63
Program Nar	State Support Special Federal Other Special TOTAL nation: me: (4) Academic Support General State Support Special Federal Other Special TOTAL nation:	17,466 215,739 370,133 469,574 59,895 739,850 1,269,319		17,466 215,739 370,133 433,730 59,895 739,850 1,233,475 650,158	
Program Nai	State Support Special Federal Other Special TOTAL nation: me: (4) Academic Support General State Support Special Federal Other Special TOTAL nation: me: (5) Student Services General State Support Special	17,466 215,739 370,133 469,574 59,895 739,850 1,269,319	(35,844)	17,466 215,739 370,133 433,730 59,895 739,850 1,233,475	(7.63
Program Nai	State Support Special Federal Other Special TOTAL nation: me: (4) Academic Support General State Support Special Federal Other Special TOTAL nation:	17,466 215,739 370,133 469,574 59,895 739,850 1,269,319	(35,844)	17,466 215,739 370,133 433,730 59,895 739,850 1,233,475 650,158	

Narrative Explanation:

TOTAL

1,833,768

(44,805)

1,878,573

Form MBR1-03PC

PROGRAM 3% GENERAL FUND REDUCTION AND NARRATIVE EXPLANATION

Univ of Southern Mississippi - Gulf Park (253-01)

F	FY 2024 GF PERCENT		
Total Funds	Reduced Amount	Reduced Funding Amount	REDUCED

Program Name: (6) Institutional Support						
	General	1,159,055	(59,740)	1,099,315	(5.15%)	
	State Support Special	147,840		147,840		
	Federal					
	Other Special	1,826,177		1,826,177		
	TOTAL	3,133,072	(59,740)	3,073,332		

Narrative Explanation:

Program Name	e: (7) Operation & Maintenance				
	General	1,693,857	(38,831)	1,655,026	(2.29%)
	State Support Special	216,056		216,056	
	Federal				
	Other Special	13,808,794		13,808,794	
	TOTAL	15,718,707	(38,831)	15,679,876	
arrative Explanation:					

Program Name: (8) Scl	nolarship & Fellowships			
Genera	al	618,543	618,543	
State S	Support Special	78,897	78,897	
Federa	1			
Other	Special	974,560	974,560	
ΤΟΤΑ	L	1,672,000	1,672,000	

Narrative Explanation:

Program Name: (9) Mandatory Transfers				
[General				
S	State Support Special				
I	Federal				
	Other Special				
r	ГОТАL				
arrative Explanation:					

Program Name: (10) Non-Mandatory Transfers						
	General					
	State Support Special					
	Federal					
	Other Special					

Form MBR1-03PC

PROGRAM 3% GENERAL FUND REDUCTION AND NARRATIVE EXPLANATION

Univ of Southern Mississippi - Gulf Park (253-01)

	Fiscal Year 2024 Funding			FY 2024 GF PERCENT
	Total Funds	Reduced Amount	Reduced Funding Amount	REDUCED
TOTAL				
Narrative Explanation:				

Program Name: (99) Summary of All Programs				
General	9,956,642	(298,700)	9,657,942	(3.00%)
State Support Special	1,270,000		1,270,000	
Federal				
Other Special	26,827,415		26,827,415	
TOTAL	38,054,057	(298,700)	37,755,357	

Form MBR-1-04

BOARD OF TRUSTEES OF STATE INSTITUTIONS OF HIGHER LEARNING MEMBERS

REVISED: 9/19/2023 10:22:35 AM

Univ of Southern Mississippi - Gulf Park (253-01) Name of Agency

A. Explain Rate and manner in which board members are reimbursed:

Board members are reimbursed through the Institution of Higher Learning System Administration budget with a per diem of \$40 plus expenses.

B. Estimated number of meetings FY 2024:

12 (Twelve)

C.	Board Members	City, Town, Residence	Appointed By	Date Appointed	Length of Term
1.	Dr. Alfred E. McNair, Jr.	Ocean Springs, MS	Bryant	05/08/2015	9 Years
2.	Dr. J. Walt Starr	Columbus, MS	Bryant	05/08/2015	9 Years
3.	Mr. Chip Morgan	Leland, MS	Bryant	05/08/2015	9 Years
4.	Mr. Tom Duff	Hattiesburg, MS	Bryant	05/08/2015	9 Years
5.	Dr. Steven Cunningham	Hattiesburg, MS	Bryant	05/08/2018	9 Years
6.	Mr. Bruce Martin	Meridian, MS	Bryant	05/08/2018	9 Years
7.	Mr. Powell "Gee" Ogletree, Jr.	Jackson, MS	Bryant	05/08/2018	9 Years
8.	Mrs. Jeanne Luckey	Ridgeland, MS	Bryant	05/08/2018	9 Years
9.	Dr. Ormella Cummings	Tupelo, MS	Reeves	05/18/2021	9 Years
10.	Mr. Gregg Rader	Columbus, MS	Reeves	05/18/2021	9 Years
11.	Mr. Hal Parker	Bolton, MS	Reeves	05/18/2021	9 Years
12.	Ms. Teresa Hubbard	Oxford, MS	Reeves	05/18/2021	9 Years

Identify Statutory Authority (Code Section or Executive Order Number)* Constitutional Amendment 213A of the Constitution of the State of Mississippi.

*If Executive Order, please attach copy.

SCHEDULE B CONTRACTUAL SERVICES

Univ of Southern Mississippi - Gulf Park (253-01)

MINOR OBJECT OF EXPENDITURE	(1) Actual Expenses FY Ending June 30, 2023	(2) Estimated Expenses FY Ending June 30, 2024	(3) Requested for FY Ending June 30, 2025
A. Tuition, Rewards & Awards (61050xxx-61080xxx)			
605125 Waivers	229,325	233,636	233,636
605130 Scholarships	1,579,319	1,689,745	1,689,745
605140 Awards	271	756	756
605160 Professional Development Fees	49,724	54,035	54,035
Total	1,858,639	1,978,172	1,978,172
B. Transportation & Utilities (61100xxx-61200xxx)			
605220 Telephone Local Service	19,129	23,440	23,440
605230 Telephone Long Distance	1,271	5,582	5,582
605240 Telephone Installation And Mai	1,230	5,541	5,541
605245 Telephone Cellular	1,709	1,809	1,809
605247 Internet	86,789	88,459	88,459
605250 Cable TV	198	205	205
605260 Transportation Of Things	7,644	11,955	11,955
605310 Utilities - Electricity	534,164	538,475	538,475
605320 Utilities - Heat	303,956	308,267	308,267
605330 Utilities - Water	38,337	42,648	42,648
605350 Utilities - Garbage Disposal	6,048	10,359	10,359
Total	1,000,475	1,036,740	1,036,740
C. Public Information (61300xxx-6131xxxx)		·	
605410 Advertising	152,741	157,052	157,052
605420 Publicity And Public Informati	274	1,376	1,376
Total	153,015	158,428	158,428
D. Rents (61400xxx-61490xxx)		ł	
605402 Internal Billing Boat Rentals	2,074	2,574	2,574
605510 Rental Of Building And Floor S	600,678	604,989	604,989
605530 Rental Of Office Equipment	22,487	25,487	25,487
605590 Other Rental	3,437	4,312	4,312
Total	628,676	637,362	637,362
E. Repairs & Service (61500xxx)	•	•	
605610 Repair And Svc Streets Park Lo	163	789	789
605620 Repair And Svc - Buildings And	123,754	129,680	129,680
605640 Repair And Svc Vehicles	15,171	19,482	19,482
605650 Repair And Svcg Office Equipme	157	259	259

MINOR OBJECT OF EXPENDITURE	(1) Actual Expenses FY Ending June 30, 2023	(2) Estimated Expenses FY Ending June 30, 2024	(3) Requested for FY Ending June 30, 2025
605660 Maintenance Contracts - Equipm	133,381	137,692	137,692
605670 Repair And Service Medical Equ	866	927	927
605679 Tech A/V Labor Inc	5,275	6,468	6,468
605690 Repair And Svcg Other Equipmen	79,455	83,766	83,766
Total	358,222	379,063	379,063
F. Fees, Professional & Other Services (6161xxxx-61699xxx)	· · ·		
605740 Medical	2,962	2,962	2,962
605750 Instructional Services	1,090	1,090	1,090
605760 Legal Fees	6,867	6,867	6,867
605770 Laboratory And Testing Fees	10	10	10
605780 Consultant Expense Reimburse	109	109	109
605790 Other Professional Fees And Sv	124,453	124,453	124,453
605793 Technology Prof Fees & Svcs	2,591	2,591	2,591
Total	138,082	138,082	138,082
G. Other Contractual Services (61700xxx-61790xxx, 61900xxx)			
605400 Int Billing Cont Services	(3,198)	1,113	1,113
605695 Physical Plant Contractual Ser	18,677	22,988	22,988
605810 Insurance And Fidelity Bonds	853,507	857,818	857,818
605820 Dues	3,873	3,973	3,973
605830 Laundry, Dry Clean And Towel S	175	185	185
605840 Subscriptions	17,572	17,892	17,892
605843 PS eRefDB Libary use only	80,000	80,000	80,000
605859 Student Recruitment Costs	273	4,584	4,584
605860 Employee Recruitment Costs	11,001	15,312	15,312
605865 Employee Moving	10,076	14,387	14,387
605890 Other Contractual Services	442,617	446,929	446,929
Total	1,434,573	1,465,181	1,465,181
H. Information Technology (61800xxx-61890xxx)			
605545 Computer Usage Charges	660	759	759
605870 Computer Software Aquisitions	23,359	23,824	23,824
605880 Computer Software Maintenance	3,202	4,567	4,567
Total	27,221	29,150	29,150
I. Other (61910xxx-61990xxx)			
605190 Participant Cost-Cont Services	500	600	600
605195 IB Cont Serv Participant Cost	192	292	292

MINOR OBJECT OF EXPENDITURE	(1) Actual Expenses FY Ending June 30, 2023	(2) Estimated Expenses FY Ending June 30, 2024	(3) Requested for FY Ending June 30, 2025	
605200 IB Cont Sycs Comcat	280	300	300	
605210 Postage And Post Office Charge	4,235	4,635	4,635	
605893 Auxiliary Adminisrative Expen	242	269	269	
605994 Bank/Merchant Fees	487	587	587	
605995 Refunds And Adjustments	550	550	550	
605997 Bank Fraud	(50)	100	100	
Total	6,436	7,333	7,333	
Grand Total				
(Enter on Line 1-B of Form MBR-1)	5,605,339	5,829,511	5,829,511	
Funding Summary:				
General Funds	1,502,236	2,156,581	2,156,581	
State Support Special Funds	303,176	275,079	275,079	
Federal Funds				
Other Special Funds	3,799,927	3,397,851	3,397,851	
Total Funds	5,605,339	5,829,511	5,829,511	

MINOR OBJECT OF EXPENDITURE	(1) Actual Expenses FY Ending June 30, 2023	(2) Estimated Expenses FY Ending June 30, 2024	(3) Requested for FY Ending June 30, 2025
A. Maintenance & Constr. Materials & Supplies (62000xxx, 62015)			
606010 Land Improvement Supplies	11,701	9,678	9,678
606020 Building Construction Supplies	2,517	2,017	2,017
606030 Paints And Preservatives	3,047	2,047	2,047
606040 Hardware, Plumbing, & Electrl	18,136	12,569	12,569
606050 Custodial Supplies & Cleaning	34,254	30,254	30,254
606090 Other Maintenance Materials	21,897	19,895	19,895
Total	91,552	76,460	76,460
B. Printing & Office Supplies & Materials (62010xxx, 62085xxx, 62	2100xxx, 62125xxx, 62400xxx)		
606110 Printing, Binding And Padding	14,373	12,373	12,373
606114 Specialty Printing 1	3,823	3,509	3,509
606115 Specialty Printing 2	5,509	5,316	5,316
606120 Duplication And Reproduction	229	200	200
606130 Office Supplies And Materials	24,345	21,468	21,468
606140 Purchased Instructional Materi	6,739	5,318	5,318
606190 Partcipant Cost - Commodities	425	400	400
606195 IB Commod Participant Cost	593	400	400
606411 Office Mch, Furn, Fix <\$5000	21,339	19,458	19,458
Total	77,375	68,442	68,442
C. Equipment Repair Parts, Supplies & Acces. (6205xxxx, 62072xx	x, 62110xxx, 62115xxx, 62120xxx	k, 62130xxx)	
606210 Fuels	28,494	29,438	29,438
606220 Lubricating Oils And Greases	24	25	25
606230 Tires And Tubes	14	28	28
606240 Repair And Replacement Parts	9,728	7,824	7,824
606250 Shop Supplies	1,892	1,892	1,892
606290 Other Equip Repair Parts And S	4,708	4,708	4,708
606410 Small Tools	5,325	5,325	5,325
606413 Farm Equip <\$5000	1,438	1,438	1,438
606415 Data Processing Equip <\$5000	76,024	76,024	76,024
606416 Radio TV Equip <\$5000	2,522	2,522	2,522
606418 Other Equip <\$5000	9,963	9,963	9,963
606430 Clothes And Dry Goods For Pers	31,867	21,119	21,119
Total	171,999	160,306	160,306
D. Professional & Sci. Supplies and Materials (62025xxx, 62030xxx	, 62070xxx, 62095xxx. 62105xxx.	6212xxxx)	
606310 Laboratory And Testing Supplie	1,079	1,079	1,079

MINOR OBJECT OF EXPENDITURE	(1) Actual Expenses FY Ending June 30, 2023	(2) Estimated Expenses FY Ending June 30, 2024	(3) Requested for FY Ending June 30, 2025
606350 Other Chemicals	6,546	6,546	6,546
606390 Other Prof & Scientific Suppli	1,920	1,920	1,920
Total	9,545	9,545	9,545
E. Other Supplies & Materials (62005xxx, 62015xxx, 62020xxx, 62035x 62090xxx, 62115xxx, 62135xxx, 62140xxx, 62405xxx, 62415xxx, 62500x)60xxx, 62065xxx, 62075	5xxx-62080xxx,
606440 Food For Persons	120,520	111,410	111,410
606460 Seed And Plants	1,679	1,679	1,679
606470 Fertilizer And Chemicals	959	959	959
606479 Tech A/V Supplies And Materials	15,284	15,284	15,284
606490 Other Supplies And Materials	214,666	214,666	214,666
606495 Furniture & Equip under \$1000	31,581	31,581	31,581
606496 Computer, Camera&TVunder \$250	2,590	2,590	2,590
606498 P Card Purchase Commodities	288	288	288
606600 Int Billing Commodities	657	657	657
Total	388,224	379,114	379,114
Grand Total			
(Enter on Line 1-C of Form MBR-1)	738,695	693,867	693,867
Funding Summary:			
General Funds	197,971	256,691	256,691
State Support Special Funds	39,954	32,742	32,742
Federal Funds			
Other Special Funds	500,770	404,434	404,434
Total Funds	738,695	693,867	693,867

SCHEDULE D-1 CAPITAL OUTLAY OTHER THAN EQUIPMENT

Univ of Southern Mississippi - Gulf Park (253-01)

MINOR OBJECT OF EXPENDITURE	(1) Actual Expenses FY Ending June 30, 2023	(2) Estimated Expenses FY Ending June 30, 2024	(3) Requested for FY Ending June 30, 2025	
C. Infrastructure & Other (63100xxx)				
608160 Library Books	43,995	55,200	55,200	
Total	43,995	55,200	55.200	

Total	43,995	55,200	55,200
Grand Total			
(Enter on Line 1-D-1 of Form MBR-1)	43,995	55,200	55,200
Funding Summary:			
General Funds	11,791	20,421	20,421
State Support Special Funds	2,380	2,605	2,605
Federal Funds			
Other Special Funds	29,824	32,174	32,174
Total Funds	43,995	55,200	55,200

SCHEDULE D-2 CAPITAL OUTLAY EQUIPMENT

Univ of Southern Mississippi - Gulf Park (253-01)

	Act. FY Ending June 30, 2023		Est. FY Ending June 30, 2024		Req. FY Ending June 30, 2025	
EQUIPMENT BY ITEM	No. of Units	Total Cost	No. of Units	Total Cost	No. of Units	Total Cost

B. Road Machinery, Farm & Other Equipment	(63300xxx)					
Vehicles Over \$5000	47,898	47,898	15,000	15,000	15,000	15,000
Other Equipment Over \$5000	14,830	14,830	5,000	5,000	5,000	5,000
Total		62,728		20,000		20,000
Grand Total						
(Enter on Line 1-D-2 of Form MBR-1)		62,728		20,000		20,000
Funding Summary:						
General Funds		16,811		7,399		7,399
State Support Special Funds		3,393		944		944
Federal Funds						
Other Special Funds		42,524		11,657		11,657
Total Funds		62,728		20,000		20,000

SCHEDULE D-3 PASSENGER/WORK VEHICLES

Univ of Southern Mississippi - Gulf Park (253-01)

MINOR OBJECT OF EXPENDITURE	MINOR OBJECT OF EXPENDITURE June 30, 2023	Vehicle	e Act. FY Ending June 30, 2023		Est. FY Ending June 30, 2024		Req. FY Ending June 30, 2025	
		June 30,		Total Cost		Total Cost		Total Cost

GRAND TOTAL		
(Enter on Line 1-D-3 of Form MBR-1)		
Funding Summary:		
General Funds		
State Support Special Funds		
Federal Funds		
Other Special Funds		
Total Funds		

SCHEDULE D-4 WIRELESS COMMUNICATION DEVICES

Univ of Southern Mississippi - Gulf Park (253-01)

	Device	Act. FY	Ending June 30, 2023	Est. FY	Ending June 30, 2024	Req. FY	Ending June 30, 2025
MINOR OBJECT OF EXPENDITURE	Inventory June 30, 2023	No. of Devices	Actual Cost	No. of Devices	Estimated Cost	No. of Devices	Requested Cost

Grand Total		
(Enter on Line 1-D-4 of Form MBR-1)		
Funding Summary:		
General Funds		
State Support Special Funds		
Federal Funds		
Other Special Funds		
Total Funds		

SCHEDULE E SUBSIDIES, LOANS & GRANTS

Univ of Southern Mississippi - Gulf Park (253-01)

MINOR OBJECT OF EXPENDITURE	(1)	(2)	(3)
	Actual Expenses	Estimated Expenses	Requested for
	FY Ending	FY Ending	FY Ending
	June 30, 2023	June 30, 2024	June 30, 2025

E. Other, Transfers (67000xxx-67199xxx, 67998xxx, 68500xxx-68860xxx, 70045xxx-70080xxx, 80000xxx-80500xxx)					
691300 Non Mand Trans Out Designated	2,024,687	12,347,550	12,347,550		
Total	2,024,687	12,347,550	12,347,550		
Grand Total					
(Enter on Line 1-E of Form MBR-1)	2,024,687	12,347,550	12,347,550		
Funding Summary:					
General Funds	542,618	446,723	446,723		
State Support Special Funds	109,508	56,980	56,980		
Federal Funds					
Other Special Funds	1,372,561	11,843,847	11,843,847		
Total Funds	2,024,687	12,347,550	12,347,550		

NARRATIVE 2025 BUDGET REQUEST

Univ of Southern Mississippi - Gulf Park (253-01)

Name of Agency

The University of Southern Mississippi is a community of engaged citizens, operating as a public, student-centered, doctoralgranting research university serving Mississippi, the nation, and the world. The University is dedicated to scholarship and learning, integrating students at all levels in creating and applying knowledge through excellence in teaching, research, creative activities, outreach, and service. The University nurtures student success by providing distinctive and competitive educational programs embedded in a welcoming environment, preparing a diverse student population to embark on meaningful life endeavors.

As a public research institution, the University of Southern Mississippi creates and disseminates knowledge through a wide array of instruction, research, public service, and economic development programs. Over the next five years, the University will be engaged in the accomplishment of eight primary institutional goals that will enable the University to become a model student-centered public research university.

- 1. Support student success to foster retention, progression, and graduation
- 2. Promote teaching, research, and creative excellence
- 3. Strategically expand undergraduate and graduate enrollment
- 4. Strengthen economic and community partnerships
- 5. Invest in faculty and staff to maximize their potential
- 6. Promote a culture of inclusiveness of people and ideas
- 7. Enhance physical, technological, and financial infrastructure to support our mission, vision, and values
- 8. Improve efficiency and effectiveness of institutional processes and systems

In public higher education in the State of Mississippi and nationwide, the University must compete for students, faculty, and staff, forcing the University to adapt and evolve into an increasingly market-driven organization. In addition, the shift in revenues over the last ten years from being primarily supported by state appropriations to one primarily supported by tuition has intensified recruiting and student success efforts. The significant challenges facing the University over the next five years are navigating this shift in financing, enhancing student recruiting and retention initiatives, and attempting to recruit and retain talented faculty and staff in an intensely competitive industry. State support will be pivotal to the University's ability to continue to provide the benefits of quality education, research, public service, and economic development programs to the people of the State of Mississippi in the years ahead.

OUT-OF-STATE TRAVEL FISCAL YEAR 2025

Univ of Southern Mississippi - Gulf Park (253-01)

Name of Agency

Note: All expenditures recorded on this form must be totaled and said total must agree with the out-of-state travel amount indicated for FY 2023 on Form Mbr-1, line 1.A.2.b.

Employee's Name	Destination	Purpose	Travel Cost	Funding Source
ACADEMY OF HUMAN RESOURCE DEVELOPMENT	MINNEAPOLIS, MN	Other	649	GF/Self
ACADEMY OF HUMAN RESOURCE DEVELOPMENT	MINNEAPOLIS, MN	Other	1,298	GF/Self
ANNULIS, HEATHER M	NEW ORLEANS LA	Conf/Semnr/Wkshp	325	GF/Self
ANNULIS, HEATHER M	NEW ORLEANS LA	Conf/Semnr/Wkshp	91	GF/Self
ANNULIS, HEATHER M	NEW ORLEANS LA	Conf/Semnr/Wkshp	56	GF/Self
ANNULIS, HEATHER M	JACKSON, MS	Business Meeting	185	GF/Self
ANNULIS, HEATHER M	JACKSON, MS	Business Meeting	223	GF/Self
APPLEWHITE,LUCAS	FT WORTH, TX	Business Meeting	610	GF/Self
APPLEWHITE,LUCAS	FT WORTH, TX	Business Meeting	64	GF/Self
APPLEWHITE,LUCAS	FT WORTH, TX	Business Meeting	440	GF/Self
APPLEWHITE,LUCAS	FT WORTH, TX	Business Meeting	209	GF/Self
BARHATE,BHAGYASHREE	BATON ROUGE LA	Business Meeting	165	GF/Self
BARHATE,BHAGYASHREE	MINNEAPOLIS, MN	Conf/Semnr/Wkshp	71	GF/Self
BARHATE,BHAGYASHREE	MINNEAPOLIS, MN	Conf/Semnr/Wkshp	757	GF/Self
BARHATE,BHAGYASHREE	MINNEAPOLIS, MN	Conf/Semnr/Wkshp	444	GF/Self
BARHATE,BHAGYASHREE	DUBLIN, IRELAND	Conf/Semnr/Wkshp	2,366	GF/Self
BRELAND, JACOB W	JONEBORO AR	Observation	1,976	GF/Self
CALCOTE,MARCI	NEW ORLEANS, LA	Conf/Semnr/Wkshp	476	GF/Self
CAMPBELL,SHANNON	COLORADO SPRINGS CO	Business Meeting	256	GF/Self
CANTU, RICHARD JASON	JONESBORO AR	Observation	60	GF/Self
Coll,James P	LITTLE ROCK, AR	Conf/Semnr/Wkshp	995	GF/Self
DRAPER,EMMANUELLA N	HUNTSVILLE, AL	Conf/Semnr/Wkshp	416	GF/Self
DUNCANSON, KALON	NEW ORLEANS, LA	Business Meeting	94	GF/Self
DUNCANSON, KALON	NEW ORLEANS, LA	Business Meeting	10	GF/Self
EASTERDAY, JUSTIN	DENVER, CO	Conf/Semnr/Wkshp	257	GF/Self
EASTERDAY, JUSTIN	DENVER, CO	Conf/Semnr/Wkshp	646	GF/Self
EASTERDAY, JUSTIN	DENVER, CO	Conf/Semnr/Wkshp	58	GF/Self
EYE,JOHN	JONESBORO AR	Observation	60	GF/Self
FOLEY,CHRISTOPHER DANIEL	MINNEAPOLIS, MN	Presentation	416	GF/Self

Univ of Southern Mississippi - Gulf Park (253-01)

Name of Agency

FOLEY,CHRISTOPHER DANIELMINNEAPOLIS, MNPresentation655GF/SelfFOLEY,CHRISTOPHER DANIELMINNEAPOLIS, MNPresentation79GF/SelfFOLEY,CHRISTOPHER DANIELMINNEAPOLIS, MNPresentation165GF/SelfFOLEY,CHRISTOPHER DANIELDUBLIN, IRELANDConf/Semnr/Wkshp39GF/SelfFOLLETT,WESTLEY NSEWANEE, TNConf/Semnr/Wkshp150GF/SelfFOLLETT,WESTLEY NKALAMAZOO, MIConf/Semnr/Wkshp317GF/SelfFOLLETT,WESTLEY NKALAMAZOO, MIConf/Semnr/Wkshp499GF/Self
DANIELFOLEY,CHRISTOPHER DANIELMINNEAPOLIS, MNPresentation165GF/SelfFOLLETT,WESTLEY NDUBLIN, IRELANDConf/Semnr/Wkshp39GF/SelfFOLLETT,WESTLEY NSEWANEE, TNConf/Semnr/Wkshp150GF/SelfFOLLETT,WESTLEY NKALAMAZOO, MIConf/Semnr/Wkshp317GF/Self
DANIELFOLLETT,WESTLEY NDUBLIN, IRELANDConf/Semnr/Wkshp39GF/SelfFOLLETT,WESTLEY NSEWANEE, TNConf/Semnr/Wkshp150GF/SelfFOLLETT,WESTLEY NKALAMAZOO, MIConf/Semnr/Wkshp317GF/Self
FOLLETT,WESTLEY NSEWANEE, TNConf/Semnr/Wkshp150GF/SelfFOLLETT,WESTLEY NKALAMAZOO, MIConf/Semnr/Wkshp317GF/Self
FOLLETT,WESTLEY N KALAMAZOO, MI Conf/Semnr/Wkshp 317 GF/Self
FOLLETT, WESTLEY N KALAMAZOO, MI Conf/Semnr/Wkshp 499 GF/Self
FOLLETT, WESTLEY N KALAMAZOO, MI Conf/Semnr/Wkshp 252 GF/Self
FOLLETT, WESTLEY N KALAMAZOO, MI Conf/Semnr/Wkshp 31 GF/Self
FOLLETT,WESTLEY N KALAMAZOO, MI Conf/Semnr/Wkshp 265 GF/Self
FOLLETT,WESTLEY N SEWANEE, TN Conf/Semnr/Wkshp 66 GF/Self
FOLLETT, WESTLEY N SEWANEE, TN Conf/Semnr/Wkshp 607 GF/Self
FOLLETT,WESTLEY N BIRMINGHAM, AL Conf/Semnr/Wkshp 458 GF/Self
FOLLETT,WESTLEY N BIRMINGHAM, AL Conf/Semnr/Wkshp 150 GF/Self
FOLLETT,WESTLEY N BIRMINGHAM, AL Conf/Semnr/Wkshp 262 GF/Self
FRANKE,DAMON NEW ORLEANS LA Conf/Semnr/Wkshp 200 GF/Self
FUNK,MARY MERIDIAN MS Conf/Semnr/Wkshp 325 GF/Self
FUNK,MARY MERIDIAN MS Conf/Semnr/Wkshp 91 GF/Self
FUNK,MARY MERIDIAN MS Conf/Semnr/Wkshp 56 GF/Self
GILBERT, MELISSA MOBILE, AL Conf/Semnr/Wkshp 456 GF/Self
GILBERT, MELISSA MOBILE, AL Conf/Semnr/Wkshp 39 GF/Self
Hartley,BoST. ROSE, LAConf/Semnr/Wkshp35GF/Self
Hayes, Christopher TylerCHICAGO, ILConf/Semnr/Wkshp300GF/Self
ISGETT,COURTNEY J HUNTSVILLE, AL Conf/Semnr/Wkshp 416 GF/Self
JOHNSON,COLLEEN JONESBORO AR Observation 60 GF/Self
JOHNSON, KELLY J HUNTSVILLE, AL Conf/Semnr/Wkshp 416 GF/Self
Johnson,Kelly J ST. ROSE, LA Conf/Semnr/Wkshp 35 GF/Self
JOHNSON,ROBIN L DENVER, CO Conf/Semnr/Wkshp 974 GF/Self
JOHNSON,ROBIN L DENVER, CO Conf/Semnr/Wkshp 70 GF/Self
JOHNSON,ROBIN L DENVER, CO Conf/Semnr/Wkshp 408 GF/Self
JOHNSON,ROBIN L JONESBORO AR Observation 60 GF/Self

Univ of Southern Mississippi - Gulf Park (253-01)

Name of Agency

Employee's Name	Destination	Purpose	Travel Cost	Funding Source
JOHNSON,ROBIN L	NEW ORLEANS, LA	Conf/Semnr/Wkshp	493	GF/Self
Johnson,Robin Ladner	NEW ORLEANS, LA	Conf/Semnr/Wkshp	2,445	GF/Self
Johnson,Robin Ladner	HUNTSVILLE, AL	Conf/Semnr/Wkshp	225	GF/Self
Johnson,Robin Ladner	HUNTSVILLE, AL	Conf/Semnr/Wkshp	225	GF/Self
LANGSTON, JESSICA	NEW ORLEANS, LA	Conf/Semnr/Wkshp	479	GF/Self
LANGSTON, JESSICA	NEW ORLEANS, LA	Conf/Semnr/Wkshp	94	GF/Self
LANGSTON, JESSICA	NEW ORLEANS, LA	Conf/Semnr/Wkshp	110	GF/Self
LANGSTON, JESSICA	NEW ORLEANS, LA	Business Meeting	94	GF/Self
LANGSTON, JESSICA	NEW ORLEANS, LA	Business Meeting	10	GF/Self
LANGSTON, JESSICA	JONESBORO AR	Observation	60	GF/Self
Langston, Jessica	NEW ORLEANS, LA	Conf/Semnr/Wkshp	2,445	GF/Self
MANER,MARY	LAKE BUENA VISTA, FL	Conf/Semnr/Wkshp	28	GF/Self
MANER,MARY	LAKE BUENA VISTA, FL	Conf/Semnr/Wkshp	857	GF/Self
MANER,MARY	LAKE BUENA VISTA, FL	Conf/Semnr/Wkshp	313	GF/Self
MANER,MARY	LAKE BUENA VISTA, FL	Conf/Semnr/Wkshp	118	GF/Self
MANER,MARY	LAKE BUENA VISTA, FL	Conf/Semnr/Wkshp	1,288	GF/Self
MAUGH- FUNDERBURK,CASEY	MINNEAPOLIS, MN	Conf/Semnr/Wkshp	757	GF/Self
MAUGH- FUNDERBURK,CASEY	MINNEAPOLIS, MN	Conf/Semnr/Wkshp	464	GF/Self
MAUGH- FUNDERBURK,CASEY	MINNEAPOLIS, MN	Conf/Semnr/Wkshp	36	GF/Self
MCASKILL,SHANNAN COURTNEY	MIAMI, FL	Conf/Semnr/Wkshp	752	GF/Self
MCASKILL,SHANNAN COURTNEY	MIAMI, FL	Conf/Semnr/Wkshp	248	GF/Self
MILLER, HEATHER	MINNEAPOLIS, MN	Conf/Semnr/Wkshp	663	GF/Self
MILLER, HEATHER	MINNEAPOLIS, MN	Conf/Semnr/Wkshp	728	GF/Self
MILLER, HEATHER	MINNEAPOLIS, MN	Conf/Semnr/Wkshp	150	GF/Self
MILLER, HEATHER	DENVER, CO	Conf/Semnr/Wkshp	974	GF/Self
MILLER, HEATHER	DENVER, CO	Conf/Semnr/Wkshp	218	GF/Self
MILLER, HEATHER	DENVER, CO	Conf/Semnr/Wkshp	408	GF/Self
MILLER, HEATHER	NEW ORLEANS, LA	Conf/Semnr/Wkshp	476	GF/Self
MILLER, HEATHER	NEW ORLEANS, LA	Conf/Semnr/Wkshp	91	GF/Self
MILLER, HEATHER	NEW ORLEANS, LA	Conf/Semnr/Wkshp	110	GF/Self

Univ of Southern Mississippi - Gulf Park (253-01)

Name of Agency

Employee's Name	Destination	Purpose	Travel Cost	Funding Source
MISTRETTA, VINCENZO	NEW ORLEANS, LA	Recruitment	113	GF/Self
MONICA,SARAH	PORT ARANSAS TX	Research and Teaching	179	GF/Self
MONICA,SARAH	PORT ARANSAS TX	Research and Teaching	211	GF/Self
NEW				
PESCH,KATRIN	DENVER, CO	Conf/Semnr/Wkshp	461	GF/Self
PESCH,KATRIN	DENVER, CO	Conf/Semnr/Wkshp	179	GF/Self
PESCH,KATRIN	DENVER, CO	Conf/Semnr/Wkshp	175	GF/Self
PESCH,KATRIN	DENVER, CO	Conf/Semnr/Wkshp	430	GF/Self
POWELL,JOYCE K	ORLANDO, FL	Conf/Semnr/Wkshp	500	GF/Self
POWELL,JOYCE K	ORLANDO, FL	Conf/Semnr/Wkshp	1,003	GF/Self
POWELL,JOYCE K	ORLANDO, FL	Conf/Semnr/Wkshp	428	GF/Self
POWELL,JOYCE K	ORLANDO, FL	Conf/Semnr/Wkshp	32	GF/Self
RAY,LAUREN	PTE/DENVER, CO	Conf/Semnr/Wkshp	493	GF/Self
RAY,LAUREN	DENVER, CO	Conf/Semnr/Wkshp	934	GF/Self
RAY,LAUREN	DENVER, CO	Conf/Semnr/Wkshp	113	GF/Self
RAZAZ,MAHDI	BETHESDA, MD	Business Meeting	906	GF/Self
RAZAZ,MAHDI	BETHESDA, MD	Business Meeting	66	GF/Self
RAZAZ,MAHDI	BETHESDA, MD	Business Meeting	843	GF/Self
RAZAZ,MAHDI	BETHESDA, MD	Business Meeting	94	GF/Self
SCHMID, BRANDON	JONESBORO AR	Observation	60	GF/Self
SCIARABBA,PETER	METAIRIE, LA	Conf/Semnr/Wkshp	78	GF/Self
SCIARABBA,PETER	METAIRIE, LA	Conf/Semnr/Wkshp	203	GF/Self
SELLERS, JOELY P	NEW ORLEANS, LA	Conf/Semnr/Wkshp	476	GF/Self
SHAW,KAREN	JONESBORO AR	Observation	60	GF/Self
SINGH, SHELLEY ELAINE	LITTLE ROCK, AR	Conf/Semnr/Wkshp	82	GF/Self
SINGH, SHELLEY ELAINE	LITTLE ROCK, AR	Conf/Semnr/Wkshp	530	GF/Self
STANFIELD, JAMIE	JONESBORO AR	Observation	60	GF/Self
STEPHENS, DEANNE	ATLANTA, GA	Conf/Semnr/Wkshp	486	GF/Self
STEPHENS, DEANNE	ATLANTA, GA	Conf/Semnr/Wkshp	537	GF/Self
STEPHENS, DEANNE	ATLANTA, GA	Conf/Semnr/Wkshp	260	GF/Self
STEPHENS, DEANNE	WASHINGTON, DC	Research and Teaching	204	GF/Self
STEPHENS, DEANNE	WASHINGTON, DC	Research and Teaching	370	GF/Self

Univ of Southern Mississippi - Gulf Park (253-01)

Name of Agency

Employee's Name	Destination	Purpose	Travel Cost	Funding Source
STEPHENS, DEANNE	WASHINGTON, DC	Research and Teaching	130	GF/Self
STEPHENS, DEANNE	DECATUR, GA	Research and Teaching	589	GF/Self
STEPHENS, DEANNE	DECATUR, GA	Research and Teaching	49	GF/Self
STEPHENS, DEANNE	DECATUR, GA	Research and Teaching	488	GF/Self
TELLEFSEN,BRITTANY D	HUNTSVILLE, AL	Conf/Semnr/Wkshp	416	GF/Self
TELLEFSEN,BRITTANY D	HUNTSVILLE, AL	Conf/Semnr/Wkshp	24	GF/Self
Temple,Dena Lynn	PCAS/ACAS CONFERENCE, NEW ORLEANS, LA	Conf/Semnr/Wkshp	460	GF/Self
TYNER, DYLAN S	MINNEAPOLIS, MN	Conf/Semnr/Wkshp	666	GF/Self
TYNER, DYLAN S	MINNEAPOLIS, MN	Conf/Semnr/Wkshp	708	GF/Self
TYNER, DYLAN S	NEW ORLEANS, LA	Recruitment	159	GF/Self
TYNER, DYLAN S	MOBILE AL	Recruitment	118	GF/Self
WALLACE, DAVIN	PORT ARANSAS TX	Research and Teaching	780	GF/Self
WALLACE, DAVIN	PORT ARANSAS TX	Research and Teaching	329	GF/Self
Wallace, Davin	CHICAGO, IL	Conf/Semnr/Wkshp	300	GF/Self
WANG,SHUYAN	NEW ORLEANS, LA	Conf/Semnr/Wkshp	1,249	GF/Self
WANG,SHUYAN	NEW ORLEANS, LA	Conf/Semnr/Wkshp	96	GF/Self
WANG,SHUYAN	NEW ORLEANS, LA	Conf/Semnr/Wkshp	371	GF/Self
WANG,SHUYAN	NEW ORLEANS, LA	Conf/Semnr/Wkshp	395	GF/Self
WANG,SHUYAN	LAS VEGAS, NV	Conf/Semnr/Wkshp	487	GF/Self
WANG,SHUYAN	LAS VEGAS, NV	Conf/Semnr/Wkshp	565	GF/Self
WANG,SHUYAN	LAS VEGAS, NV	Conf/Semnr/Wkshp	126	GF/Self
WANG,SHUYAN	LAS VEGAS, NV	Conf/Semnr/Wkshp	445	GF/Self
WILLIAMS, TAYLOR E	HUNTSVILLE, AL	Conf/Semnr/Wkshp	416	GF/Self
WILLIAMS, TAYLOR E	HUNTSVILLE, AL	Conf/Semnr/Wkshp	10	GF/Self
WINTON, BRADLEY	LITTLE ROCK AR	Conf/Semnr/Wkshp	663	GF/Self
WINTON, BRADLEY	LITTLE ROCK AR	Conf/Semnr/Wkshp	358	GF/Self
WINTON, BRADLEY	LITTLE ROCK AR	Conf/Semnr/Wkshp	204	GF/Self
WINTON, BRADLEY	LITTLE ROCK AR	Conf/Semnr/Wkshp	36	GF/Self
WINTON, BRADLEY	HOUSTON, TX	Conf/Semnr/Wkshp	776	GF/Self
WINTON, BRADLEY	HOUSTON, TX	Conf/Semnr/Wkshp	521	GF/Self
WINTON, BRADLEY	HOUSTON, TX	Conf/Semnr/Wkshp	29	GF/Self

Univ of Southern Mississippi - Gulf Park (253-01)

Name of Agency

Note: All expenditures recorded on this form must be totaled and said total must agree with the out-of-state travel amount indicated for FY 2023 on Form Mbr-1, line 1.A.2.b.

Employee's Name	Destination	Purpose	Travel Cost	Funding Source
WINTON, BRADLEY	HOUSTON, TX	Conf/Semnr/Wkshp	275	GF/Self
WOLF,MARCO	CHARLOTTE,NC	Conf/Semnr/Wkshp	674	GF/Self
WOLF,MARCO	CHARLOTTE,NC	Conf/Semnr/Wkshp	719	GF/Self
WOLF,MARCO	CHARLOTTE,NC	Conf/Semnr/Wkshp	49	GF/Self
WOLF,MARCO	CHARLOTTE,NC	Conf/Semnr/Wkshp	400	GF/Self
ZHOU,ZIKAI	NEW ORLEANS, LA	Conf/Semnr/Wkshp	1,249	GF/Self
ZHOU,ZIKAI	NEW ORLEANS, LA	Conf/Semnr/Wkshp	26	GF/Self
ZHOU,ZIKAI	NEW ORLEANS, LA	Conf/Semnr/Wkshp	545	GF/Self
		Total Out of State Cost	\$ 63,434	

22-6

Univ of Southern Mississippi - Gulf Park (253-01)

TYPE OF FEE AND NAME OF VENDOR	Retired w/ PERS	(1) Actual Expenses FY Ending June 30, 2023	(2) Estimated Expenses FY Ending June 30, 2024	(3) Requested Expenses FY Ending June 30, 2025	Fund Source
605740 Medical					
REGIONS BANK/392248 - MMS GOV SOLUTION LLC					
Comp. Rate: 420 per job		2,962	2,962	2,962	GF/Tuition
XXX New/					
Comp. Rate:					
Total 605740 Medical		2,962	2,962	2,962	
605750 Instructional Services					
REGIONS BANK/831411 - DLT SOLUTIONS 703-773					
Comp. Rate:		1,090	1,090	1,090	GF/Tuition
XXX New/					
Comp. Rate:					
Total 605750 Instructional Services		1,090	1,090	1,090	
605760 Legal Fees					
WARE IMMIGRATION/LEGAL FEES-BHAGYASHREE					
Comp. Rate: 1030 per fee		6,867	6,867	6,867	GF/Tuition
XXX New/					
Comp. Rate:					
Total 605760 Legal Fees		6,867	6,867	6,867	
605780 Consultant Expense Reimburse					
KLEISS, BARBARA A/REIMBURSEMENT					
Comp. Rate: 100 per job		109	109	109	GF/Tuition
XXX New/					
Comp. Rate:					
Total 605780 Consultant Expense Reimburse		109	109	109	
605790 Other Professional Fees And Sv					
ACADEMIC IMPRESSIONS/Academic Impressions all inclu					
Comp. Rate: 16000 per invoice		16,000	16,000	16,000	GF/Tuition
CAMP SHELBY BILLETING OFFICE/PO 1104293					
Comp. Rate: 1500 per invoice		9,042	9,042	9,042	GF/Tuition
DEPARTMENT OF ENVIRONMENTAL QUALITY/POLUTION					
Comp. Rate: 250 per fee		250	250	250	GF/Tuition
DICKINSON FOOD SERVICE/PO 1104292					
Comp. Rate: 735 per invoice		33,075	33,075	33,075	GF/Tuition
EDGE CONSULTING LLC/Strategic planning session-lea					
Comp. Rate: 3750 per invoice		3,750	3,750	3,750	GF/Tuition
MISSISSIPPI AQUARIUM/USM Leadership Team Summit					
Comp. Rate: 826 per invoice		826	826	826	GF/Tuition
MISSISSIPPI MILITARY DEPARTMENT/12/16/22 - 1/15/23					
Comp. Rate: 1200 per invoice		7,273	7,273	7,273	GF/Tuition
PRO TRAVEL INC/ProTravel arrangements for Ing					
Comp. Rate: 1200 per invoice		2,449	2,449	2,449	GF/Tuition

Univ of Southern Mississippi - Gulf Park (253-01)

TYPE OF FEE AND NAME OF VENDOR	Retired w/ PERS	(1) Actual Expenses FY Ending June 30, 2023	(2) Estimated Expenses FY Ending June 30, 2024	(3) Requested Expenses FY Ending June 30, 2025	Fund Source
RED DELUXE LLC/Marketing Services for Gulf Pa					
Comp. Rate: 3800 per fee		3,800	3,800	3,800	GF/Tuition
REGIONS BANK/831411 - IN *FACILITY SOLUTION					
Comp. Rate: 620 per job		22,660	22,660	22,660	GF/Tuition
SOUTH COAST GEOSERVICES PLLC/South Coast Geoservices					
Comp. Rate: 7200 per job		14,500	14,500	14,500	GF/Tuition
TACTICAL OFFICER SURVIVAL SCHOOL/Firearms Instructor					
Comp. Rate: 4800 per service		9,660	9,660	9,660	GF/Tuition
USM/internal transfers					
Comp. Rate: 1332 per transfer		(1,332)	(1,332)	(1,332)	GF/Tuition
WARE IMMIGRATION/LEGAL FEES- I-129 - B. BARHATE					
Comp. Rate: 2500 per fee		2,500	2,500	2,500	GF/Tuition
XXX New/					
Comp. Rate:					
Total 605790 Other Professional Fees And Sv		124,453	124,453	124,453	
605793 Technology Prof Fees & Svcs					
CONVERGEONE INC/GC Professional Services					
Comp. Rate: 1250 per job		2,591	2,591	2.591	GF/Tuition
XXX New/		y	y	y	
Comp. Rate:					
Total 605793 Technology Prof Fees & Svcs		2,591	2,591	2,591	
605770 Laboratory And Testing Fees					
Internal transfers/Internal transfers					
Comp. Rate: 10 per job		10	10	10	GF/Tuition
XXX New/		10	10	10	SI, I ultion
Comp. Rate:					
Total 605770 Laboratory And Testing Fees		10	10	10	
GRAND TOTAL		138,082	138,082	138,082	

VEHICLE PURCHASE DETAILS

Univ of Southern Mississippi - Gulf Park (253-01)

Name of Agency

Year Model

Person(s) Assigned To

Vehicle Purpose/Use

Replacement Or New? FY2025 Req. Cost

TOTAL VEHICLE REQUEST

VEHICLE INVENTORY AS OF JUNE 30, 2023

Univ of Southern Mississippi - Gulf Park (253-01)

Vehicle	Vahiele Decominition	Model	Model	Demon(c) Assigned To	Dumogo/Ugo	Tog Number	Mileage on	Average Miles	Replacemen	nt Proposed
Туре	Vehicle Description	Year	Widder	Person(s) Assigned To	Purpose/Use	Tag Number	6-30-2023	per Year	FY2024	FY2025

VEHICLE POOL MEMBER LIST 2025 BUDGET REQUEST

Univ of Southern Mississippi - Gulf Park (253-01)

Name of Agency

See Hattiesburg MBR

PRIORITY OF DECISION UNITS FISCAL YEAR 2025

Univ of Southern Mississippi - Gulf Park (253-01)

Name of Agency

Program Decision Unit

Object

Amount

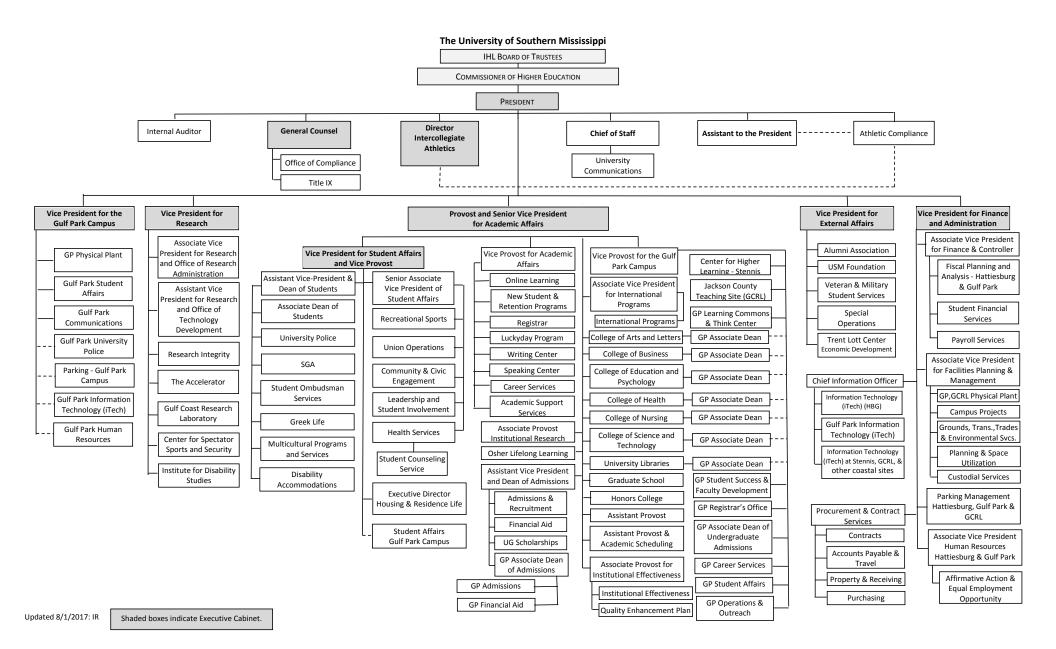
Univ of Southern Mississippi - Gulf Park (253-01)

						Amou	int of Each Pay	yment		Т	otal of Payme	nts To Be Mad	e	
	Original	Original No. of	No. of Months	Last		A	Actual FY 202	3	Est	timated FY 20	24	Re	quested FY 20)25
VENDOR/ ITEM LEASED	Date of Lease	Months of Lease	Remaining on 6-30-23	Payment Date	Interest Rate	Principal	Interest	Total	Principal	Interest	Total	Principal	Interest	Total

Summary of 3% General Fund Program Reduction to FY 2024 Appropriated Funding by Major Object

Univ of Southern Mississippi - Gulf Park (253-01)

Major Object	FY2024 General Fund Reduction	EFFECT ON FY2024 STATE SUPPORT SPECIAL FUNDS	EFFECT ON FY2024 FEDERAL FUNDS	EFFECT ON FY2024 OTHER SPECIAL FUNDS	TOTAL 3% REDUCTIONS
SALARIES, WAGES, FRINGE	(298,700)				(298,700)
TRAVEL					
CONTRACTUAL					
COMMODITIES					
OTHER THAN EQUIPMENT					
EQUIPMENT					
VEHICLES					
WIRELESS COMM. DEVS.					
SUBSIDIES, LOANS, ETC					
TOTALS	(298,700)				(298,700)



BOARD OF TRUSTEES OF STATE INSTITUTIONS OF HIGHER LEARNING STATE OF MISSISSIPPI

Schedule A Salaries and Wages

Agency: Unversity of Southern Mississippi - Gulf Park (253-01)

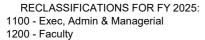
	Actual Expenses			Expenses	Required for		
	FY Er	nding	FY E	nding	FY Ending		
	30-Ju	ın-23	30-Ju	ın-24	30-Jun-25		
CURRENT POSITIONS:	FTE	Dollars	FTE	Dollars	FTE	Dollars	
1100 - Exec, Admin & Managerial 1200 - Faculty	53.00	705,653	54.00	951,296	54.00	951,296	
9 month	89.00	6,392,751	89.00	8,618,117	89.00	8,618,117	
12 month	5.00	272,032	4.00	366,728	4.00	366,728	
Other	2.00	136,016	2.00	183,364	2.00	183,364	
Total Faculty	95.00	6,800,799	95.00	9,168,210	95.00	9,168,210	
1300 - Professional Non-faculty	38.00	1,425,950	41.00	1,922,334	41.00	1,922,334	
1400 - Clerical and Secretarial	19.00	465,451	22.00	627,478	22.00	627,478	
1500 - Technical & Paraprofessional	6.00	177,065	6.00	238,703	6.00	238,703	
1600 - Skilled Crafts	5.00	87,207	5.00	117,564	5.00	117,564	
1700 - Services/Maintenance	23.00	791,856	24.00	1,067,507	24.00	1,067,507	
1800 - Students	7.00	178,446	8.00	240,564	8.00	240,564	
TOTAL	246.00	10,632,427	255.00	14,333,657	255.00	14,333,657	

NEW POSITIONS REQUIRED FOR FY 2025:

1100 - Exec, Admin & Managerial
1200 - Faculty
9 month
12 month
Other
1300 - Professional Non-faculty
1400 - Clerical and Secretarial
1500 - Technical & Paraprofessional
1600 - Skilled Crafts
1700 - Services/Maintenance


- 1700 Services/Maintenance 1800 - Students
- TOTAL

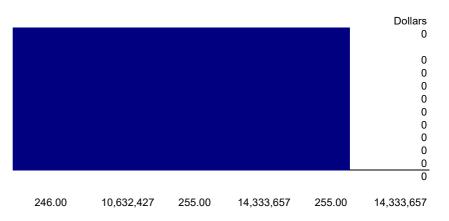
PROMOTIONS, REALIGNMENTS,



9 month 12 month Other 1300 - Professional Non-faculty 1400 - Clerical and Secretarial 1500 - Technical & Paraprofessional 1600 - Skilled Crafts 1700 - Services/Maintenance 1800 - Students TOTAL

GRAND TOTAL Salaries and Wages





BOARD OF TRUSTEES OF STATE INSTITUTIONS OF HIGHER LEARNING STATE OF MISSISSIPPI

Schedule A-1 Fringe Benefits

Agency: Unversity of Southern Mississippi - Gulf Park (253-01)

	Actual Expenses FY Ending 30-Jun-23	Estimated Expenses FY Ending 30-Jun-24	Continuation Required for FY Ending 30-Jun-25
CURRENT POSITIONS:			
 3910 - Employees' Retirement Matching 3920 - FICA Matching 3930 - Workers' Compensation 3940 - Health Insurance Contribution 3945 - GA Health Insurance Contribution 3950 - Group Life Insurance 3960 - Civil Service (Agriculture Units) 3970 - Unemployment Tax 3980 - Remission of Fees 3998-Fringe Transfers TOTAL Fringe Benefits for Continuing Employees 	1,793,348 775,186 113,102 693,882 1,398 10,424 0 19,574 414,856 (32,500) 3,789,270	2,360,234 1,020,226 148,854 913,221 1,840 13,719 0 25,761 545,994 (42,773) 4,987,076	2,360,234 1,020,226 148,854 913,221 1,840 13,719 0 25,761 545,994 (42,773) 4,987,076
ESTIMATED FRINGE BENEFITS REQUIRED FOR NEW POSITIONS FOR FY 2025:			
 3910 - Employees' Retirement Matching 3920 - FICA Matching 3930 - Workers' Compensation 3940 - Health Insurance Contribution 3950 - Group Life Insurance 3960 - Civil Service (Agriculture Units) 3970 - Unemployment Tax 3980 - Remission of Fees TOTAL Fringe Benefits for New Positions 			0 0 0 0 0 0 0 0 0 0 0
FRINGE BENEFITS FOR PROMOTIONS, REALIGNMENTS, RECLASSIFICATIONS FOR FY 2025:			
 3910 - Employees' Retirement Matching 3920 - FICA Matching 3930 - Workers' Compensation 3940 - Health Insurance Contribution 3950 - Group Life Insurance 3960 - Civil Service (Agriculture Units) 3970 - Unemployment Tax 3980 - Remission of Fees TOTAL Fringe Benefits for Promotions, etc. 			0 0 0 0 0 0 0 0 0 0
GRAND TOTAL Fringe Benefits	3,789,270	4,987,076	4,987,076
SUBTOTAL SALARIES, WAGES & FRINGE BENEFITS LESS VACANCY RATE TOTAL SALARIES, WAGES & FRINGE BENEFITS	14,421,697 <u>NA</u> 14,421,697	19,320,733 (386,415) 18,934,318	19,320,733 (386,415) 18,934,318

Agency Revenue Source Report - FY20 Data

As Required by HB 831, 2015 Legislative Session And SB 2387, 2016 Legislative Session

Agency Name	University of Southern Mississippi, Gulf Park		
Budget Year	2023		
State Support Sources	Amount Received		
General Funds	6,168,980		
State Support Special Funds	Amount Received		
Education Enhancement Funds Health Care Expendable Funds Tobacco Control Funds Capital Expense Funds Budget Contingency Funds Working Cash Stabilization Reserve Funds	1,245,000 0 0		
Special Funds	Amount Received		
Special Funds from SB2948 Sample Special Fund #2 Add Rows for Additional Special Funds List all Federal Funds as its most specific level, such Federal Funds	- as an office or division, not the federal department. Amount Received	Action or results promised in order to receive funds	
Sample Federal Fund #1	Fund Summaries should be available October 1, 2023		
Sample Federal Fund #2 Description of any Maintenance of Effort agreement federal agency or subdivision thereof	ts entered into with any		
Add Rows for Additional Special Funds			
Revenue from Tax, Fine or Fee Assessed Sample Tax, Fine, Fee #1 Amount Assessed Copy Entire Section to Add New Item Amount Collected Authority to Collect Method of Determining Assessment Method of Collection Anthol Collection Anth 2, Durance for Supplicity Expendence Amount Collection		N/A Fund Summaries should be available October 1, 2023 Board Policy # 702.03 , Approval of Tuition, Fees, and other student charges N/A Board Policy # 702.03 , Approval of Tuition, Fees, and other student charges	
	Amt. & Purpose for which Expended Amount	Purpose	
	Fund Summaries should be available October 1, 2023		
	Amount Transferred to General Fund Authority for Transfer to General Fund Amount Transferred to Another Entity Authority for Transfer to Other Entity Name of Other Entity Fiscal Year-Ending Balance		